3SU1100-2BL60-3NA0-Z X90

Data sheet



Selector switch, illuminable, 22 mm, round, plastic, white, selector switch, short, 3 switch positions I-O-II, latching, 10:30h/12h/13:30h, with holder, 1 NO, 1 NO, spring-type terminal, Z=20-unit packaging

product designation design of the product product type designation product line Plastic, black, 22 mm manufacturer's article number of supplied contact module at position 1 of supplied contact module at position 2 of the supplied holder of the supplied actuator Enclosure number of command points Selector switches Complete unit 3SU1 3SU1		
product type designation product line Plastic, black, 22 mm manufacturer's article number of supplied contact module at position 1 of supplied contact module at position 2 of the supplied holder of the supplied actuator Enclosure number of command points 3SU1 3SU1400-1AA10-3BA0 3SU1400-1AA10-3BA0 3SU1550-0AA10-0AA0 3SU1002-2BL60-0AA0 Enclosure 1 Actuator		
product line Plastic, black, 22 mm manufacturer's article number • of supplied contact module at position 1 • of supplied contact module at position 2 • of the supplied holder • of the supplied actuator Enclosure number of command points Plastic, black, 22 mm 3SU1400-1AA10-3BA0 3SU1400-1AA10-3BA0 3SU1550-0AA10-0AA0 3SU1002-2BL60-0AA0 Enclosure 1 Actuator		
manufacturer's article number of supplied contact module at position 1 of supplied contact module at position 2 of the supplied holder of the supplied actuator asultator 3sultator-1AA10-3BA0		
 of supplied contact module at position 1 of supplied contact module at position 2 of the supplied holder of the supplied actuator asu1400-1AA10-3BA0 3su1400-1AA10-3BA0 asu1550-0AA10-0AA0 of the supplied actuator asu1002-2BL60-0AA0 Enclosure number of command points 1 Actuator		
 of supplied contact module at position 2 of the supplied holder of the supplied actuator sul1550-0AA10-0AA0 of the supplied actuator sul1002-2BL60-0AA0 Enclosure number of command points Actuator 		
● of the supplied holder ■ of the supplied actuator ■ of the supplied actuator Sul1002-2BL60-0AA0 Enclosure number of command points 1 Actuator		
of the supplied actuator SSU1002-2BL60-0AA0 Enclosure number of command points 1 Actuator		
Enclosure number of command points 1 Actuator		
number of command points 1 Actuator		
Actuator		
design of the actuating element Selector short		
accign of the actualing coment		
principle of operation of the actuating element latching, 2x45° (10:30 h/12 h/13:30 h)		
product extension optional light source Yes		
color of the actuating element white		
material of the actuating element plastic		
shape of the actuating element round		
outer diameter of the actuating element 32.3 mm		
number of contact modules 2		
number of switching positions 3		
actuating angle		
• clockwise 45°		
• anticlockwise 45°		
Front ring		
product component front ring Yes		
design of the front ring standard		
material of the front ring plastic		
color of the front ring black		
Holder		
material of the holder Plastic		
Display		
number of LED modules 0		
General technical data		
product function positive opening No		
product component light source No		
insulation voltage rated value 500 V		
degree of pollution 3		

han of voltons of the same time will	ACIDO
type of voltage of the operating voltage	AC/DC
surge voltage resistance rated value	6 kV
protection class IP	IP66, IP67, IP69(IP69K)
of the terminal degree of protection NEMA rating	IP20 1 2 3 3B 4 4X 12 13
degree of protection NEMA rating shock resistance	1, 2, 3, 3R, 4, 4X, 12, 13
according to IEC 60068-2-27	cinusoidal half ways 15g / 11 mg
 according to IEC 60068-2-27 for railway applications according to EN 61373 	sinusoidal half-wave 15g / 11 ms Category 1, Class B
vibration resistance	Category 1, Class D
according to IEC 60068-2-6	10 500 Hz: 5g
<u> </u>	
for railway applications according to EN 61373 operating frequency maximum	Category 1, Class B 1 800 1/h
mechanical service life (switching cycles) typical	1 000 000
electrical endurance (switching cycles) typical	10 000 000
thermal current	10 A
reference code according to IEC 81346-2	S
continuous current of the C characteristic MCB	10 A; for a short-circuit current smaller than 400 A
continuous current of the o characteristic Mob	10 A
continuous current of the DIAZED fuse link gG	10 A
Substance Prohibitance (Date)	10/01/2014
operating voltage	
• at AC	
— at 50 Hz rated value	5 500 V
— at 60 Hz rated value	5 500 V
at DC rated value	5 500 V
Power Electronics	
contact reliability	One maloperation per 100 million (17 V, 5 mA), one maloperation per 10
	million (5 V, 1 mA)
Auxiliary circuit	
design of the contact of auxiliary contacts	Silver alloy
number of NC contacts for auxiliary contacts	0
number of NO contacts for auxiliary contacts	2
Connections/ Terminals	
type of electrical connection	spring-loaded terminals
of modules and accessories	Spring-type terminal
type of connectable conductor cross-sections	
 solid without core end processing 	2x (0.25 1.5 mm²)
 finely stranded with core end processing 	2x (0.25 0.75 mm²)
 finely stranded without core end processing 	2x (0.25 1.5 mm²)
at AWG cables	2x (24 16)
tightening torque of the screws in the bracket	1 1.2 N·m
Safety related data	
B10 value with high demand rate according to SN 31920	300 000
proportion of dangerous failures	
 with low demand rate according to SN 31920 	20 %
with high demand rate according to SN 31920	20 %
failure rate [FIT] with low demand rate according to SN 31920	100 FIT
Ambient conditions	
ambient temperature	
during operation	-25 +70 °C
during operation during storage	-40 +80 °C
environmental category during operation according to IEC 60721	3M6, 3S2, 3B2, 3C3, 3K6 (with relative air humidity of 10 95%, no condensation in operation permitted for all devices behind front panel)
Installation/ mounting/ dimensions	
fastening method	
of modules and accessories	Front plate mounting
height	40 mm
width	32.3 mm
shape of the installation opening	round
· · · · · · · · · · · · · · · · · · ·	

mounting diameter	22.3 mm
positive tolerance of installation diameter	0.4 mm
mounting height	28.8 mm
installation width	32.3 mm
installation depth	49.7 mm

Certificates/ approvals

Further information

Information- and Downloadcenter (Catalogs, Brochures,...)

https://www.siemens.com/ic10

Industry Mall (Online ordering system)

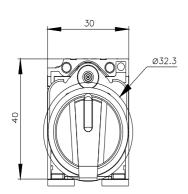
https://mall.industry.siemens.com/mall/en/en/Catalog/product?mlfb=3SU1100-2BL60-3NA0-Z X90

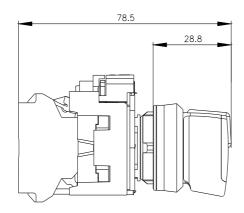
Cax online generator

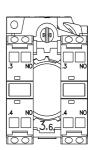
http://support.automation.siemens.com/WW/CAXorder/default.aspx?lang=en&mlfb=3SU1100-2BL60-3NA0-Z X90

Service&Support (Manuals, Certificates, Characteristics, FAQs,...)

https://support.industry.siemens.com/cs/ww/en/ps/3SU1100-2BL60-3NA0-Z X90







last modified:

1/26/2022