
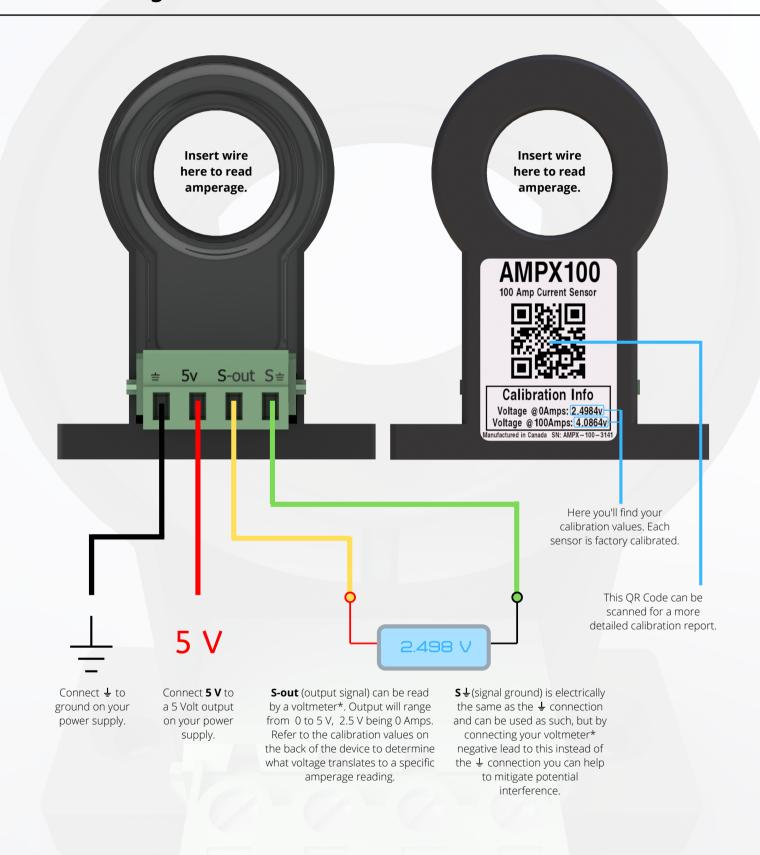
Datasheet & Quickstart Guide

AMPX100 100 Amp Non-Invasive Current Sensor

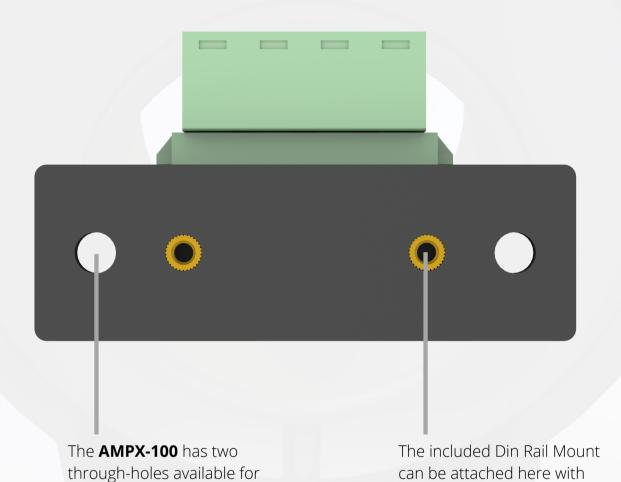


Getting Started



^{*}A voltmeter is just one option to read the output signal. There are many products that can read the output voltage and automatically do the calculations to show the output as amperage. The **AMPX-100** was specifically designed with the **FlexsQ5** by **FlexsCADA** in mind. For more information on connecting the AMPX-100 to your FlexsQ5, please refer to your FlexsQ5 manual.


Mounting Options



provided M3 screws.

Example of sensors mounted on a 35mm Din Rail:

screw mounting.



Specifications

AMPX-100	
Dimensions	44.5 x 9 x 42.5 mm
Weight	46 g
Supply Voltage	5.0 V
Supply Current	15 mA
Quiescent Output Voltage	2.485 to 2.515 V (2.5 V Typical)
Operating Temperature	-40 to 70° C (-40 to 158° F)
Operating Humidity	5 to 95% Noncondensing
Mounting Options	Screw Down or Din Rail Mountable
Enclosure Materials	Flame Retardant ABS & Epoxy Potted
Sensing Range*	±0 to 100A
Accuracy	±0.1A
Output Voltage Range	0 - 5 V

^{*}Sensors are factory calibrated between 0-100A, however the sensor is capable of measuring up to 150A without damaging the sensor. Accuracy beyond 100A is not guaranteed.

Specifications are subject to change. Our products are sold with a limited warranty which can be viewed at: flexscada.com/cs/warranty

©2019 Omnipotent Information Technologies. All AMPX-100 sensors are manufactured with care in British Columbia, Canada.