

Rev. V3

Features

Low Conversion Loss: 6.5 dBHigh Linearity: 20 dBm IIP3

· Wide IF Bandwidth: DC to 20 GHz

High Isolation

Lead-Free 3 mm 12-lead AQFN Package

RoHS* Compliant

Description

MAMX-011054 is a double-balanced passive diode mixer housed in a 3 mm, 12-lead AQFN package. The mixer offers low conversion loss, high linearity and a wide IF bandwidth. The double-balanced circuit configuration provides excellent port isolation while internal 50 Ω matching simplifies its application.

This mixer is well suited for applications such as test and measurement, microwave radio and radar.

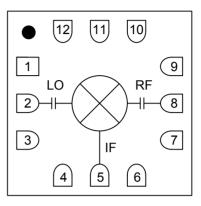
MAMX-011054 is also available in die form. Refer to datasheet MAMX-011037-DIE.

Ordering Information^{1,2}

Part Number	Package		
MAMX-011054	Bulk		
MAMX-011054-TR0100	100 Piece Reel		
MAMX-011054-TR0500	500 Piece Reel		
MAMX-011054-SB1	Sample Board		

- 1. Reference Application Note M513 for reel size information.
- 2. All sample boards include 5 loose parts.

Functional Schematic



Pin Configuration³

Pin#	Function			
1, 3, 4, 6, 7, 9	Ground			
2	LO			
5	IF			
8	RF			
10 - 12	No Connection ³			
13	Paddle ⁴			

- MACOM recommends connecting unused package pins to ground.
- The exposed pad centered on the package bottom must be connected to RF, DC and thermal ground.

^{*} Restrictions on Hazardous Substances, compliant to current RoHS EU directive.



Rev. V3

Electrical Specifications⁵: $F_{IF} = 1$ GHz, $P_{LO} = +15$ dBm, $T_A = 25$ °C, $Z_0 = 50$ Ω

Parameter	Test Conditions	Units	Min.	Тур.	Max.
LO and RF Frequency	_	GHz	18	_	46
IF Frequency	_	GHz	0	_	20
LO Power	_	dBm	_	15	_
Conversion Loss	18 - 24 GHz 24 - 40 GHz 40 - 46 GHz	dB	_	6.5 6.5 7.5	11 11 11
Input P1dB	18 - 24 GHz 24 - 40 GHz 40 - 46 GHz	dBm		10 12 10	_
Input IP3	P _{RF} = -10 dBm/tone, Δf = 1 MHz 18 - 24 GHz 24 - 40 GHz 40 - 46 GHz	dBm	_	20 21 19	_
Input IP2	P_{RF} = -10 dBm/tone, Δf = 1 MHz	dBm	_	50	_
LO-to-RF Isolation	_	dB	_	35	_
LO-to-IF Isolation	18 - 24 GHz 24 - 40 GHz 40 - 46 GHz	dB	25 27 27	38 45 45	_
RF-to-IF Isolation	18 - 24 GHz 24 - 40 GHz 40 - 46 GHz	dB	— 11 25	9 30 35	_
RF Return Loss	RF = 40 GHz	dB	_	8	_
IF Return Loss	RF = 1 GHz	dB	_	16	_

^{5.} All specifications refer to down-conversion operation, unless otherwise noted.

Absolute Maximum Ratings^{6,7}

Parameter	Absolute Maximum		
LO Power	23 dBm		
RF or IF Power	20 dBm		
Junction Temperature ⁸	+150°C		
Operating Temperature	-55°C to +85°C		
Storage Temperature	-65°C to +150°C		

^{6.} Exceeding any one or combination of these limits may cause permanent damage to this device.

Handling Procedures

Please observe the following precautions to avoid damage:

Static Sensitivity

These electronic devices are sensitive to electrostatic discharge (ESD) and can be damaged by static electricity. Proper ESD control techniques should be used when handling these devices with the following rating:

HBM Class 1B CDM Class C5

Assembly Information

- Do not subject the device to excessive force, especially at elevated temperatures > 60°C.
- No-clean flux is required for assembly. Post SMT washing is not recommended.

MACOM does not recommend sustained operation near these survivability limits.

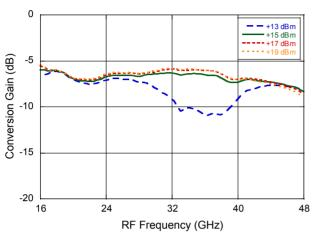
^{8.} Operating at nominal conditions with $T_J \le +150$ °C will ensure MTTF > 1 x 10^6 hours.



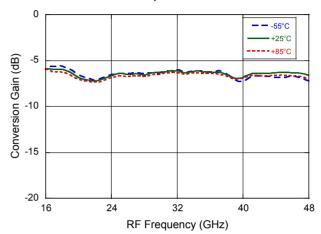
Rev. V3

Typical Performance Curves

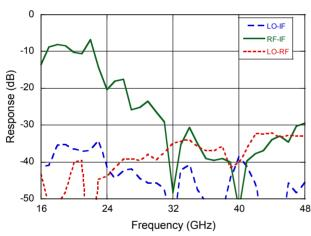
Conversion Gain vs. LO Drive



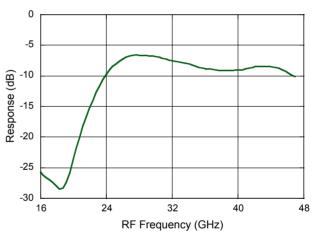
Conversion Gain vs. Temperature



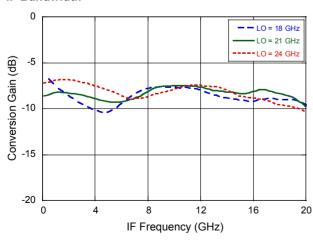
Isolation



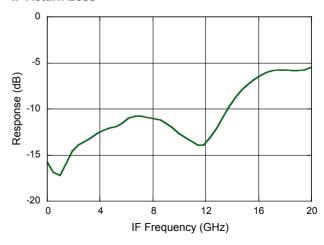
RF Return Loss



IF Bandwidth



IF Return Loss



MAMX-011054

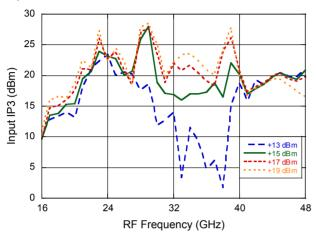


Double-Balanced Mixer 18 to 46 GHz

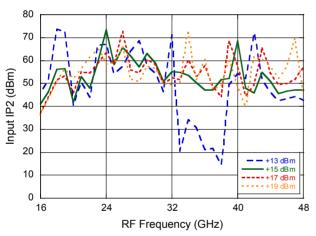
Rev. V3

Typical Performance Curves

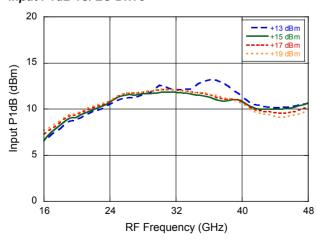
Input IP3 vs. LO Drive



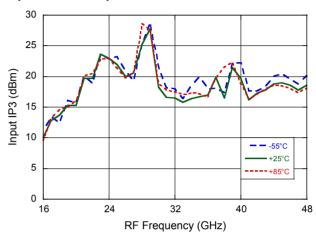
Input IP2 vs. LO Drive



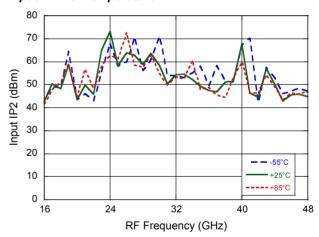
Input P1dB vs. LO Drive



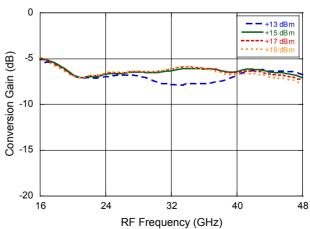
Input IP3 vs. Temperature



Input IP2 vs. Temperature



Up Conversion Gain vs. LO Drive



MACOM Technology Solutions Inc. (MACOM) and its affiliates reserve the right to make changes to the product(s) or information contained herein without notice.

Visit www.macom.com for additional data sheets and product information.



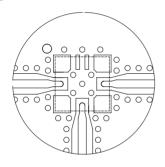
Rev. V3

MxN Spurious Rejection at IF Port (dBc IF)

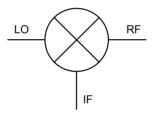
RF = 24 GHz at -10 dBm LO = 25 GHz at +15 dBm

	NxLO				
MxRF	0	1	2	3	4
0	x	7	34	х	х
1	4	0	23	х	х
2	56	59	61	67	х
3	х	56	70	78	67
4	х	х	57	69	74

PCB Layout



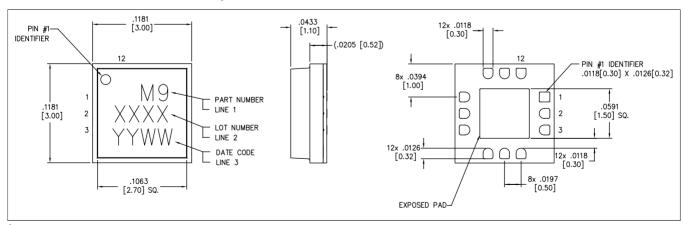
Application Schematic



DXF available on request based on 10 mil RO4350 substrate.

No external parts required for operation of MAMX-011054.

Lead-Free 3 mm 12-Lead AQFN[†]



[†] Reference Application Note S2083 for lead-free solder reflow recommendations. Meets JEDEC moisture sensitivity level 3 requirements. Plating is NiPdAu.

All dimensions are inches [mm].

5

MACOM Technology Solutions Inc. (MACOM) and its affiliates reserve the right to make changes to the product(s) or information contained herein without notice.

Visit www.macom.com for additional data sheets and product information.

MAMX-011054



Double-Balanced Mixer 18 to 46 GHz

Rev. V3

MACOM Technology Solutions Inc. All rights reserved.

Information in this document is provided in connection with MACOM Technology Solutions Inc ("MACOM") products. These materials are provided by MACOM as a service to its customers and may be used for informational purposes only. Except as provided in MACOM's Terms and Conditions of Sale for such products or in any separate agreement related to this document, MACOM assumes no liability whatsoever. MACOM assumes no responsibility for errors or omissions in these materials. MACOM may make changes to specifications and product descriptions at any time, without notice. MACOM makes no commitment to update the information and shall have no responsibility whatsoever for conflicts or incompatibilities arising from future changes to its specifications and product descriptions. No license, express or implied, by estoppels or otherwise, to any intellectual property rights is granted by this document.

THESE MATERIALS ARE PROVIDED "AS IS" WITHOUT WARRANTY OF ANY KIND, EITHER EXPRESS OR IMPLIED, RELATING TO SALE AND/OR USE OF MACOM PRODUCTS INCLUDING LIABILITY OR WARRANTIES RELATING TO FITNESS FOR A PARTICULAR PURPOSE, CONSEQUENTIAL OR INCIDENTAL DAMAGES, MERCHANTABILITY, OR INFRINGEMENT OF ANY PATENT, COPYRIGHT OR OTHER INTELLECTUAL PROPERTY RIGHT. MACOM FURTHER DOES NOT WARRANT THE ACCURACY OR COMPLETENESS OF THE INFORMATION, TEXT, GRAPHICS OR OTHER ITEMS CONTAINED WITHIN THESE MATERIALS. MACOM SHALL NOT BE LIABLE FOR ANY SPECIAL, INDIRECT, INCIDENTAL, OR CONSEQUENTIAL DAMAGES, INCLUDING WITHOUT LIMITATION, LOST REVENUES OR LOST PROFITS, WHICH MAY RESULT FROM THE USE OF THESE MATERIALS.

MACOM products are not intended for use in medical, lifesaving or life sustaining applications. MACOM customers using or selling MACOM products for use in such applications do so at their own risk and agree to fully indemnify MACOM for any damages resulting from such improper use or sale.