

Schottky Barrier Rectifier

FEATURES

- Low forward voltage drop
- Low power loss, high efficiency
- Guardring for overvoltage protection
- High surge current capability
- Compliant to RoHS Directive 2011/65/EU and in accordance to WEEE 2002/96/EC
- Halogen-free according to IEC 61249-2-21 definition

MECHANICAL DATA

Case: TS-1


Molding compound, UL flammability classification rating 94V-0 Base P/N with suffix "G" on packing code - halogen-free

Base P/N with prefix "H" on packing code - AEC-Q101 qualified **Terminal:** Matte tin plated leads, solderable per JESD22-B102

Meet JESD 201 class 1A whisker test,

with prefix "H" on packing code meet JESD 201 class 2 whisker test

Weight: 0.2g (approximately)



MAXIMUM RATINGS AND ELECTRICAL CHARACTERISTICS (T _A =25°C unless otherwise noted)										
PARAMETER	SYMBOL	SRT 12	SRT 13	SRT 14	SRT 15	SRT 16	SRT 19	SRT 110	SRT 115	UNIT
Maximum repetitive peak reverse voltage	V_{RRM}	20	30	40	50	60	90	100	150	V
Maximum RMS voltage	V_{RMS}	14	21	28	35	42	63	70	105	V
Maximum DC blocking voltage	V_{DC}	20	30	40	50	60	90	100	150	V
Maximum average forward rectified current	I _{F(AV)}	1			Α					
Peak forward surge current, 8.3 ms single half sine-wave superimposed on rated load	I _{FSM}	25 A				Α				
Maximum instantaneous forward voltage (Note 1) @ 1 A	V _F		0.55 0.70		0.	80	0.90	V		
Maximum reverse current @ rated VR T₁=25 ℃	0.5 0.1									
T _J =100°C	I _R		10		į	5		-		mA
T _J =125 ℃		-			-		2			
Typical junction capacitance (Note 2)	Cj	110		8	80 28		28		pF	
Typical thermal resistance	$R_{ heta JA}$	50			°C/W					
Operating junction temperature range	T _J	- 55 to +125 - 55 to +150			οС					
Storage temperature range	T _{STG}	- 55 to +150					οС			

Note 1: Pulse test with PW=300 μ s, 1% duty cycle Note 2: Measured at 1.0 MHz and Applied V_R =4.0 Volts

Document Number: DS_D1308042 Version: H13



ORDERING INFORMATION							
PART NO.	AEC-Q101	PACKING CODE	GREEN COMPOUND	PACKAGE	PACKING		
	QUALIFIED		CODE				
SRT1xx (Note 1)	Prefix "H"	A0		TS-1	3,000 / Ammo box (52mm taping)		
		A1	Suffix "G"	TS-1	3,000 / Ammo box (26mm taping)		
		R0	Sullix G	TS-1	5,000 / 13" Paper reel		
		В0		TS-1	1,000 / Bulk packing		

Note 1: "xx" defines voltage from 20V (SRT12) to 150V (SRT115)

EXAMPLE							
PREFERRED P/N	PART NO.	AEC-Q101 QUALIFIED	PACKING CODE	GREEN COMPOUND CODE	DESCRIPTION		
SRT16 A0	SRT16		A0				
SRT16 A0G	SRT16		A0	G	Green compound		
SRT16HA0	SRT16	Н	A0		AEC-Q101 qualified		

RATINGS AND CHARACTERISTICS CURVES

(TA=25°C unless otherwise noted)

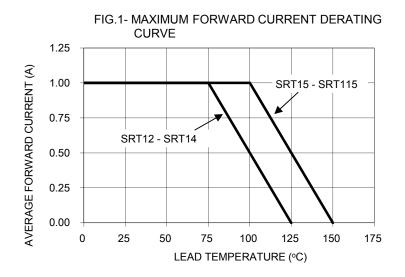
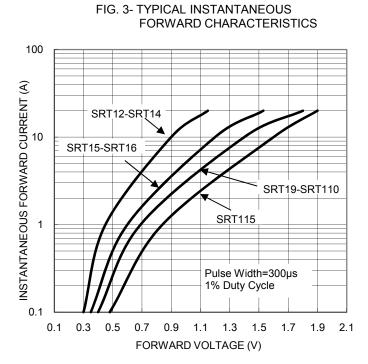
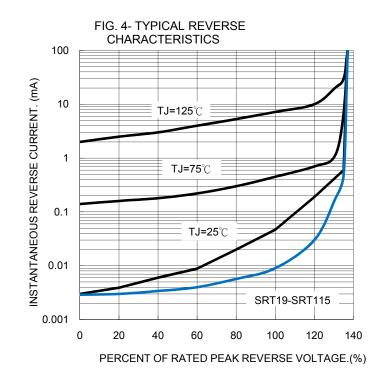


FIG. 2- MAXIMUM NON-REPETITIVE FORWARD SURGE CURRENT

50
40
40
20
10
10
NUMBER OF CYCLES AT 60 Hz





Document Number: DS_D1308042 Version: H13



FIG. 5- TYPICAL JUNCTION CAPACITANCE

1000

(Ge)

SRT12-SRT14

SRT15-SRT16

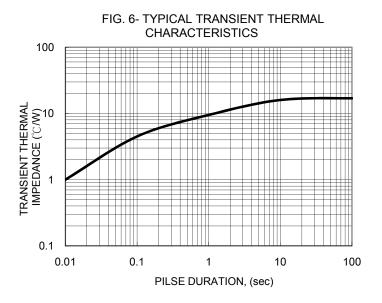
SRT19-SRT115

10

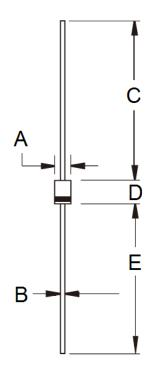
0.1

1 10

REVERSE VOLTAGE (V)



PACKAGE OUTLINE DIMENSIONS



DIM.	Unit	(mm)	Unit (inch)			
DIIVI.	Min	Max	Min	Max		
Α	2.00	2.70	0.079	0.106		
В	0.53	0.64	0.021	0.025		
С	25.40	-	1.000	-		
D	3.00	3.30	0.118	0.130		
E	25.40	-	1.000	-		

MARKING DIAGRAM



P/N = Specific Device Code
G = Green Compound

YW = Date Code F = Factory Code

Document Number: DS_D1308042



Notice

Specifications of the products displayed herein are subject to change without notice. TSC or anyone on its behalf, assumes no responsibility or liability for any errors inaccuracies.

Information contained herein is intended to provide a product description only. No license, express or implied,to any intellectual property rights is granted by this document. Except as provided in TSC's terms and conditions of sale for such products, TSC assumes no liability whatsoever, and disclaims any express or implied warranty, relating to sale and/or use of TSC products including liability or warranties relating to fitness for a particular purpose, merchantability, or infringement of any patent, copyright, or other intellectual property right.

The products shown herein are not designed for use in medical, life-saving, or life-sustaining applications. Customers using or seling these products for use in such applications do so at their own risk and agree to fully indemnify TSC for any damages resulting from such improper use or sale.

Document Number: DS_D1308042 Version: H13