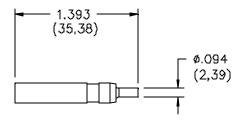
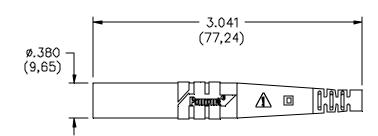
## Pomona®

## Model 6384 & Assembly Instructions Banana Jack, User Installed (18-22 AWG)





#### **FEATURES:**

- Attaches to your wire with commonly available crimp tools or by soldering.
- Can be used on stranded wire from 18 to 22 AWG with an insulation diameter from 0.060" to 0.150".
- Provides safe and secure connections to 4mm shrouded banana plugs.
- Fits Pomona shrouded banana plugs and most other shrouded banana plugs, will also fit most banana plugs without shrouds.
- Will comply with IEC1010 CAT II, 300V when properly assembled.

#### **MATERIALS:**

Banana Jack: Nickel Plated Brass.

Insulation: Santoprene® (Thermoplastic Elastomer).

### **RATINGS:**

Operaging Voltage: 300V Max. (Hand Held); 1,500V Max. (Non-Hand Held)

Current: 5 Amperes 20-22 AWG, 15 Amperes 18 AWG Operating Temperature: -20°F to 275°F (-29°C to 135°C)

Storage: -40°F to 302°F (-40°C to 150°C)

### **ORDERING INFORMATION:** Model 6384-(\*).

\* = Color, (-0) Black, (-2) Red, (10 per package). (-02) 1 of each color.

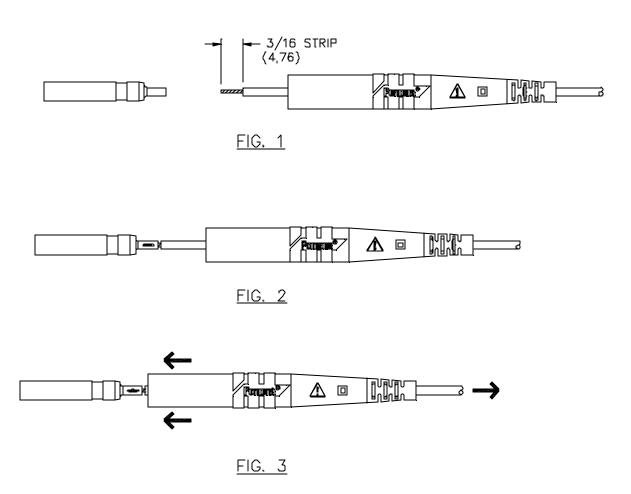
All dimensions are in inches. Tolerances (except noted):  $.xx = \pm .02$ " (,51 mm),  $.xxx = \pm .005$ " (,127 mm). All specifications are to the latest revisions. Specifications are subject to change without notice. Registered trademarks are the property of their respective companies. Made in USA

6/9/99 SY/FH/LS Sales: 909-469-2900 Fax: 909-629-3317 Technical Assistance: 800-241-2060 Pomona*ACCESS* **90836** (800) 444-6785 or (949) 253-3858 More drawings available at www.pomonaelectronics.com

Page 1 of 1

# Pomona®

### Model 6384 & Assembly Instructions Banana Jack, User Installed (18-22 AWG)



### FIGURE #1

- A. Slide plastic housing over wire.
- B. Place stripped wire (18, 20, or 22 AWG) end into terminal hole.

### FIGURE #2

C. Crimp terminal using a bare-terminal style crimper. Retention force of joint should exceed 12 pounds to assure no damage occurs to joint when housing is snapped into place.

All dimensions are in inches. Tolerances (except noted):  $.xx = \pm .02$ " (,51 mm),  $.xxx = \pm .005$ " (,127 mm). All specifications are to the latest revisions. Specifications are subject to change without notice. Registered trademarks are the property of their respective companies. Made in USA

6/9/99 SY/EH/LS Sales: 909-469-2900 Fax: 909-629-3317 Technical Assistance: 800-241-2060

) |

Pomona*ACCESS* **90836** (800) 444-6785 or (949) 253-3858 More drawings available at www.pomonaelectronics.com

Page 2 of 2

# Pomona®

## Model 6384 & Assembly Instructions Banana Jack, User Installed (18-22 AWG)

### FIGURE #3

D. Slide housing over jack and pull on wire until snap engages.

All dimensions are in inches. Tolerances (except noted):  $.xx = \pm .02$ " (,51 mm),  $.xxx = \pm .005$ " (,127 mm). All specifications are to the latest revisions. Specifications are subject to change without notice. Registered trademarks are the property of their respective companies. Made in USA

6/9/99 SY/EH/LS Sales: 909-469-2900 Fax: 909-629-3317 Technical Assistance: 800-241-2060

T:\Release\DataSheets\FlukeDataSheet\\DataSheet\\d6384\_2\_01.doc

Pomona*ACCESS* **90836** (800) 444-6785 or (949) 253-3858 More drawings available at www.pomonaelectronics.com