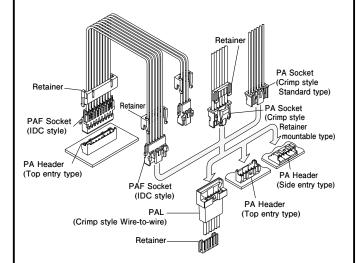


FAMILY SERIES/PA • PAF • PAL CONNECTORS

2.0 mm pitch/Wire-to-board (Crimp style/IDC) / Wire-to-wire (Crimp style/IDC)



Based upon wire-to-board crimp style PA connectors, the PA series family of connector have been expanded to meet the requirement of complex wire harness of 2.0 mm pitch connectors with secure locking mechanism thanks to the additional line up of wire-to-board IDC style PAF connectors and wire-to-wire crimp style PAL connectors.

- Secure locking device
- Interchangeable between crimp and IDC socket
- Secondary retainers
- Harness variation

PA connector

(Standard type, Retainer mountable type)

- Highly reliable contact
- Insertion guide mechanism
- Flanged press pin

PAF connector

- The industry's first secure lock ID connectors
- Metallic strain relief
- Retainer with four locking points

PAL connector

- The industry's first wire to wire 2.0 mm pitch retainer mountable type connector.
- Either with or without panel lock can be selected according to application.

Standards

Recognized E60389

Specifications PA Connector (Standard type)

- Current rating: 3 A AC/DC (AWG #22)
- Voltage rating: 250 V AC/DC
- Temperature range: -25°C to +85°C (including temperature rise in applying electrical current)
- Contact resistance: Initial value/ 10 m Ω max.
 - After environmental tests/ 20 m Ω max.
- Insulation resistance: Initial/ 1,000 M Ω min.
- Withstanding voltage: 800 VAC/minute
- Applicable wire: Conductor size/ AWG #28 to #22
 Insulation O.D./ 0.76 to 1.5 mm
- Applicable PC board thickness: 1.6 mm

PA Connector (Retainer mountable type)

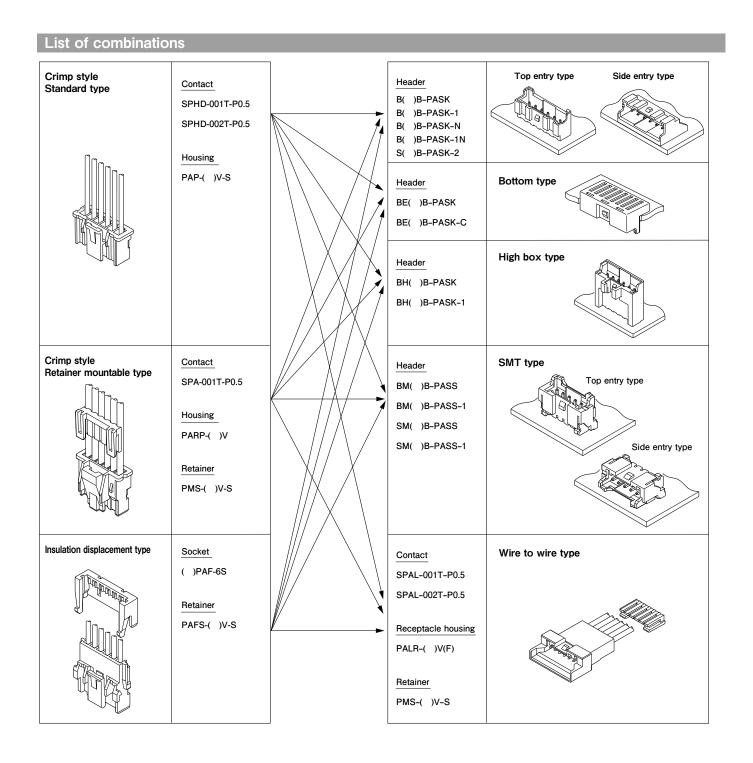
- Current rating: 3 A AC/DC (AWG #22)
- Voltage rating: 100 V AC/DC
- Temperature range: -25℃ to +85℃
- (including temperature rise in applying electrical current) \bullet Contact resistance: Initial value/ 15 m Ω max.
- After environmental tests/ 25 m Ω max.
- Insulation resistance: Initial/ 1,000 $M\Omega$ min.
- Withstanding voltage: 800 V AC/minute
- Applicable wire: AWG #26 to #22

PAF Connector

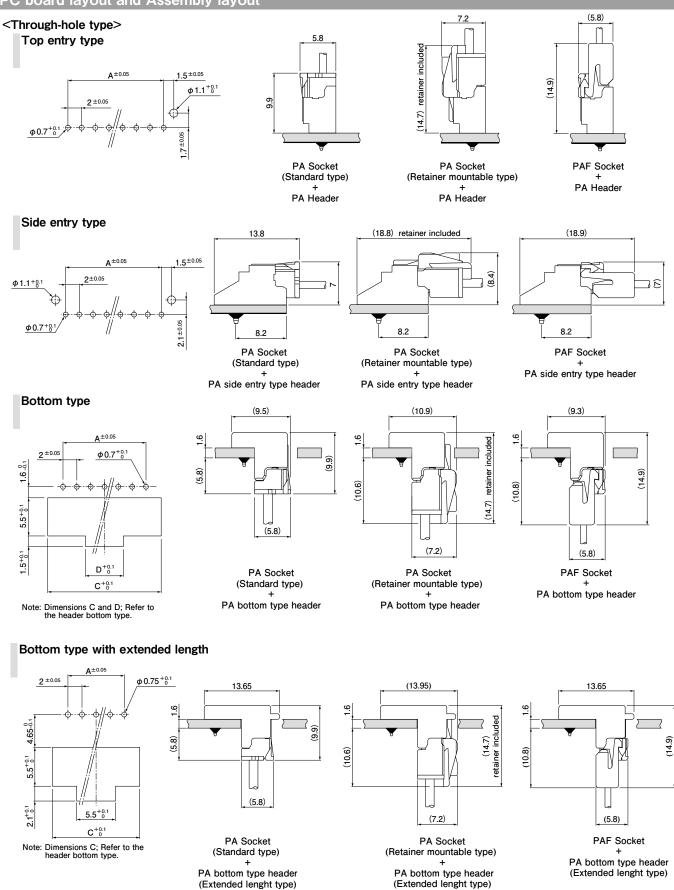
- Current rating: 1.0 A AC/DC (AWG #26)
- Voltage rating: 100 V AC/DC
- Temperature range: -25℃ to +85℃
- (including temperature rise in applying electrical current) \bullet Contact resistance: Initial value/ 15 m Ω max.
- After environmental tests/ 25 m Ω max. • Insulation resistance: Initial/ 1,000 M Ω min.
- Withstanding voltage: 800 VAC/minute
- Applicable wire: UL1061(Contact JST for details regarding other UL wires.) AWG #26 Conductor/ 7 strands, tin-coated annealed copper Insulation O.D./ 0.9 to 1.0 mm

PAL Connector

- Current rating: 3 A AC/DC (AWG #22)
- Voltage rating: 100 V AC/DC
- Temperature range: −25°C to +85°C
- (including temperature rise in applying electrical current)
 Contact resistance: Initial value/ 15 mΩ max.
 - After environmental tests/ 25 m Ω max.
- Insulation resistance: Initial/ 1,000 M Ω min.
- Withstanding voltage: 800 VAC/minute
- Applicable wire: AWG #28 to #22
- Applicable panel thickness : 0.5 to 2.0 mm
- * In using the products, refer to "Handling Precautions for Terminals and Connectors" described on our website (Technical documents of Product information page).
- * RoHS2 compliance
- * Dimensional unit: mm
- Contact JST for details.



PC board layout and Assembly layout

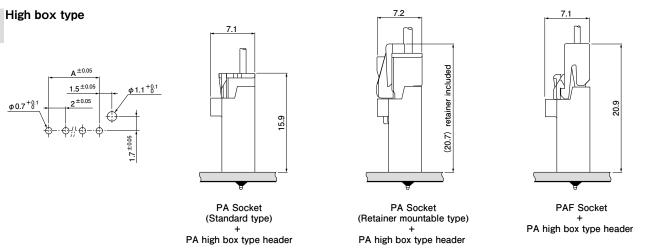


Note: 1. The above figure is the figure viewed from the connector mounting side.

2. Tolerances are non-cumulative: \pm 0.05 mm for all centers.

3. Hole dimensions differ according to the type of PC board and piercing method. The dimensions above should serve as a guideline. Contact JST for details.

PC board layout and Assembly layout

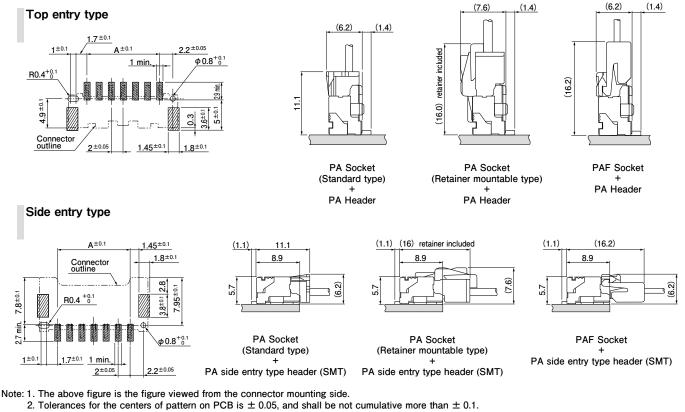


Note: 1. The above figure is the figure viewed from the connector mounting side.

2. Tolerances are non-cumulative: ± 0.05 mm for all centers.

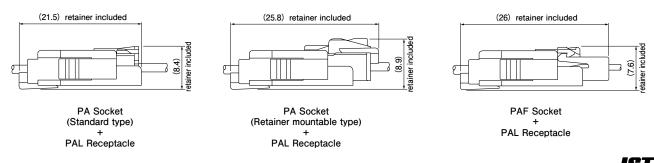
3. Hole dimensions differ according to the type of PC board and piercing method. The dimensions above should serve as a guideline. Contact JST for details.

<SMT type>

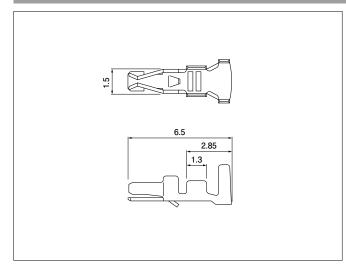


- 3. The dimensions above should serve as a guideline. Contact JST for details.





Contact



Model No.	Applicable wire		Insulation O.D.	Q'ty∕	
woder no.	mm ²	AWG #	(mm)	reel	
SPHD-001T-P0.5	0.13~0.33	26~22	1.0~1.5	8,000	
SPHD-002T-P0.5	0.08~0.21	28~24	0.76~1.5	8,000	

Material and Finish

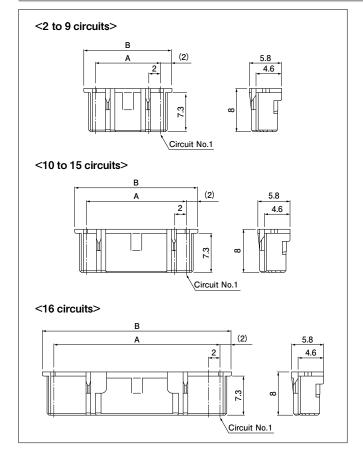
Phosphor bronze, tin-plated(reflow treatment)

RoHS2 compliance

Contact	Crimping	Applicator			
		Crimp applicator	Dies	Crimp applicator with dies	
SPHD-002T-P0.5	AP-K2N		MK/SPHD-002-05	APLMK SPHD002-05	
SPHD-001T-P0.5		MKS-L-10	MK/SPHD-001-05	APLMK SPHD001-05	

Note: Contact JST for fully automatic crimping applicator.

Housing



No. of	Model No.	Dimensi	Dimensions (mm)		
circuits	Model No.	A	В	bag	
2	PAP-02V-S	2.0	6.0	1,00	
3	PAP-03V-S	4.0	8.0	1,00	
4	PAP-04V-S	6.0	10.0	1,00	
5	PAP-05V-S	8.0	12.0	1,00	
6	PAP-06V-S	10.0	14.0	1,00	
7	PAP-07V-S	12.0	16.0	1,00	
8	PAP-08V-S	14.0	18.0	1,00	
9	PAP-09V-S	16.0	20.0	1,00	
10	PAP-10V-S	18.0	22.0	1,00	
11	PAP-11V-S	20.0	24.0	1,00	
12	PAP-12V-S	22.0	26.0	1,00	
13	PAP-13V-S	24.0	28.0	1,00	
14	PAP-14V-S	26.0	30.0	1,00	
15	PAP-15V-S	28.0	32.0	1,00	
16	PAP-16V-S	30.0	34.0	1,00	

Material and Finish

PA 66, UL94V-0, natural (white)

RoHS2 compliance

<For reference> As the color identification,

the following alphabet shall be put in the underlined part.

For availability, delivery and minimum order quantity, contact JST.

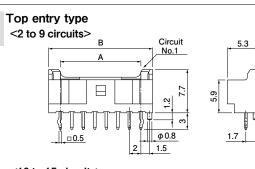
ex. PAP-02V-<u>S</u>

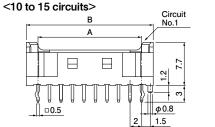
S...natural (white)

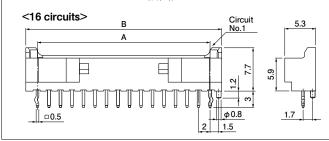
K...black R...red E...blue M...green O...orange N...brown P...purple PK...pink Y...yellow L...lemon yellow FY...vivid yellow LE...light blue H...gray TR...tomato red

PA FAMILY SERIES

Through-hole type shrouded header







5.9

1.7

Top entry type

No. of	Mode	el No.	Dimensi	ons (mm)	Q'ty/
circuits	Without boss	With a boss	A	В	box
2 (Note1)	B02B-PAFYK-A	B02B-PAFYK-1A	2.0	6.0	1,000
2	B02B-PASK	B02B-PASK-1	2.0	6.0	1,000
3	B03B-PASK	B03B-PASK-1	4.0	8.0	1,000
4	B04B-PASK	B04B-PASK-1	6.0	10.0	1,000
5	B05B-PASK	B05B-PASK-1	8.0	12.0	500
6	B06B-PASK	B06B-PASK-1	10.0	14.0	500
7	B07B-PASK	B07B-PASK-1	12.0	16.0	500
8	B08B-PASK	B08B-PASK-1	14.0	18.0	500
9	B09B-PASK	B09B-PASK-1	16.0	20.0	500
10	B10B-PASK	B10B-PASK-1	18.0	22.0	500
11	B11B-PASK	B11B-PASK-1	20.0	24.0	250
12	B12B-PASK	B12B-PASK-1	22.0	26.0	250
13	B13B-PASK	B13B-PASK-1	24.0	28.0	250
14	B14B-PASK	B14B-PASK-1	26.0	30.0	250
15	B15B-PASK	B15B-PASK-1	28.0	32.0	250
16	B16B-PASK	B16B-PASK-1	30.0	34.0	250

Material and Finish

Post: Copper alloy, copper-undercoated, tin-plated (reflow treatment) Wafer: Glass-filled PBT, UL94V-0, natural (white) (Note1) PA 66. vivid vellow

RoHS2 compliance This product displays (LF)(SN) on a label.

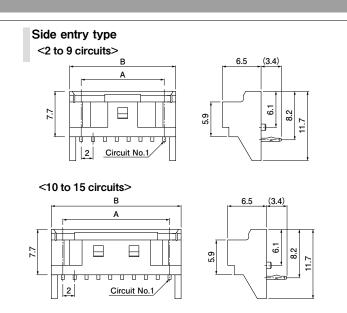
<For reference> As the color identification,

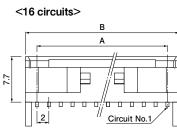
the following alphabet shall be put in the underlined part.

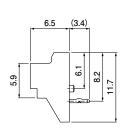
For availability, delivery and minimum order quantity, contact JST. ex. B02B-PASK

S...natural (white)

K...black R...red E...blue M...green O...orange N...brown P...purple PK...pink Y...yellow L...lemon yellow FY...vivid yellow LE...light blue H...gray TR...tomato red







Side entry type

No. of	Model No.	Dimensio	Q'ty∕	
circuits	Model No.	А	В	box
2	S02B-PASK-2	2.0	6.0	1,000
3	S03B-PASK-2	4.0	8.0	1,000
4	S04B-PASK-2	6.0	10.0	500
5	S05B-PASK-2	8.0	12.0	500
6	S06B-PASK-2	10.0	14.0	500
7	S07B-PASK-2	12.0	16.0	250
8	S08B-PASK-2	14.0	18.0	250
9	S09B-PASK-2	16.0	20.0	250
10	S10B-PASK-2	18.0	22.0	250
11	S11B-PASK-2	20.0	24.0	250
12	S12B-PASK-2	22.0	26.0	250
13	S13B-PASK-2	24.0	28.0	200
14	S14B-PASK-2	26.0	30.0	200
15	S15B-PASK-2	28.0	32.0	200
16	S16B-PASK-2	30.0	34.0	200

Material and Finish

Post: Copper alloy, copper-undercoated, tin-plated (reflow treatment) Wafer: Glass-filled PBT, UL94V-0, natural (white)

RoHS2 compliance This product displays (LF)(SN) on a label.

- <For reference> As the color identification,
 - the following alphabet shall be put in the underlined part.

For availability, delivery and minimum order quantity, contact JST.

ex. S03B-PASK-2

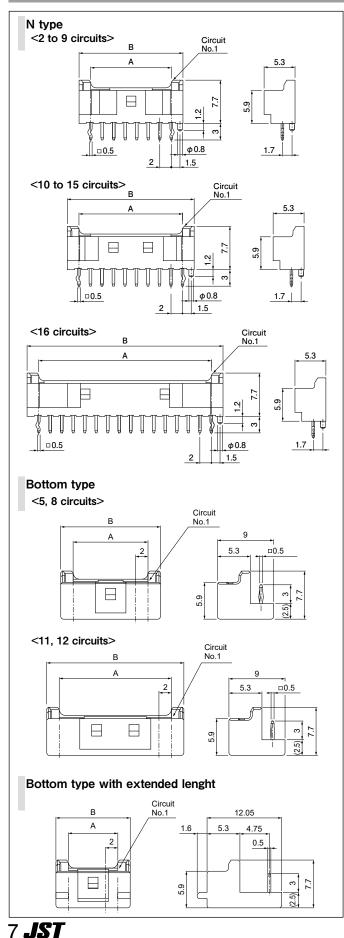
S...natural (white)

K...black R...red E...blue M...green O...orange N...brown

P...purple PK...pink Y...yellow L...lemon yellow LE...light blue

H...gray TR...tomato red

Through-hole type shrouded header



No. of	Mode	el No.	Dimensi	ons (mm)	Q'ty/
circuits	Without boss	With a boss	Α	В	box
2	B02B-PASK-N	B02B-PASK-1N	2.0	6.0	1,000
3	B03B-PASK-N	B03B-PASK-1N	4.0	8.0	1,000
4	B04B-PASK-N	B04B-PASK-1N	6.0	10.0	1,000
5	B05B-PASK-N	B05B-PASK-1N	8.0	12.0	500
6	B06B-PASK-N	B06B-PASK-1N	10.0	14.0	500
7	B07B-PASK-N	B07B-PASK-1N	12.0	16.0	500
8	B08B-PASK-N	B08B-PASK-1N	14.0	18.0	500
9	B09B-PASK-N	B09B-PASK-1N	16.0	20.0	500
10	B10B-PASK-N	B10B-PASK-1N	18.0	22.0	500
11	B11B-PASK-N	B11B-PASK-1N	20.0	24.0	250
12	B12B-PASK-N	B12B-PASK-1N	22.0	26.0	250
13	B13B-PASK-N	B13B-PASK-1N	24.0	28.0	250
14	B14B-PASK-N	B14B-PASK-1N	26.0	30.0	250
15	B15B-PASK-N	B15B-PASK-1N	28.0	32.0	250
16	B16B-PASK-N	B16B-PASK-1N	30.0	34.0	250

Post: Copper alloy, copper-undercoated, tin-plated (reflow treatment) Wafer: Glass-filled PA 66, UL94V-0, natural

RoHS2 compliance This product displays (LF)(SN) on a label.

Bottom type

No. of	Model No.	Dimensions (mm)				Q'ty/
circuits	circuits	Α	В	С	D	bag
5	BE05B-PASK	8.0	12.0	12.4	5.5	300
8	BE08B-PASK	14.0	18.0	18.4	5.5	200
11	BE11B-PASK	20.0	24.0	24.4	12.0	150
12	BE12B-PASK	22.0	26.0	26.4	12.0	150

Material and Finish

Post: Copper alloy, copper-undercoated, tin-plated (reflow treatment) Wafer: Glass-filled PBT, UL94V-0, natural

RoHS2 compliance This product displays (LF)(SN) on a label. Note: Dimemsions C and D; Refer to the PCB layout bottom type (page 3).

Bottom type with extended lenght

No. of	No. of Model No.		Dimensions (mm)			
circuits	Woder No.	Α	В	С	box	
4	BE04B-PASK-C	6.0	10.0	10.4	1,050	
5	BE05B-PASK-C	8.0	12.0	12.4	875	
6	BE06B-PASK-C	10.0	14.0	14.4	750	

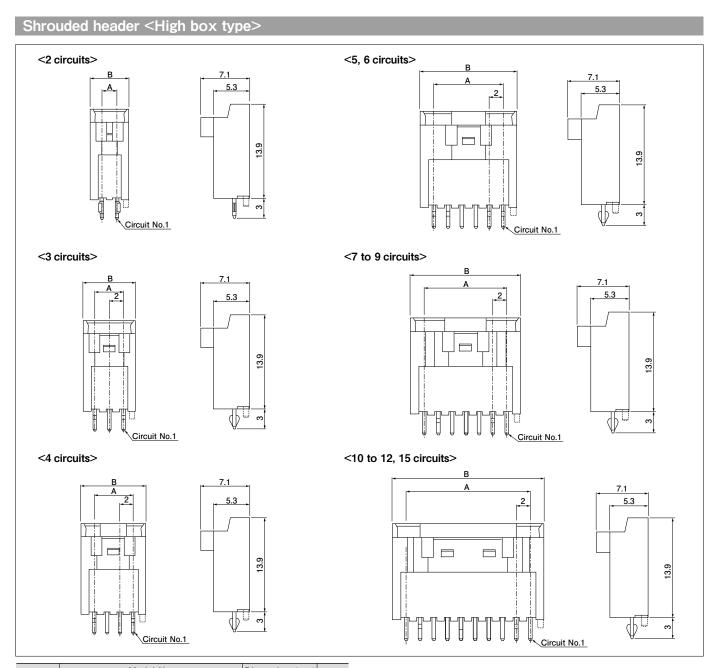
Material and Finish

Post: Copper alloy, copper-undercoated, tin-plated (reflow treatment) Wafer: Glass-filled PA 66, UL94V-0, natural

RoHS2 compliance This product displays (LF)(SN) on a label.

Note: 1. Dimemsions C; Refer to the PCB layout bottom type (page 3). 2. Not UL approved.

PA FAMILY SERIES

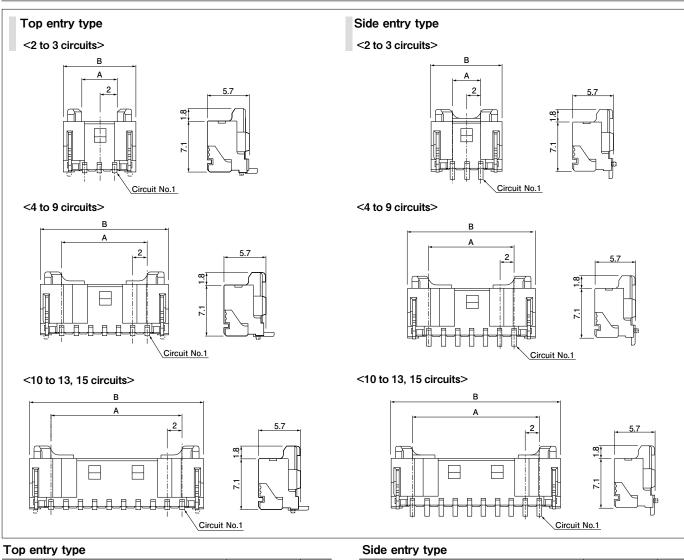


No. of	Mode	el No.	Dimensi	ons(mm)	Q'ty∕
circuits	Without a boss	With a boss	A	В	box
2	BH02B-PASK	BH02B-PASK-1	2.0	6.0	900
3	BH03B-PASK	BH03B-PASK-1	4.0	8.0	675
4	BH04B-PASK	BH04B-PASK-1	6.0	10.0	525
5	BH05B-PASK	BH05B-PASK-1	8.0	12.0	450
6	BH06B-PASK	BH06B-PASK-1	10.0	14.0	375
7	BH07B-PASK	BH07B-PASK-1	12.0	16.0	325
8	BH08B-PASK	BH08B-PASK-1	14.0	18.0	300
9	BH09B-PASK	BH09B-PASK-1	16.0	20.0	250
10	BH10B-PASK	BH10B-PASK-1	18.0	22.0	225
11	BH11B-PASK	BH11B-PASK-1	20.0	24.0	225
12	BH12B-PASK	BH12B-PASK-1	22.0	26.0	200
15	BH15B-PASK	BH15B-PASK-1	28.0	32.0	150
	Μ	aterial and Finish			

Post: Copper alloy, copper-undercoated, tin-plated (reflow treatment) Wafer: Glass-filled PBT, UL94V-0, natural (white)

RoHS2 compliance This product displays (LF)(SN) on a label.

SMT type shrouded header



TOP CIT	ay type		_		
No. of	Mode	el No.	Dimensi	ons(mm)	Q'ty∕
circuits	Without a boss	With a boss	A	В	reel
2	BM02B-PASS-(*)	BM02B-PASS-1-(*)	2.0	8.0	500
3	BM03B-PASS-(*)	BM03B-PASS-1-(*)	4.0	10.0	500
4	BM04B-PASS-(*)	BM04B-PASS-1-(*)	6.0	12.0	500
5	BM05B-PASS-(*)	BM05B-PASS-1-(*)	8.0	14.0	500
6	BM06B-PASS-(*)	BM06B-PASS-1-(*)	10.0	16.0	500
7	BM07B-PASS-(*)	BM07B-PASS-1-(*)	12.0	18.0	500
8	BM08B-PASS-(*)	BM08B-PASS-1-(*)	14.0	20.0	500
9	BM09B-PASS-(*)	BM09B-PASS-1-(*)	16.0	22.0	500
10	BM10B-PASS-(*)	BM10B-PASS-1-(*)	18.0	24.0	500
11	BM11B-PASS-(*)	BM11B-PASS-1-(*)	20.0	26.0	500
12	BM12B-PASS-(*)	BM12B-PASS-1-(*)	22.0	28.0	500
13	BM13B-PASS-(*)	BM13B-PASS-1-(*)	24.0	30.0	500
15	BM15B-PASS-(*)	BM15B-PASS-1-(*)	28.0	34.0	500

Material and Finish

Post: Copper alloy, copper-undercoated, tin-plated (reflow treatment)

Wafer: PA, UL94V-0, natural (ivory) Solder tab: Copper alloy, copper-undercoated, tin-plated (reflow treatment)

RoHS2 compliance This product displays (LF)(SN) on a label.

Note: (*): TF...taping product

TFT...taping product with suction tape.

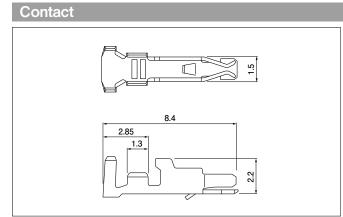
No. of	Mode	el No.	Dimensi	Q'ty∕	
circuits	Without a boss	With a boss	A	В	reel
2	SM02B-PASS-(*)	SM02B-PASS-1-(*)	2.0	8.0	1,000
3	SM03B-PASS-(*)	SM03B-PASS-1-(*)	4.0	10.0	1,000
4	SM04B-PASS-(*)	SM04B-PASS-1-(*)	6.0	12.0	1,000
5	SM05B-PASS-(*)	SM05B-PASS-1-(*)	8.0	14.0	1,000
6	SM06B-PASS-(*)	SM06B-PASS-1-(*)	10.0	16.0	1,000
7	SM07B-PASS-(*)	SM07B-PASS-1-(*)	12.0	18.0	1,000
8	SM08B-PASS-(*)	SM08B-PASS-1-(*)	14.0	20.0	1,000
9	SM09B-PASS-(*)	SM09B-PASS-1-(*)	16.0	22.0	1,000
10	SM10B-PASS-(*)	SM10B-PASS-1-(*)	18.0	24.0	1,000
11	SM11B-PASS-(*)	SM11B-PASS-1-(*)	20.0	26.0	1,000
12	SM12B-PASS-(*)	SM12B-PASS-1-(*)	22.0	28.0	1,000
13	SM13B-PASS-(*)	SM13B-PASS-1-(*)	24.0	30.0	1,000
15	SM15B-PASS-(*)	SM15B-PASS-1-(*)	28.0	34.0	1,000

Material and Finish

Post: Copper alloy, copper-undercoated, tin-plated (reflow treatment) Wafer: PA, UL94V-0, natural (ivory) Solder tab: Copper alloy, copper-undercoated, tin-plated (reflow treatment)

RoHS2 compliance This product displays (LF)(SN) on a label. Note: (*): TB...taping product

TBT...taping product with suction tape.



Model No.	Applicable wire		Insulation O.D.	Q'ty∕	
woder no.	mm ²	AWG #	(mm)	reel	
SPA-001T-P0.5	0.13~0.33	26~22	0.9~1.5	10,000	

Material and Finish

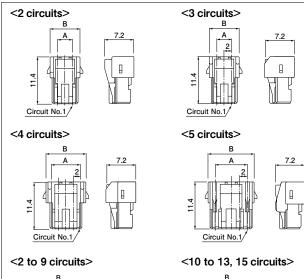
Phosphor bronze, tin-plated (reflow treatment)

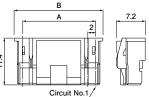
RoHS2 compliance

Contact	Crimping		Applicator	
Contact	machine	Crimp applicator	Dies	Crimp applicator with dies
SPA-001T-P0.5	AP-K2N	MKS-L	MK/SPA-001-05	APLMK SPA001-05

Note: Contact JST for fully automatic crimping applicator.

Housing





No. of	Model No.	Dimensio	ons (mm)	Q'ty∕
circuits	Model No.	Α	В	bag
2	PARP-02V	2.0	5.4	1,000
3	PARP-03V	4.0	7.4	1,000
4	PARP-04V	6.0	9.4	1,000
5	PARP-05V	8.0	11.4	1,000
6	PARP-06V	10.0	14.0	1,000
7	PARP-07V	12.0	16.0	1,000
8	PARP-08V	14.0	18.0	1,000
9	PARP-09V	16.0	20.0	1,000
10	PARP-10V	18.0	22.0	1,000
11	PARP-11V	20.0	24.0	500
12	PARP-12V	22.0	26.0	500
13	PARP-13V	24.0	28.0	500
15	PARP-15V	28.0	32.0	500

Material and Finish

PA 66, UL94V-0, natural (white)

RoHS2 compliance

Note: Contact JST for Glow Wire compliant connectors.

<For reference> As the color identification,

the following alphabet shall be put in the underlined part.

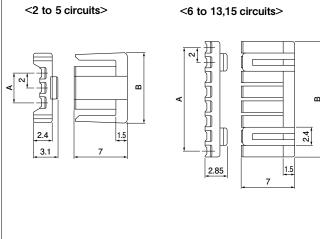
For availability, delivery and minimum order quantity, contact JST.

ex. PARP-02V-oo

(blank)...natural (white)

R...red E...blue M...green Y...yellow

Re	taiı	ner	



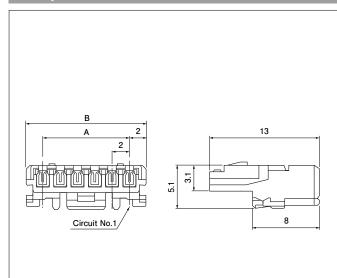
Dimensions (mm) Q'ty/ No. of Model No. bag circuits А В 2 PMS-02V-S 2.0 7.3 1,000 PMS-03V-S 3 4.0 9.3 1.000 4 PMS-04V-S 6.0 11.3 1,000 PMS-05V-S 1,000 5 8.0 13.3 PMS-06V-S 1,000 6 10.0 11.55 7 PMS-07V-S 12.0 13.55 1,000 PMS-08V-S 15.55 1.000 8 14.0 9 PMS-09V-S 16.0 17.55 1,000 PMS-10V-S 10 18.0 19.55 1,000 PMS-11V-S 11 20.0 21.55 1,000 12 PMS-12V-S 22.0 23.55 1,000 PMS-13V-S 13 24.0 25.55 1,000 PMS-15V-S 15 28.0 29.55 1,000 Material and Finish

Glass-filled PA 66, UL94V-0, natural (ivory)

RoHS2 compliance

PA FAMILY SERIES / PAF CONNECTOR (Insulation displacement type)

Receptacle



No. of	Model No.	Dimens	ions (mm)	Q'ty
circuits	woder No.	A	В	box
2	02PAF-6S	2.0	6.0	1,00
3	03PAF-6S	4.0	8.0	1,00
4	04PAF-6S	6.0	10.0	50
5	05PAF-6S	8.0	12.0	50
6	06PAF-6S	10.0	14.0	50
7	07PAF-6S	12.0	16.0	50
8	08PAF-6S	14.0	18.0	25
9	09PAF-6S	16.0	20.0	25
10	10PAF-6S	18.0	22.0	25
11	11PAF-6S	20.0	24.0	25
12	12PAF-6S	22.0	26.0	25
13	13PAF-6S	24.0	28.0	25
14	14PAF-6S	26.0	30.0	25
15	15PAF-6S	28.0	32.0	25
*16	16PAF-6S	30.0	34.0	25

Material and Finish

Contact: Phosphor bronze, tin-plated (reflow treatment) Housing: PA 66, UL94V-0, natural (white)

RoHS2 compliance

Note*: Unlisted in UL.

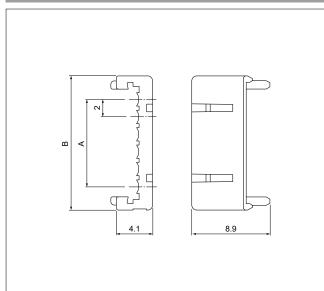
<For reference> As the color identification,

the following alphabet shall be put in the underlined part. For availability, delivery and minimum order quantity, contact JST.

ex. 02PAF-6<u>S</u>

S...natural (white)

R...red E...blue M...green Y...yellow

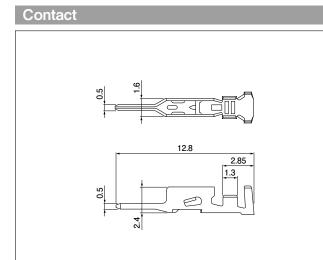


No. of	Model No.	Dimensio	ons (mm)	Q'ty∕		
circuits	Widder No.	А	В	bag		
2	PAFS-02V-S	2.0	7.4	1,000		
3	PAFS-03V-S	4.0	9.4	1,000		
4	PAFS-04V-S	6.0	11.4	1,000		
5	PAFS-05V-S	8.0	13.4	1,000		
6	PAFS-06V-S	10.0	15.4	1,000		
7	PAFS-07V-S	12.0	17.4	1,000		
8	PAFS-08V-S	14.0	19.4	1,000		
* 9	PAFS-09V-S	16.0	21.4	1,000		
*10	PAFS-10V-S	18.0	23.4	1,000		
*11	PAFS-11V-S	20.0	25.4	1,000		
*12	PAFS-12V-S	22.0	27.4	1,000		
*13	PAFS-13V-S	24.0	29.4	1,000		
*14	PAFS-14V-S	26.0	31.4	1,000		
*15	PAFS-15V-S	28.0	33.4	1,000		
	Material and Finish					

Glass-filled PA 66, UL94V-0, natural (ivory)

RoHS2 compliance Note*: Unlisted in UL.

Retainer



Model No.	Applica	ble wire	Insulation O.D.	Q'ty∕ reel	
Woder No.	mm ²	AWG #	(mm)		
SPAL-001T-P0.5	0.13~0.33	26~22	1.0~1.5	10,000	
SPAL-002T-P0.5	0.08~0.21	28~24	0.9~1.5	10,000	

Material and Finish

Phosphor bronze, tin-plated (reflow treatment)

RoHS2 compliance

Contact	Crimping		Applicator			
Contact	machine	Crimp applicator	Dies	Crimp applicator with dies		
SPAL-001T-P0.5	AP-K2N	MKS-L	MK/SPAL-001-05	APLMK SPAL001-05		
SPAL-002T-P0.5	AP-KZN	WIK3-L	MK/SPAL-002-05	APLMK SPAL002-05		

Note: Contact JST for fully automatic crimping applicator.

Housing

20

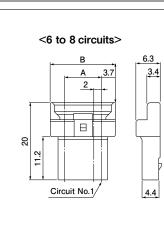
Without panel locks <2 to 5 circuits>

6.3

3.4

47

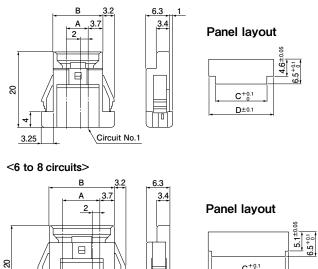
R



With panel locks

Circuit No.1,

<2 to 4 circuits>



1.6 4.4

No. of	Model No.	Dimensio	ons (mm)	Q'ty∕		
circuits	woder no.	Α	В	bag		
2	PALR-02VF	2.0	9.4	1,000		
3	PALR-03VF	4.0	11.4	1,000		
4	PALR-04VF	6.0	13.4	1,000		
5	PALR-05VF	8.0	15.4	1,000		
6	PALR-06VF	10.0	17.4	1,000		
7	PALR-07VF	12.0	19.4	1,000		
8	PALR-08VF	14.0	21.4	1,000		
	Material and Finish					

PA 66, UL94V-0, natural (white)

RoHS2 compliance

No. of	Model No.	Dimensions (mm)				Q'ty∕
circuits	Widder No.	Α	В	С	D	bag
2	PALR-02V	2.0	9.4	9.8	13.4	1,000
3	PALR-03V	4.0	11.4	11.8	15.4	1,000
4	PALR-04V	6.0	13.4	13.8	17.4	1,000
6	PALR-06V	10.0	17.4	19.8	21.4	1,000
7	PALR-07V	12.0	19.4	21.8	23.4	1,000
8	PALR-08V	14.0	21.4	23.8	25.4	1,000

Material and Finish

PA 66, UL94V-0, natural (white)

RoHS2 compliance

<For reference> As the color identification,

the following alphabet shall be put in the underlined part.

For availability, delivery and minimum order quantity, contact JST. ex. PALR-02V(F)-<u>oo</u>

FALN-02V(F)-00

(blank)...natural (white)

R...red E...blue M...green Y...yellow

Retainer

5.15 Circuit No.1

5.8

Retainers are interchangeable with those of the PA crimp style retainer mountable type.

C^{+0.1} D^{±0.1}



单击下面可查看定价,库存,交付和生命周期等信息

>>JST(日本圧着端子製造株式会社)