

Micro Commercial Components 20736 Marilla Street Chatsworth CA 91311

Phone: (818) 701-4933 Fax: (818) 701-4939

6A05 **THRU** 6A10

Features

- Halogen free available upon request by adding suffix "-HF"
- High Current Capability and Low Leakage
- Low Forward Voltage Drop Lead Free Finish/RoHS Compliant(Note 1) ("P" Suffix designates RoHS Compliant. See ordering information)
- Epoxy meets UL 94 V-0 flammability rating
- Moisture Sensitivity Level 1

Maximum Ratings

- Operating Temperature: -55°C to +125°C
- Storage Temperature: -55°C to +150°C
- Maximum Thermal Resistance; 10°C/W Junction To Ambient

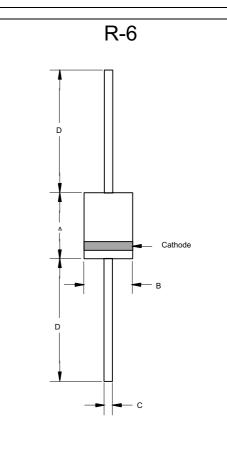
MCC Catalog Number	Device Marking	Maximum Recurrent Peak Reverse	Maximum RMS Voltage	Maximum DC Blocking Voltage
6A05	6A05	Voltage 50V	35V	50V
6A1	6A1	100V	70V	100V
6A2	6A2	200V	140V	200V
6A4	6A4	400V	280V	400V
6A6	6A6	600V	420V	600V
6A8	6A8	800V	560V	800V
6A10	6A10	1000V	700V	1000V

Electrical Characteristics @ 25°C Unless Otherwise Specified

Average Forward Current	I _{F(AV)}	6.0A	T _A = 60°C			
Peak Forward Surge Current	I _{FSM}	400A	8.3ms, half sine			
Maximum Instantaneous Forward Voltage	V _F	0.95V	$I_{FM} = 6.0A;$ $T_{J} = 25^{\circ}C(Note\ 2)$			
Maximum DC Reverse Current At Rated DC Blocking Voltage	I _R	10μΑ 100μΑ	T _J = 25°C T _J = 100°C			
Typical Junction Capacitance	С	150pF	Measured at 1.0MHz, V _R =4.0V			

Notes:1.High Temperature Solder Exemption Applied, see EU Directive Annex 7. 2.Pulse test: Pulse width 300 µsec, Duty cycle 1%

6 Amp Rectifier 50 - 1000 Volts

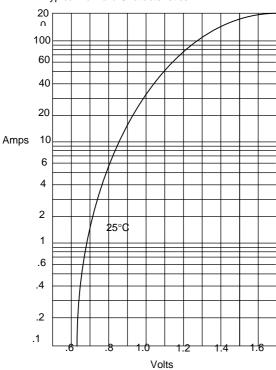


DIMENSIONS					
	INCHES		MM		
DIM	MIN	MAX	MIN	MAX	NOTE
Α	.340	.360	8.60	9.10	
В	.340	.360	8.60	9.10	
С	.048	.052	1.20	1.30	
D	1.000		25.40		

6A05 thru 6A10



Figure 1 Typical Forward Characteristics



Instantaneous Forward Current - Amperes *versus* Instantaneous Forward Voltage - Volts

Figure 2
Forward Derating Curve

6

5

4

Amps

2

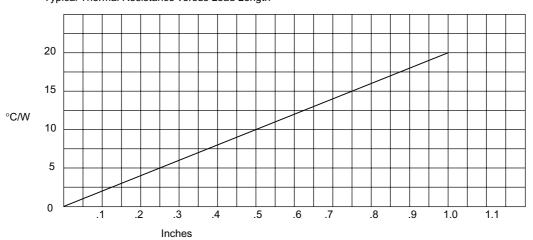
PC BOARD

1

Single Phase, Half Wave
60Hz Resistive or Inductive Load

 $^{\circ}\text{C}$ Average Forward Rectified Current - Amperes versus Ambient Temperature - $^{\circ}\text{C}$

Figure 3
Typical Thermal Resistance versus Lead Length

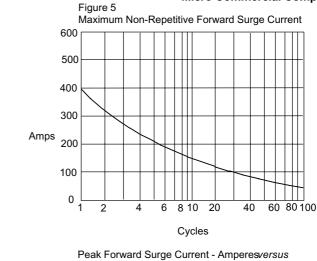


Thermal Resistance -°C/W *versus* Equal Lead Length To Heat Sink - Inches

6A05 thru 6A10

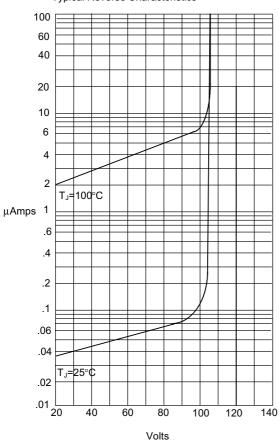
 $\cdot M \cdot C \cdot C \cdot$

Micro Commercial Components



Number Of Cycles At 60Hz - Cycles





Instantaneous Reverse Leakage Current - MicroAmperesersus Percent Of Rated Peak Reverse Voltage - Volts



Micro Commercial Components

Ordering Information:

Device	Packing	
Part Number-TP	Tape&Reel: 500pcs/Reel	
Part Number-AP	Ammo Packing: 450pcs/Ammo Box	
Part Number-BP	Bulk: 4.8Kpcs/Carton	

Note: Adding "-HF" suffix for halogen free, eg. Part Number-TP-HF

IMPORTANT NOTICE

Micro Commercial Components Corp. reserves the right to make changes without further notice to any product herein to make corrections, modifications, enhancements, improvements, or other changes. **Micro Commercial Components Corp.** does not assume any liability arising out of the application or use of any product described herein; neither does it convey any license under its patent rights, nor the rights of others. The user of products in such applications shall assume all risks of such use and will agree to hold **Micro Commercial Components Corp.** and all the companies whose products are represented on our website, harmless against all damages.

LIFE SUPPORT

MCC's products are not authorized for use as critical components in life support devices or systems without the express written approval of Micro Commercial Components Corporation.

CUSTOMER AWARENESS

Counterfeiting of semiconductor parts is a growing problem in the industry. Micro Commercial Components (MCC) is taking strong measures to protect ourselves and our customers from the proliferation of counterfeit parts. MCC strongly encourages customers to purchase MCC parts either directly from MCC or from Authorized MCC Distributors who are listed by country on our web page cited below. Products customers buy either from MCC directly or from Authorized MCC Distributors are genuine parts, have full traceability, meet MCC's quality standards for handling and storage. MCC will not provide any warranty coverage or other assistance for parts bought from Unauthorized Sources. MCC is committed to combat this global problem and encourage our customers to do their part in stopping this practice by buying direct or from authorized distributors.



This datasheet has been downloaded from:

datasheet.eeworld.com.cn

Free Download
Daily Updated Database
100% Free Datasheet Search Site
100% Free IC Replacement Search Site
Convenient Electronic Dictionary
Fast Search System