

ROHS

ZIBO MICRO COMMERCIAL COMPONENTS CORP.

ADD:ZhangLiu Road No.6 Zhangdian Zibo Shandong P.C.:255000 Tel:+86-533-3032000/3032005

Fax:+86-533-3112884

2KBP005 THRU 2KBP10

Features

- Halogen free available upon request by adding suffix "-HF"
- Glass Passivate Die Construction
- Epoxy meets UL 94 V-0 flammability rating
- Moisture Sensitivity Level 1
- Ideal for Printed Circuit Boards
- Lead Free Finish/Rohs Compliant (Note1) ("P"Suffix designates Compliant. See ordering information)

Maximum Ratings

- # Operating Temperature: -55∜C to +165∜C
- # Storage Temperature: -55∜C to +165∜C

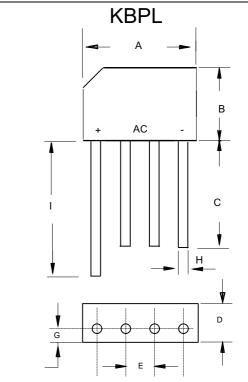
MCC Part Number	Maximum Recurrent Peak Reverse Voltage	Maximum RMS Voltage	Maximum DC Blocking Voltage
2KBP005	50V	35V	50V
2KBP01	100V	70V	100V
2KBP02	200V	140V	200V
2KBP04	400V	280V	400V
2KBP06	600V	420V	600V
2KBP08	800V	560V	800V
2KBP10	1000V	700V	1000V

Electrical Characteristics @ 25 C Unless Otherwise Specified

Average Forward Current	$I_{F(AV)}$	2.0A	T _a = 50 [†] C		
Peak Forward Surge Current	I _{FSM}	60A	8.3ms, half sine		
Maximum Forward Voltage Drop Per Element	V _F	1.2V	I _F = 2.0A per		
Maximum DC Reverse Current At Rated DC Blocking Voltage	I _R	10σA 0.5mA	T _a = 25∀C T _a = 125∀C		

Notes: 1.High Temperature Solder Exemption Applied,See EU Directive Annex Notes 7

2.0 Amp Glass Passivated Bridge Rectifier 50 to 1000 Volts



DIMENSIONS						
	INCHES		MM			
DIM	MIN	MAX	MIN	MAX		
Α	.559	.60	14.22	15.24		
В	.42	.46	10.60	11.68		
С	.50		12.7			
D	.146	.153	3.70	3.90		
Е	.142	.161	3.60	4.10		
G	.046	.054	1.17	1.37		
Н	.028	.034	0.70	0.90		
ĺ	.561		14.25			

2KBP005~2KBP10



ZIBO MICRO COMMERCIAL COMPONENTS CORP.

FIG. 1 - DERATING CURVE OUTPUT RECTIFIED CURRENT 2.0 60 Hz AVERAGE FORWARD OUTPUT CURRENT, RESISTIVE OR INDUCTIVE LOAD 1.5 P.C.B. MOUNTED WITH 0.47 x 0.47 (12 x 12mm) COPPER PADS CAPACITIVE LOAD lpk/lav=5.0 lpk/lav=10 lpk/I_{AV}=20 (PER LEG) 0 L 20 40 60 80 100 120 140 160 170

FORWARD SURGE CURRENT PER LEG 60 T_J=150°C PEAK FORWARD SURGE CURRENT, AMPERES SINGLE SINE-WAVE (JEDEC Method) 50 40 30 20 10 1.0 CYCLE 0

FIG. 2 - MAXIMUM NON-REPETITIVE PEAK

10

NUMBER OF CYCLES AT 60 Hz

100

FIG. 3 - TYPICAL FORWARD CHARACTERISTICS PER LEG

AMBIENT TEMPERATURE, °C

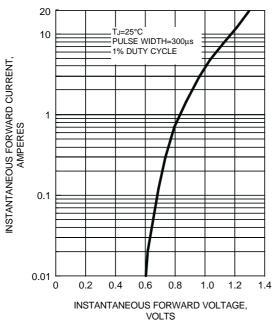


FIG. 4 - TYPICAL REVERSE LEAKAGE **CHARACTERISTICS PER LEG** 100

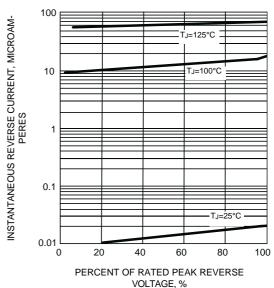
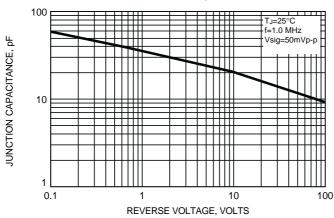


FIG. 5 - TYPICAL JUNCTION CAPACITANCE **PER LEG**





Ordering Information:

Device	Packing	
Part Number-BP	Bulk: 1Kpcs/Box	

Note: Adding "-HF" suffix for halogen free, eg. Part Number-BP-HF

LIFE SUPPORT

ZBMCC's products are not authorized for use as critical components in life support devices or systems without the express written approval of ZiBo Micro Commercial Components Corp.

CUSTOMER AWARENESS

Counterfeiting of semiconductor parts is a growing problem in the industry. ZiBo Micro Commercial Components Corp. is taking strong measures to protect ourselves and our customers from the proliferation of counterfeit parts. ZBMCC strongly encourages customers to purchase ZBMCC parts either directly from ZBMCC or from Authorized ZBMCC Distributors who are listed by country on our web page cited below. Products customers buy either from ZBMCC directly or from Authorized ZBMCC Distributors are genuineparts, have full traceability, meet ZBMCC's quality standards for handling and storage. ZBMCC will not provide any warranty coverage or other assistance for parts bought from Unauthorized Sources. ZBMCC is committed to combat this global problem and encourage our customers to do their part in stopping this practice by buying direct or from authorized distributors.