

TAI-SAW TECHNOLOGY CO., LTD. No. 3, Industrial 2nd Rd., Ping-Chen Industrial District, Townson 224 Townson R O C

Taoyuan, 324, Taiwan, R.O.C. TEL: 886-3-4690038 FAX: 886-3-4697532

E-mail: tstsales@mail.taisaw.com Web: www.taisaw.com

Product Specifications Approval Sheet

Product Description: C	rystal Unit SMD 2.0	0x1.6 37.4MHz	
TST Part No.: TZ29010	C		
Customer Part No.:			
Customer signature req	uired		
Company:			
Division:			
Approved by :			
Date:			
Checked by:	Chia Haur Rau	CH	
Approved by:	Kelly Huang	Kelly Huang	
Date:	04/26/2021		

- 1. Customer signed back is required before TST can proceed with sample build and receive orders.
- 2. Orders received without customer signed back will be regarded as agreement on the specifications.
- 3. Any specifications changes must be approved upon by both parties and a new revision of specifications shall be released to reflect the changes.



TAI-SAW TECHNOLOGY CO., LTD. Crystal Unit SMD 2.0x1.6 37.4MHz

MODEL NO.: TZ2901C REV. NO.: 4

Revise:

Rev.	Rev. Page	Rev. Account	Date	Ref. No.	Revised by
1	N/A	Initial release	04/17/18'	N/A	Chia Haur Rau
2	3	Storage Temperature Range	05/04/18'	ECN-201800205	Chia Haur Rau
		change to -40°C to +125°C			
3	8	Renew reliability specitications	05/06/19'	ECN-201900214	Chia Haur Rau
4	3,4	ESR change to 60ohm max and	04/26/21'	ECN-202100206	Chia Haur Rau
		Nominal Drive Level change to			
		200uW max, Renew marking			
		rule.			



MODEL NO.: TZ2901C REV. NO.: 4

Features:

- Surface Mount Hermetic Package
- Excellent Reliability Performance
- Good Frequency Perturbation and Stability over temperature
- Ultra Miniature Package
- AEC-Q200 compliance
- Moisture Sensitivity Level (MSL): Level-1



Description and Applications:

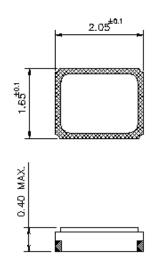
Surface mount 2.0mmx1.6mm crystal unit for use in wireless communications devices, especially for a need of ultra miniature package for mobility.

Electrical Specifications:

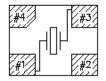
TZ2901C	Specification
Nominal Frequency	37.400000 MHz
Mode of Oscillation	Fundamental
Storage Temperature Range	-40°C to +125°C
Operating Temperature Range	-40°C to +85°C
Frequency Stability over Operating Temperature Range	+/-13 ppm (referred to the value at 25°C)
Frequency Make Tolerance (FL)	+/-7 ppm @ 25°C +/- 3°C
Equivalent Series Resistance (ESR)	60 Ω max
Nominal Drive Level	75uW typical and 200uW max
Shunt Capacitance (Co)	3.0 pF max
Load Capacitance (CL)	8 pF
Aging	+/-2ppm/year
Insulation Resistance	500 MΩ min./DC 100V
Marking	Laser Marking
Unit Weight	5.7mg+/-0.5mg

TST DCC
Release document

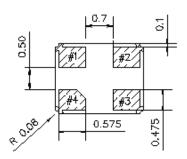
Mechanical Dimensions (mm): Base





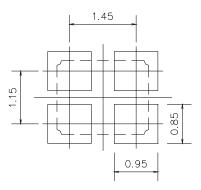


[NOTE] #2, #4 is connected with a metal cover



	Pin Connection
#1 pin	IN/OUT
#2 pin	GND
#3 pin	IN/OUT
#4 pin	GND

Recommended Land Pattern: (unit: mm)

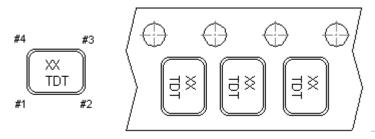


Recommended Land Pattren

Marking:

Line 1: XX; Frequency (37)

Line 2: T; Traceable Code + D; date Code of Year/Month+ T; Traceability code (1 or no letter)



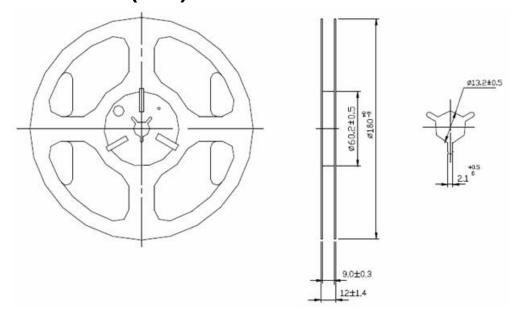
TAI-SAW TECHNOLOGY CO., LTD.

TST DCCRelease document

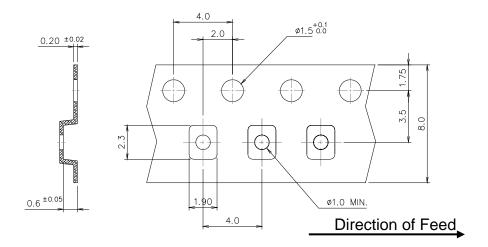
Date Code Table: Year/Month

Year/Month	1	2	3	4	5	6	7	8	9	10	11	12
2009	n	р	q	r	S	t	u	٧	W	х	у	z
2010	Α	В	С	D	Е	F	G	Н	J	K	L	М
2011	N	Р	Q	R	S	Т	U	٧	W	Х	Υ	Z
2012	а	b	С	đ	Ф	f	g	h	·	j	k	m
2013	n	р	q	r	s	t	u	٧	w	х	у	z
2014	Α	В	С	D	Е	F	G	Н	J	K	L	М
2015	N	Р	Q	R	S	Т	U	٧	W	Х	Υ	Z
2016	а	b	С	d	е	f	g	h	i	j	k	m
2017	n	р	q	r	s	t	u	٧	W	х	у	Z
2018	Α	В	С	D	Е	F	G	Н	J	K	L	М
2019	N	Р	Q	R	S	Т	U	٧	W	Х	Υ	Z
2020	а	b	С	d	е	f	g	h	i	j	k	m
2021	n	р	q	r	s	t	u	٧	W	х	у	Z

Reel Dimensions (mm):



Tape Dimensions (mm):

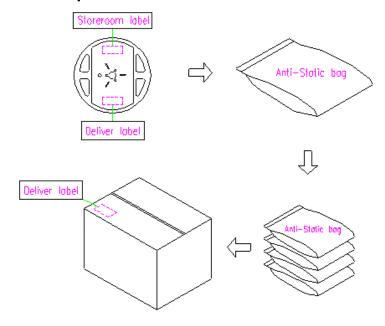


[NOTE]:

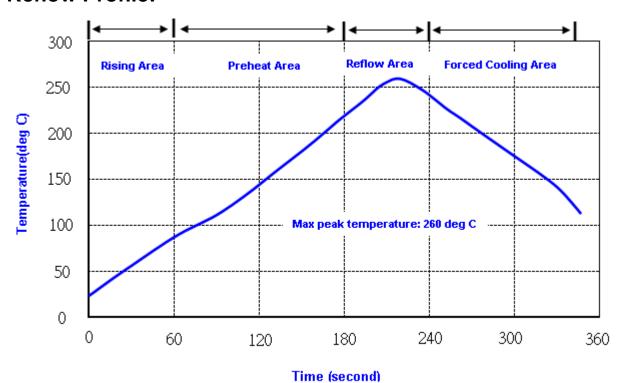
- 1. Unless otherwise specified tolerance on dimension +/-0.1 mm.
- 2. Material: conductive polystyrene with color black.
- 3. 10 pitch cumulative tolerance +/-0.2 mm.

Packing Quantity/Packing:

3K pcs maximum per reel



Reflow Profile:



Note: 1.Max peak temperature: 260+/-5 deg C; Time: 10+/-2 sec

2. Temperature: 217+/-5 deg C; Time: 90~100 sec

Reliability Specitication	ons (AEC-Q200)		1
Test name	Test process / method	Acceptance criteria	Reference standard
Mechanical charac	cteristics		
resistance to	Temp./ Duration: 265°C // Osec	After test with following condition ,specimens would be kept	EIAJED-4701
Soldering heat	Total time : 4min.(IR-reflow)	at room temperature for 2 hour , and the specimens shall	-300(301)M(II)
(IR reflow)	3 times	meet the electrical specifications, external visual inspection	
		(Fs±2ppm, Rs±5 Ohm)	
Vibration	Total peak amplitude : 1.5mm	The specimens shall meet the electrical specifications	MIL-STD 202G
	Vibration frequency : 10 to 2000 Hz	(Fs±3ppm, Rs±5 Ohm)	method 204
	Sweep period : 20 minute		
	Vibration directions : 3 mutually perpendicular		
	Duration : 2 hr / direc.		
Mechanical	directions : 3 impacts per axis	The specimens shall meet the electrical specifications, external	MIL-STD 202G
Shock	Acceleration : 1500g/s, +20/-0 %	visual inspection	method 213
	Duration : 0.3 ms (total 18 shocks)	(Fs±3ppm, Rs±5 Ohm)	
	Waveform : Half-sine		
Solderability	Solder Temperature: 245±5°C	95% or more of the immered surface shall be covered with	J-STD-002
	Duration time: 5±0.5 seconds.	solder.(use 10~20X magnification)	
		(Fs±3ppm, Rs±5 Ohm)	
Board Flex	60sec minimum holding time.	After testing, specimens would be kept at room temperature for	MIL-STD 202G
	deflection 3mm	2 hour , and the specimens shall meet the electrical	method 108A
		specifications (Fs±3ppm, Rs±5 Ohm)	
Terminal Strength	1.8kg, 60+1 second,	After testing, specimens would be kept at room temperature for	MIL-STD 202G
(SMD)	Check by microscope	2 hour , and the specimens shall meet the electrical	method 108A
		specifications (Fs±3ppm, Rs±5 Ohm)	
Thermal Shock	Heat cycle conditions	After testing , specimens would be kept at room temperature for	MIL-STD 883G
	-55 ℃ (30min) ←→ 125 ℃ (30min)	2 hour , and the specimens shall meet the electrical	method 1010.8
	* cycle time : 1000 times	specifications, external visual inspection	
		(Fs±3ppm, Rs±5 Ohm)	
Humidity test	Temperature : 85 °C	After testing , specimens shall be conditioned at room ambient	MIL-STD 202G
Bias 5V	Relative humidity: 85%	conditions for not less than 1 hour, and the specimens shall	method 103
	Duration : 1000 hours	meet the electrical specifications	
		(Fs±3ppm, Rs±5 Ohm)	
Dry heat	Temperature : 125 ± 2 °C	After testing , specimens would be kept at room temperature for	MIL-STD 202G
(Aging test)	Duration : 1000 hours	2 hour , and the specimens shall meet the electrical	method 108A
		specifications	
		(Fs±3ppm, Rs±5 Ohm)	
Dry heat	Temperature : 125 ± 2 °C	After testing , specimens would be kept at room temperature for	MIL-STD 202G
(Aging test)	Duration : 1000 hours	2 hour , and the specimens shall meet the electrical	method 108A
Bias 5V		specifications	
		(Fs±3ppm, Rs±5 Ohm)	
PCT test	Pressure: 2.06kg/cm²(2.03*10 ⁵ pa)	After testing, specimens shall be conditioned at room ambient conditions for not	EIAJED-4701-3
	Temperature : 121 ± 2 °C	less than 0.5 hour, and the specimens shall meet the fine leak and gross leak test	B-123A
	Relative humidity: 100±10%	(Fs±3ppm, Rs±5 Ohm)	
	Duration: 24 hours		
Operating Temperature	Temp./ Duration : -40~105°C	Parametrically test per lot and sample size requirements, summary	User Spec
	Duration : +/-13 ppm	to show Min, Max Mean and standard deviation at room as well as min	
		and max operating temperature	
		(deltaF/F=+/-13ppm reference to 25C)	