

SB1020FCT - SB10100FCT

10A DUAL SCHOTTKY BARRIER RECTIFIER



Features

- Schottky Barrier Chip
- Guard Ring for Transient Protection
- Low Forward Voltage Drop
- Low Power Loss, High Efficiency
- High Surge Current Capability
- Epoxy Meets UL 94V-0 Classification
- Ideally Suited for Use in High Frequency SMPS, Inverters and As Free Wheeling Diodes

Mechanical Data

• Case: ITO-220, Full Molded Plastic

Terminals: Plated Leads Solderable per

MIL-STD-202, Method 208

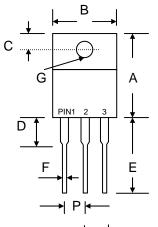
Polarity: See Diagram

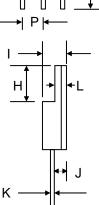
Weight: 1.9 grams (approx.)

Mounting Position: Any

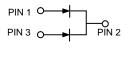
Mounting Torque: 0.6 N.m Max.

Lead Free: For RoHS / Lead Free Version,
Add "-LF" Suffix to Part Number, See Page 4





ITO-220						
Dim	Min	Max				
Α	14.60	15.40				
В	9.70	10.30				
С	2.55	2.85				
D	ı	4.16				
E	13.00	13.80				
F	0.50	0.75				
G	3.00 Ø	3.50 Ø				
Н	6.30	6.90				
ı	4.20	4.80				
J	2.50	2.90				
K	0.50	0.75				
L	2.60	3.30				
Р	2.29	2.79				
All Dimensions in mm						



Maximum Ratings and Electrical Characteristics @TA=25°C unless otherwise specified

Single Phase, half wave, 60Hz, resistive or inductive load. For capacitive load, derate current by 20%.

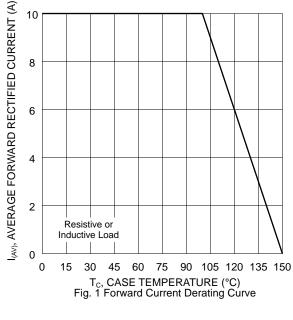
Characteristic	Symbol	SB 1020FCT	SB 1030FCT	SB 1040FCT	SB 1045FCT	SB 1050FCT	SB 1060FCT	SB 1080FCT	SB 10100FCT	Unit
Peak Repetitive Reverse Voltage Working Peak Reverse Voltage DC Blocking Voltage	VRRM VRWM VR	20	30	40	45	50	60	80	100	V
RMS Reverse Voltage	VR(RMS)	14	21	28	32	35	42	56	70	V
Average Rectified Output Current Total Device @T _C = 100°C Per Diode	lo	10 5.0						Α		
Non-Repetitive Peak Forward Surge Current 8.3ms Single Half Sine-Wave Superimposed on Rated Load (JEDEC Method)	IFSM	150							Α	
Forward Voltage per diode @I _F = 5.0A	VFM		0.	55		0.	75	0.8	85	V
Peak Reverse Current $@T_J = 25^{\circ}C$ At Rated DC Blocking Voltage $@T_J = 100^{\circ}C$	IRM	0.2 20					mA			
Typical Junction Capacitance (Note 1)	Cı	450 350					pF			
Thermal Resistance Junction to Ambient per diode Thermal Resistance Junction to Case per diode	R JA R JC	62 4.0							°C/W	
RMS Isolation Voltage, t = 1 min	Viso	1500						V		
Operating and Storage Temperature Range	TJ, TSTG	-55 to +150						°C		

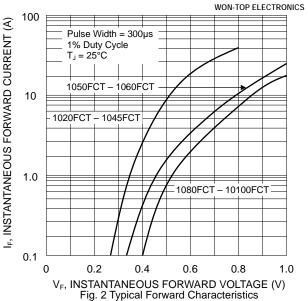
Note: 1. Measured at 1.0 MHz and applied reverse voltage of 4.0V D.C.

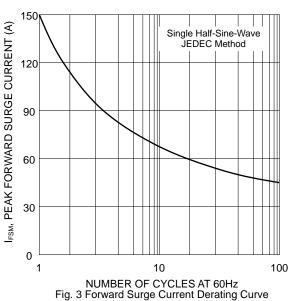
© Won-Top Electronics Co., Ltd. Revision: September, 2012

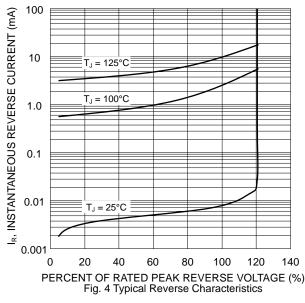
SB1020FCT – SB10100FCT

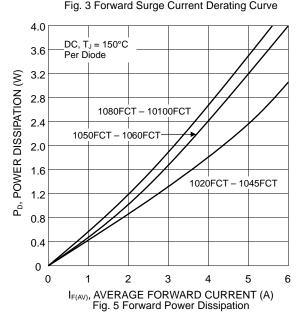


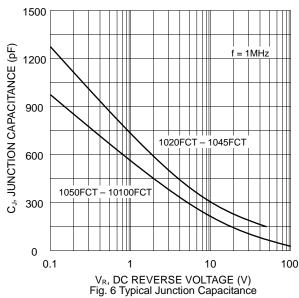














MARKING INFORMATION



SB10xxFCT = Device Number

XX = 20, 30, 40, 45, 50, 60, 80 or 100

Polarity = As Marked on Body

PACKAGING INFORMATION

BULK

Tube Size L x W x H (mm)	Quantity (PCS)	Inner Box Size L x W x H (mm)	Quantity (PCS)	Carton Size L x W x H (mm)	Quantity (PCS)	Approx. Gross Weight (KG)
525 x 31 x 6	50	555 x 145 x 95	2,000	572 x 306 x 218	8,000	19.0

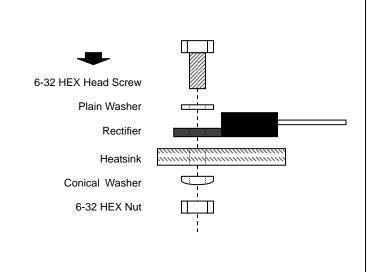
Note: 1. Anti-static tube, water clear color.

RECOMMENDED SCREW MOUNTING ARRANGEMENT

The full molded plastic package affords a major reduction of hardware as compared to a standard TO-220 package. However, precautions should be made in mounting procedure.

A conical washer should be used to apply proper force to the device. Screw should not be tightened with any type of air-forced torque or equipment that may cause crack on device package.

A layer of thermal grease or thermal pad in the interface will be considerably helpful for heat dissipation.



© Won-Top Electronics Co., Ltd. Revision: September, 2012



ORDERING INFORMATION

Product No.	Package Type	Shipping Quantity
SB1020FCT	ITO-220	50 Units/Tube
SB1030FCT	ITO-220	50 Units/Tube
SB1040FCT	ITO-220	50 Units/Tube
SB1045FCT	ITO-220	50 Units/Tube
SB1050FCT	ITO-220	50 Units/Tube
SB1060FCT	ITO-220	50 Units/Tube
SB1080FCT	ITO-220	50 Units/Tube
SB10100FCT	ITO-220	50 Units/Tube

- Shipping quantity given is for minimum packing quantity only. For minimum order quantity, please consult the Sales Department.
- To order RoHS / Lead Free version (with Lead Free finish), add "-LF" suffix to part number above. For example, SB1020FCT-LF.

WON-TOP ELECTRONICS and are registered trademarks of Won-Top Electronics Co., Ltd (WTE). WTE has checked all information carefully and believes it to be correct and accurate. However, WTE cannot assume any responsibility for inaccuracies. Furthermore, this information does not give the purchaser of semiconductor devices any license under patent rights to manufacturer. WTE reserves the right to change any or all information herein without further notice.

WARNING: DO NOT USE IN LIFE SUPPORT EQUIPMENT. WTE power semiconductor products are not authorized for use as critical components in life support devices or systems without the express written approval.

Won-Top Electronics Co., Ltd. No. 44 Yu Kang North 3rd Road,

Chine Chen Dist., Kaohsiung 806, Taiwan **Phone:** 886-7-822-5408 or 886-7-822-5410

Fax: 886-7-822-5417 Email: sales@wontop.com Internet: http://www.wontop.com

We power your everyday.