

TAI-SAW TECHNOLOGY CO., LTD.

No. 3, Industrial 2nd Rd., Ping-Chen Industrial District, Taoyuan, 324, Taiwan, R.O.C. TEL: 886-3-4690038 FAX: 886-3-4697532

E-mail: tstsales@mail.taisaw.com Web: www.taisaw.com

Product Specifications Approval Sheet

| Product Description: Crystal Unit SMD 2.5x2.0 40.00MHz | | | | | |
|--|-------------|-------------|--|--|--|
| TST Part No.: TZ348 | 31B | | | | |
| Customer Part No.:_ | | | | | |
| | | | | | |
| Customer signature r | equired | | | | |
| Company: | | | | | |
| Division: | | | | | |
| Approved by : | | | | | |
| Date: | | | | | |
| | | 4-1 | | | |
| Checked by: | Yifan Chen | Udan | | | |
| Approved by: | Kelly Huang | Kelly Huang | | | |
| Nate: | 05/20/2019 | 7 | | | |

- 1. Customer signed back is required before TST can proceed with sample build and receive orders.
- 2. Orders received without customer signed back will be regarded as agreement on the specifications.
- 3. Any specifications changes must be approved upon by both parties and a new revision of specifications shall be released to reflect the changes.



TAI-SAW TECHNOLOGY CO., LTD. Crystal Unit SMD 2.5x2.0 40.00MHz

REV. NO.: 1 MODEL NO.: TZ3481B

Revise:

| Rev. | Rev. Page | Rev. Account | Date | Ref. No. | Revised by |
|------|-----------|-----------------|-----------|----------|------------|
| 1 | N/A | Initial release | 05/20/19' | N/A | Yifan Chen |
| | | | | | |
| | | | | | |
| | | | | | |
| | | | | | |
| | | | | | |
| | | | | | |
| | | | | | |
| | | | | | |
| | | | | | |
| | | | | | |
| | | | | | |
| | | | | | |
| | | | | | |
| | | | | | |
| | | | | | |
| | | | | | |
| | | | | | |
| | | | | | |



MODEL NO.: TZ3481B REV. NO.: 1

Features:

- Surface Mount Hermetic Package
- Excellent Reliability Performance
- Good Frequency Perturbation and Stability over temperature
- Ultra Miniature Package
- Moisture Sensitivity Level (MSL): Level-1



Description and Applications:

Surface mount 2.5mmx2.0mm crystal unit for use in wireless communications devices, especially for a need of ultra miniature package for mobility.

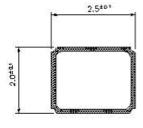
Electrical Specifications:

| TZ3481B | Specification |
|--|---|
| Nominal Frequency | 40.000000 MHz |
| Mode of Oscillation | Fundamental |
| Storage Temperature Range | -40°C to +125°C |
| Operating Temperature Range | -40°C to +105°C |
| Frequency Stability over Operating Temperature Range | +/-12 ppm (referred to the value at 25°C) -40°C to +85°C +/-15 ppm (referred to the value at 25°C) -40°C to +100°C +/-20 ppm (referred to the value at 25°C) +100°C to +105°C |
| Frequency Make Tolerance (FL) | +/-5 ppm @ 25°C +/- 3°C |
| Equivalent Series Resistance (ESR) | 20 Ω max |
| Nominal Drive Level | 10uW typical and 350uW max |
| Shunt Capacitance (Co) | 3.0 pF max |
| Load Capacitance (CL) | 12 pF |
| Aging | +/-2ppm/year |
| Insulation Resistance | 500 MΩ min./DC 100V |
| Marking | Laser Marking |
| Unit Weight | 9.5 +/-0.5mg |

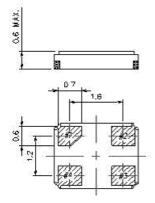
TST DCC Release document

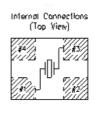
Mechanical Dimensions (mm):

Base

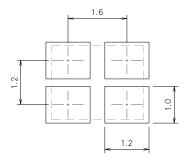


| | Pin Connection |
|--------|----------------|
| #1 pin | IN/OUT |
| #2 pin | GND |
| #3 pin | IN/OUT |
| #4 pin | GND |





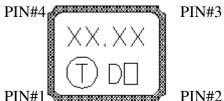
Recommended Land Pattern: (unit: mm)



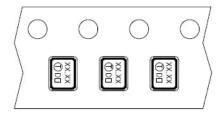
Marking:

Line 1: Frequency (40.00)

Line 2: TST Logo + Date Code + Product Code (is TST internal tracking code, could be a~z and A~Z, 1 or 2 letters, underline or no underline)



PIN#3



The inner vision of PIN#1,PIN#4 side is XTAL blank mounting pad.

Date Code Table

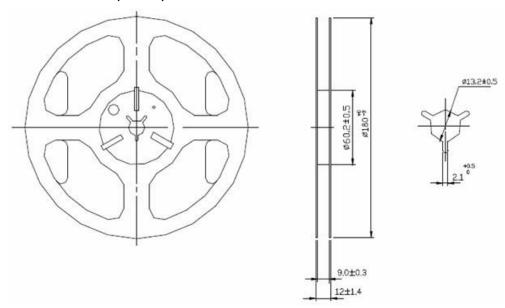
| WK01 | WK02 | WK03 | WK04 | WK05 | WK06 | WK07 | WK08 | WK09 | WK10 | WK11 | WK12 | WK13 |
|------|------|------|------|------|------|------|------|------|------|------|------|------|
| Α | В | С | D | Е | F | G | Н | I | J | K | L | М |
| WK14 | WK15 | WK16 | WK17 | WK18 | WK19 | WK20 | WK21 | WK22 | WK23 | WK24 | WK25 | WK26 |
| N | 0 | Р | Q | R | S | Т | U | V | W | Х | Υ | Z |
| WK27 | WK28 | WK29 | WK30 | WK31 | WK32 | WK33 | WK34 | WK35 | WK36 | WK37 | WK38 | WK39 |
| а | b | С | d | е | f | g | h | i | j | k | I | m |
| WK40 | WK41 | WK42 | WK43 | WK44 | WK45 | WK46 | WK47 | WK48 | WK49 | WK50 | WK51 | WK52 |
| n | 0 | р | a | r | s | t | u | v | w | х | V | Zaz |

TST DCC Release document

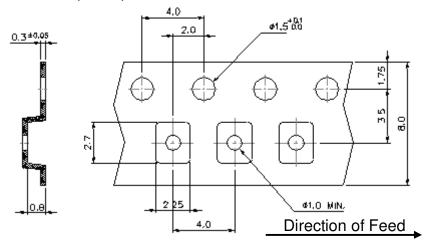
Product Code Table: (Under line With Even Year and Odd Year for Nothing)

| | Product Code | | | | | |
|------|--------------|------|------|------|------|--|
| 2013 | 2015 | 2017 | 2019 | 2021 | 2023 | |
| 2014 | 2016 | 2018 | 2020 | 2022 | 2024 | |

Reel Dimensions (mm):



Tape Dimensions (mm):

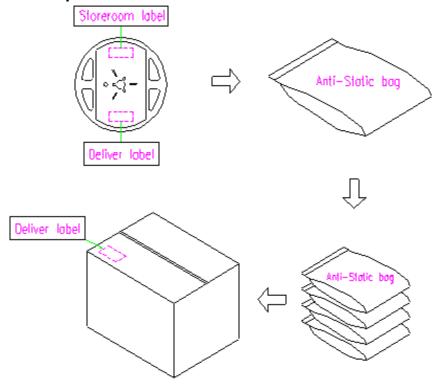


[NOTE]:

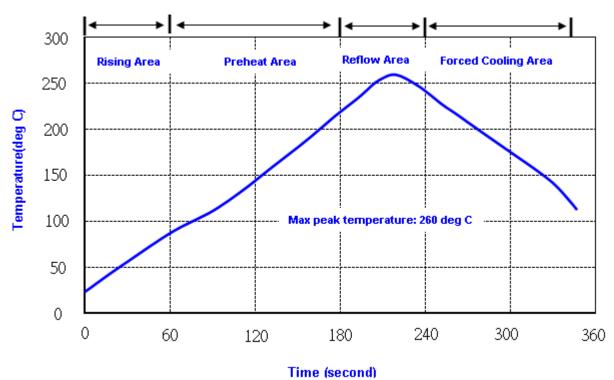
- 1. Unless otherwise specified tolerance on dimension +/-0.1 mm.
- 2. Material: conductive polystyrene with color black.
- 3. 10 pitch cumulative tolerance +/-0.2 mm.

Packing Quantity/Packing:

3K pcs maximum per reel



Reflow Profile:



Note: 1.Max peak temperature: 260+/-5 deg C; Time: 10+/-2 sec

2. Temperature: 217+/-5 deg C; Time: 90~100 sec

TST DCC Release document

Reliability Specifications

| Test name | Test process / method | Reference standard | | | | |
|--|---|-------------------------------|--|--|--|--|
| Mechanical characteristics | | | | | | |
| resistance to Soldering heat (IR reflow) | Temp./ Duration: 265°C/10sec ×2 times Total time: 4min.(IR-reflow) | =300(301)M(II) | | | | |
| Vibration | Total peak amplitude: 1.5mm Vibration frequency: 10 to 2000 Hz Sweep period: 20 minute Vibration directions: 3 mutually perpendicular Duration: 2 hr / direc. | MIL-STD 202G method 204 | | | | |
| Mechanical Shock | directions: 3 impacts per axis Acceleration: 3000g's, +20/-0% Duration: 0.3 ms (total 18 shocks) Waveform: Half-sine | MIL-STD 202G method 213 | | | | |
| Solderability | Solder Temperature:265±5 ℃ Duration time: 5±0.5 seconds. | J-STD-002 | | | | |
| Environmental | characteristics | | | | | |
| Thermal Shock | Heat cycle conditions -40 $^{\circ}$ C (30min) \longleftrightarrow 85 $^{\circ}$ C (30min) * cycle time : 10 times | MIL-STD 883G method 1010.8 | | | | |
| Humidity test | Temperature : 85 ± 2 ℃ Relative humidity : 85% Duration : 96 hours | MIL-STD 202G method 103 | | | | |
| Dry heat (Aging test) | Temperature : 125 ± 2 ℃ Duration : 168 hours | MIL-STD 202G method 108A | | | | |
| Cold resistance (Low Temp Storage) | Temperature :-40 ± 2 °C Duration : 96 hours | IEC 60068-2-1 | | | | |