

SB570 thru SB5B0

Schottky barrier Rectifier Reverse Voltage 70-100V Forward Current 5.0A

Features

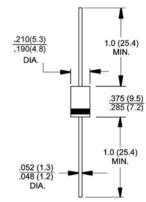
- Plastic package has Underwriters Laboratory Flammability Classification 94V-0
- Low power loss, high efficiency
- For use in low voltage high frequency inverters, free wheeling, and polarity protection applications
- ◆ Guardring for overvoltage protection



DO-201AD

Mechanical Data

- ◆ Case: JEDEC DO-201AD molded plastic body
- ◆ Terminals: Plated axial leads, solderable per MIL-STD-750, Method 2026
 High temperature soldering guaranteed: 250°C/10 seconds 0.375" (9.5mm) lead length, 5lbs (2.3kg) tension
- ◆ Polarity: Color band denotes cathode end
- ♦ Mounting Position: Any
- ◆ Weight: 0.041 ounce, 1.15 grams



Dimensions in inches and (millimeters)

Absolute Maximum Ratings T_A=25°C unless otherwise noted)

Parameter	Symbol	SB570	SB580	SB590	SB5B0	Unit
Maximum repetitive peak reverse voltage	V _{RRM}	70	80	90	100	Volts
Maximum RMS voltage	V _{RMS}	49	56	63	70	Volts
Maximum DC blocking voltage	V _{DC}	70	80	90	100	Volts
Maximum average forward rectified current .375"(9.5mm) lead lengths(See Fig.1)	IF _(AV)	5.0				Amp
Peak forward surge current 8.3ms single half sine-wave superimposed on rates load	I _{FSM}	150.0				Amps
Maximum instantaneous forward voltage at 5.0A DC	VF	0.79				Volts
Maximum DC reverse current at rated DC blocking voltage TA=25°C,TA=100°C	IR	0.5 50				mA
Typical thermal resistance	R _{eja} R _{eji}	25 8				°C/W
Operating junction temperature range	Tj	-55 to +150				°C
storage temperature range	T _{STG}		-55 to +150			

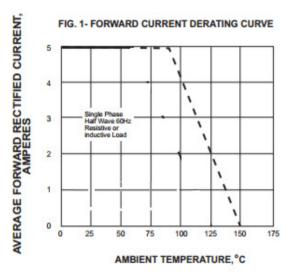


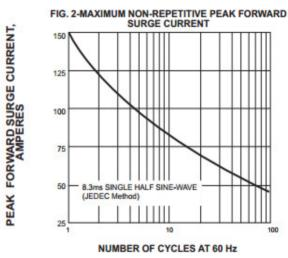
SB570 thru SB5B0

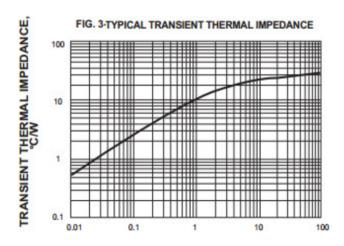
Schottky barrier Rectifier Reverse Voltage 70-100V Forward Current 5.0A

Typical Electrical Characteristic Curves

(TA = 25°C unless otherwise noted)







t, PULSE DURATION, sec.

www.goodarksemi.com 2/2 Doc.USSB570toSB580x2.0