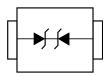


# PELB5VBC

# **ESD & Lightning Protector**

#### Description

Prisemi's PELB5VBC protects central office access and customer premise equipment against ESD and lightning on the telecom line and others. DO-214AA solid state protection devices protect telecommunications equipment such as modems, line cards, fax machines, and other CPE. The device is used to enable equipment to meet various regulatory requirements including IEC61000-4-2, IEC62000-4-5, GR 1089, ITU K.20, K.21 and K.45, IEC 60950, UL 60950, and TIA-968 (formerly known as FCC Part 68).



#### Feature

Compared to surge suppression using other technologies, PELB5VBC offer absolute surge protection regardless of the surge current available and the rate of applied voltage (dv/dt). PELB5VBC:

- ≻ Cannot be damaged by ESD and lightning
- ≻ Eliminate hysteresis and heat dissipation typically found with clamping devices
- ≻ Eliminate voltage overshoot caused by fast-rising transients
- Have low capacitance, making them ideal for high-speed transmission equipment  $\triangleright$

#### **Electrical Parameters**

| Parameter                 | Symbol           | Conditions                  | Min. | Тур. | Max. | Units |
|---------------------------|------------------|-----------------------------|------|------|------|-------|
| Reverse Stand-off Voltage | V <sub>RWM</sub> |                             |      |      | 5    | V     |
| Reverse Breakdown Voltage | V <sub>BR</sub>  | I <sub>t</sub> = 1mA        | 6.2  |      |      | V     |
| Reverse Leakage Current   | I <sub>R</sub>   | V <sub>RWM</sub> = 5V T=25℃ |      |      | 1    | μA    |
| Junction Capacitance      | Cj               | V <sub>R</sub> =2V f = 1MHz |      | 125  |      | pF    |
| Hold Current              | Ι <sub>Η</sub>   |                             |      | 50   |      | mA    |

#### **Surge Ratings I**PP I<sub>PP</sub> I<sub>PP</sub> **I**PP IPP IPP **I**TSM 10x1000 10x160 10x560 10x700 **Series** 8x20 µs 60 Hz 2x10 µs Amps/µs μs μs μs μs Amps Amps Amps Amps Amps Amps Amps С 500 400 250 150 200 100 30 500

#### **Thermal Considerations**

| Package<br>DO-214AA | Symbol                        | Parameter                                     | Value        | Unit |
|---------------------|-------------------------------|---|--------------|------|
|                     | TJ                            | Operating Junction<br>Temperature             | - 40 to +150 | °C   |
|                     | Ts                            | Storage<br>Temperature Range                  | - 65 to +150 | °C   |
|                     | R <sub>B</sub> J <sub>A</sub> | Thermal<br>Resistance:<br>Junction to Ambient | 90           | °C/W |

di/dt

# **ESD & Lightning Protector**

### PELB5VBC

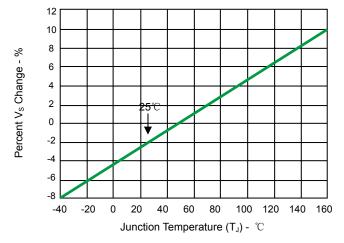


Fig 1.Normalized V<sub>S</sub> Change vs. Junction Temperature

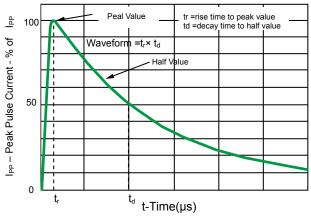
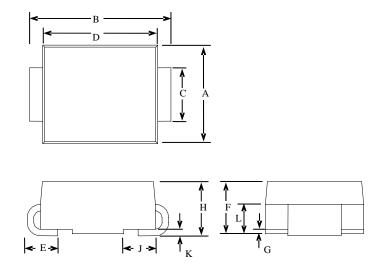
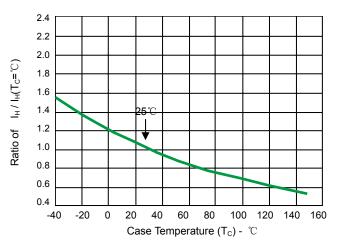
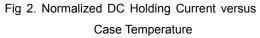


Fig 3.  $t_r~\times~t_d$  Pulse Wave-form

### Product dimension(DO-214AA/SMB)

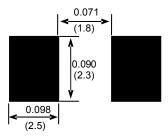






# **ESD & Lightning Protector**

# PELB5VBC



# DIMENSIONS ARE : INCHES (Millimeters)

| Dimension | Inches |       | Millimeters |      |  |
|-----------|--------|-------|-------------|------|--|
| Dimension | MIN    | MAX   | MIN         | MAX  |  |
| А         | 0.134  | 0.155 | 3.40        | 3.94 |  |
| В         | 0.205  | 0.220 | 5.21        | 5.59 |  |
| С         | 0.075  | 0.083 | 1.90        | 2.11 |  |
| D         | 0.166  | 0.185 | 4.22        | 4.70 |  |
| E         | 0.036  | 0.056 | 0.91        | 1.42 |  |
| F         | 0.073  | 0.087 | 1.85        | 2.10 |  |
| G         | 0.002  | 0.008 | 0.05        | 0.20 |  |
| Н         | 0.077  | 0.094 | 1.95        | 2.40 |  |
| J         | 0.043  | 0.053 | 1.09        | 1.35 |  |
| к         | 0.008  | 0.014 | 0.20        | 0.35 |  |
| L         | 0.039  | 0.049 | 0.99        | 1.24 |  |

## **Ordering information**

| Device   | Package      | Shipping           |  |
|----------|--------------|--------------------|--|
| PELB5VBC | SMB(Pb-Free) | 3000 / Tape & Reel |  |

#### **IMPORTANT NOTICE**

and **Prisemi** are registered trademarks of **Prisemi Electronics Co., Ltd** (Prisemi), Prisemi reserves the right to make changes without further notice to any products herein. Prisemi makes no warranty, representation or guarantee regarding the suitability of its products for any particular purpose, nor does Prisemi assume any liability arising out of the application or use of any product or circuit, and specifically disclaims any and all liability, including without limitation special, consequential or incidental damages. "Typical" parameters which may be provided in Prisemi data sheets and/or specifications can and do vary in different applications and actual performance may vary over time. All operating parameters, including "Typicals" must be validated for each customer application by customer's technical experts. Prisemi does not convey any license under its patent rights nor the rights of others. The products listed in this document are designed to be used with ordinary electronic equipment or devices, Should you intend to use these products with equipment or devices which require an extremely high level of reliability and the malfunction of with would directly endanger human life (such as medical instruments, aerospace machinery, nuclear-reactor controllers, fuel controllers and other safety devices), please be sure to consult with our sales representative in advance.

Website: http://www.prisemi.com For additional information, please contact your local Sales Representative. ©Copyright 2009, Prisemi Electronics Prisemi<sup>®</sup> is a registered trademark of Prisemi Electronics. All rights are reserved.