LITE ON SEMICONDUCTOR

SBL1630CT thru 1660CT

SCHOTTKY BARRIER RECTIFIERS

REVERSE VOLTAGE - **30** to **60** Volts FORWARD CURRENT - **16** Amperes

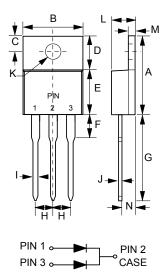
TO-220AB

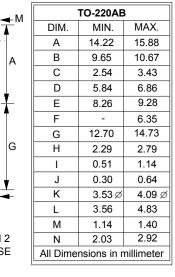
FEATURES

- Metal of silicon rectifier, majority carrier conducton
- Guard ring for transient protection
- Low power loss, high efficiency
- High current capability, low VF
- High surge capacity
- Plastic package has UL flammability classification 94V-0
- For use in low voltage, high frequency inverters, free whelling, and polarity protection applications
- IEC 61000-4-2, level 4 (ESD), >15KV (air)

MECHANICAL DATA

- Case : TO-220AB molded plastic
- Polarity : As marked on the body
- Weight : 0.08 ounces, 2.24 grams
- Mounting position : Any
- Max. mounting torque = 0.5 N.m (5.1 Kgf.cm)





MAXIMUM RATINGS AND ELECTRICAL CHARACTERISTICS

Ratings at 25° C ambient temperature unless otherwise specified.

CHARACTERISTICS	SYMBOL	SBL 1630CT	SBL 1635CT	SBL 1640CT	SBL 1645CT	SBL 1650CT	SBL 1660CT	UNIT
Maximum Recurrent Peak Reverse Voltage	VRRM	30	35	40	45	50	60	V
Maximum RMS Voltage	VRMS	21	24.5	28	31.5	35	42	V
Maximum DC Blocking Voltage	VDC	30	35	40	45	50	60	V
Maximum Average Forward Rectified Current (See Fig.1) @Tc=95°C	I(AV)	16						А
Peak Forward Surge Current 8.3ms single half sine-wave superimposed on rated load	IFSM	175						A
Maximum Forward Voltage at 8A DC (Note 1)	VF	0.55 0.7					.7	v
Maximum DC Reverse Current@TJ =25°Cat Rated DC Blocking Voltage@TJ =100°C	I IR	0.15 50						mA
Typical Junction Capacitance (Note 2)	CJ	350						pF
Typical Thermal Resistance (Note 3)	Rejc	2.5					°C/W	
Operating Temperature Range	TJ	-55 to +125						℃
Storage Temperature Range	Тѕтс	-55 to +150					°C	

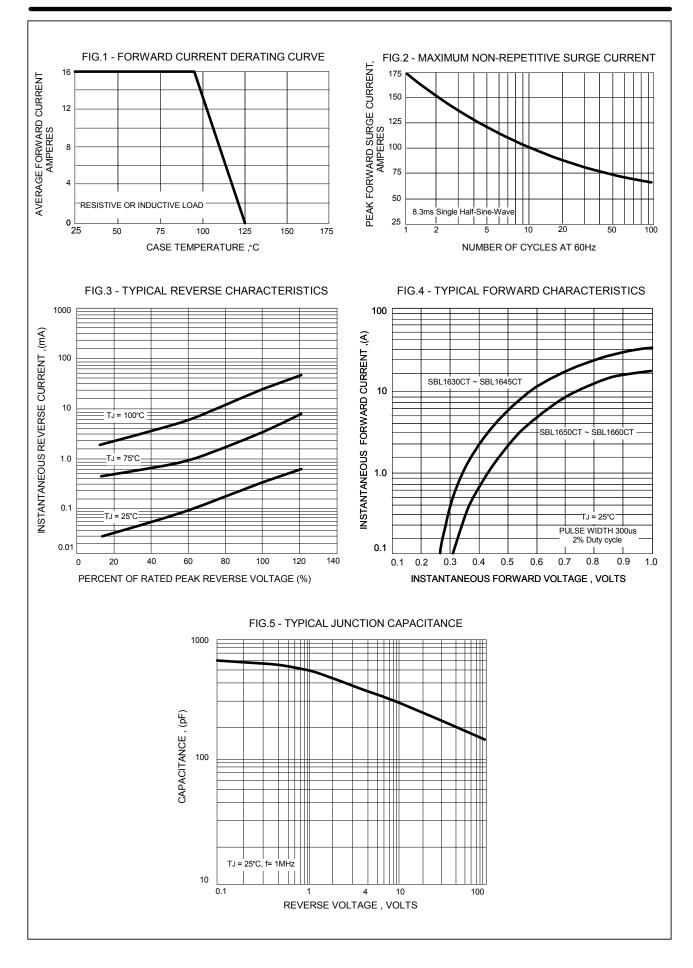
NOTES : 1. 300us Pulse Width, 2% Duty Cycle.

2. Measured at 1.0MHz and applied reverse voltage of 4.0V DC.

3. Thermal Resistance Junction to Case.

REV. 8, Jul-2012, KTHC03

RATING AND CHARACTERISTIC CURVES SBL1630CT thru SBL1660CT



LITEON



Important Notice and Disclaimer

LSC reserves the right to make changes to this document and its products and specifications at any time without notice. Customers should obtain and confirm the latest product information and specifications before final design, purchase or use.

LSC makes no warranty, representation or guarantee regarding the suitability of its products for any particular purpose, nor does LSC assume any liability for application assistance or customer product design. LSC does not warrant or accept any liability with products which are purchased or used for any unintended or unauthorized application.

No license is granted by implication or otherwise under any intellectual property rights of LSC.

LSC products are not authorized for use as critical components in life support devices or systems without express written approval of LSC.