Old Company Name in Catalogs and Other Documents

On April 1st, 2010, NEC Electronics Corporation merged with Renesas Technology Corporation, and Renesas Electronics Corporation took over all the business of both companies. Therefore, although the old company name remains in this document, it is a valid Renesas Electronics document. We appreciate your understanding.

Renesas Electronics website: http://www.renesas.com

April 1st, 2010 Renesas Electronics Corporation

Issued by: Renesas Electronics Corporation (http://www.renesas.com)

Send any inquiries to http://www.renesas.com/inquiry.



Notice

- 1. All information included in this document is current as of the date this document is issued. Such information, however, is subject to change without any prior notice. Before purchasing or using any Renesas Electronics products listed herein, please confirm the latest product information with a Renesas Electronics sales office. Also, please pay regular and careful attention to additional and different information to be disclosed by Renesas Electronics such as that disclosed through our website.
- Renesas Electronics does not assume any liability for infringement of patents, copyrights, or other intellectual property rights
 of third parties by or arising from the use of Renesas Electronics products or technical information described in this document.
 No license, express, implied or otherwise, is granted hereby under any patents, copyrights or other intellectual property rights
 of Renesas Electronics or others.
- 3. You should not alter, modify, copy, or otherwise misappropriate any Renesas Electronics product, whether in whole or in part.
- 4. Descriptions of circuits, software and other related information in this document are provided only to illustrate the operation of semiconductor products and application examples. You are fully responsible for the incorporation of these circuits, software, and information in the design of your equipment. Renesas Electronics assumes no responsibility for any losses incurred by you or third parties arising from the use of these circuits, software, or information.
- 5. When exporting the products or technology described in this document, you should comply with the applicable export control laws and regulations and follow the procedures required by such laws and regulations. You should not use Renesas Electronics products or the technology described in this document for any purpose relating to military applications or use by the military, including but not limited to the development of weapons of mass destruction. Renesas Electronics products and technology may not be used for or incorporated into any products or systems whose manufacture, use, or sale is prohibited under any applicable domestic or foreign laws or regulations.
- 6. Renesas Electronics has used reasonable care in preparing the information included in this document, but Renesas Electronics does not warrant that such information is error free. Renesas Electronics assumes no liability whatsoever for any damages incurred by you resulting from errors in or omissions from the information included herein.
- 7. Renesas Electronics products are classified according to the following three quality grades: "Standard", "High Quality", and "Specific". The recommended applications for each Renesas Electronics product depends on the product's quality grade, as indicated below. You must check the quality grade of each Renesas Electronics product before using it in a particular application. You may not use any Renesas Electronics product for any application categorized as "Specific" without the prior written consent of Renesas Electronics. Further, you may not use any Renesas Electronics product for any application for which it is not intended without the prior written consent of Renesas Electronics. Renesas Electronics shall not be in any way liable for any damages or losses incurred by you or third parties arising from the use of any Renesas Electronics product for an application categorized as "Specific" or for which the product is not intended where you have failed to obtain the prior written consent of Renesas Electronics. The quality grade of each Renesas Electronics product is "Standard" unless otherwise expressly specified in a Renesas Electronics data sheets or data books, etc.
 - "Standard": Computers; office equipment; communications equipment; test and measurement equipment; audio and visual equipment; home electronic appliances; machine tools; personal electronic equipment; and industrial robots.
 - "High Quality": Transportation equipment (automobiles, trains, ships, etc.); traffic control systems; anti-disaster systems; anti-crime systems; safety equipment; and medical equipment not specifically designed for life support.
 - "Specific": Aircraft; aerospace equipment; submersible repeaters; nuclear reactor control systems; medical equipment or systems for life support (e.g. artificial life support devices or systems), surgical implantations, or healthcare intervention (e.g. excision, etc.), and any other applications or purposes that pose a direct threat to human life.
- 8. You should use the Renesas Electronics products described in this document within the range specified by Renesas Electronics, especially with respect to the maximum rating, operating supply voltage range, movement power voltage range, heat radiation characteristics, installation and other product characteristics. Renesas Electronics shall have no liability for malfunctions or damages arising out of the use of Renesas Electronics products beyond such specified ranges.
- 9. Although Renesas Electronics endeavors to improve the quality and reliability of its products, semiconductor products have specific characteristics such as the occurrence of failure at a certain rate and malfunctions under certain use conditions. Further, Renesas Electronics products are not subject to radiation resistance design. Please be sure to implement safety measures to guard them against the possibility of physical injury, and injury or damage caused by fire in the event of the failure of a Renesas Electronics product, such as safety design for hardware and software including but not limited to redundancy, fire control and malfunction prevention, appropriate treatment for aging degradation or any other appropriate measures. Because the evaluation of microcomputer software alone is very difficult, please evaluate the safety of the final products or system manufactured by you.
- 10. Please contact a Renesas Electronics sales office for details as to environmental matters such as the environmental compatibility of each Renesas Electronics product. Please use Renesas Electronics products in compliance with all applicable laws and regulations that regulate the inclusion or use of controlled substances, including without limitation, the EU RoHS Directive. Renesas Electronics assumes no liability for damages or losses occurring as a result of your noncompliance with applicable laws and regulations.
- 11. This document may not be reproduced or duplicated, in any form, in whole or in part, without prior written consent of Renesas Electronics
- 12. Please contact a Renesas Electronics sales office if you have any questions regarding the information contained in this document or Renesas Electronics products, or if you have any other inquiries.
- (Note 1) "Renesas Electronics" as used in this document means Renesas Electronics Corporation and also includes its majority-owned subsidiaries.
- (Note 2) "Renesas Electronics product(s)" means any product developed or manufactured by or for Renesas Electronics.



HD74LV1GT04A

Inverter / CMOS Logic Level Shifter

REJ03D0117-0900 Rev.9.00 Mar 21, 2008

Description

The HD74LV1GT04A has an inverter in a 5 pin package. The input protection circuitry on this device allows over voltage tolerance on the input, allowing the device to be used as a logic–level translator from 3.0 V CMOS Logic to 5.0 V CMOS Logic or from 1.8 V CMOS logic to 3.0 V CMOS Logic while operating at the high-voltage power supply. Low voltage and high-speed operation is suitable for the battery powered products (e.g., notebook computers), and the low power consumption extends the battery life.

Features

- The basic gate function is lined up as Renesas uni logic series.
- Supplied on emboss taping for high-speed automatic mounting.
- TTL compatible input level.

Supply voltage range: 3.0 to 5.5 V

Operating temperature range: -40 to +85°C

• Logic-level translate function

3.0 V CMOS logic \rightarrow 5.0 V CMOS logic (@V_{CC} = 5.0 V)

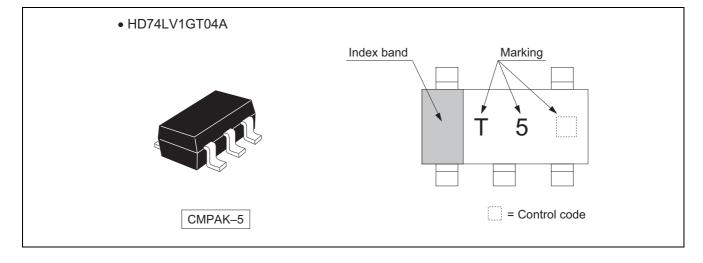
1.8 V or 2.5 V CMOS logic \rightarrow 3.3 V CMOS logic (@V_{CC} = 3.3 V)

- All inputs V_{IH} (Max.) = 5.5 V (@ V_{CC} = 0 V to 5.5 V)
 - All outputs V_0 (Max.) = 5.5 V (@ V_{CC} = 0 V)
- Output current ± 6 mA (@V_{CC} = 3.0 V to 3.6 V), ± 12 mA (@V_{CC} = 4.5 V to 5.5 V)
- All the logical input has hysteresis voltage for the slow transition.
- Ordering Information

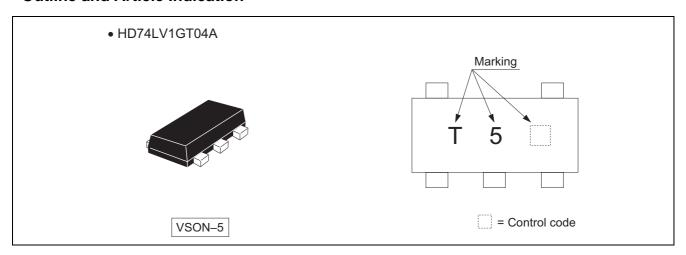
Part Name	Pookogo Typo	Package Code	Package	Taping Abbreviation	
Part Name Package Type		(Previous Code)	Abbreviation	(Quantity)	
HD74LV1GT04ACME	CMPAK-5 pin	PTSP0005ZC-A	СМ	E (3000 pcs/reel)	
TID74EV TGT04ACIVIE	CIVIFAN-5 PIII	(CMPAK-5V)	Civi	E (3000 pcs/reel)	
HD74LV1GT04AVSE	VCON F nin	PUSN0005KA-A	V6	F (2000 pag/roal)	
INDIALVIGIU4AVSE	VSON-5 pin	(TNP-5DV)	VS	E (3000 pcs/reel)	

Note: Please consult the sales office for the above package availability.

Outline and Article Indication



Outline and Article Indication

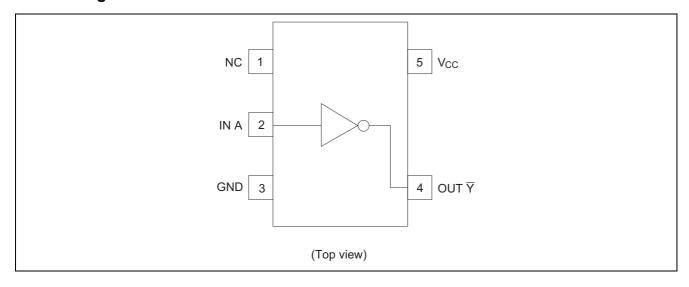


Function Table

Input A	Output \overline{Y}
Н	L
L	Н

H : High level L : Low level

Pin Arrangement



Absolute Maximum Ratings

Item	Symbol	Ratings	Unit	Test Conditions
Supply voltage range	V _{cc}	-0.5 to 7.0	V	
Input voltage range *1	Vı	-0.5 to 7.0	V	
Output voltage range *1, 2	\/	-0.5 to V _{CC} + 0.5	V	Output : H or L
Output voltage range	Vo	-0.5 to 7.0] v	V _{CC} : OFF
Input clamp current	I _{IK}	-20	mA	V ₁ < 0
Output clamp current	I _{OK}	±50	mA	$V_O < 0$ or $V_O > V_{CC}$
Continuous output current	I _O	±25	mA	$V_O = 0$ to V_{CC}
Continuous current through V _{CC} or GND	I _{CC} or I _{GND}	±50	mA	
Maximum power dissipation at Ta = 25°C (in still air) *3	P _T	200	mW	
Storage temperature	Tstg	-65 to 150	°C	

Notes:

- The absolute maximum ratings are values, which must not individually be exceeded, and furthermore no two of which may be realized at the same time.
- 1. The input and output voltage ratings may be exceeded if the input and output clamp-current ratings are observed.
- 2. This value is limited to 5.5 V maximum.
- 3. The maximum package power dissipation was calculated using a junction temperature of 150°C.

Recommended Operating Conditions

Item	Symbol	Min	Max	Unit	Conditions
Supply voltage range	V _{CC}	3.0	5.5	V	
Input voltage range	VI	0	5.5	V	
Output voltage range	Vo	0	V _{CC}	V	
	l _{OL}	_	6		$V_{CC} = 3.0 \text{ to } 3.6 \text{ V}$
Output ourrant		_	12	mA	$V_{CC} = 4.5 \text{ to } 5.5 \text{ V}$
Output current	Іон	_	-6	IIIA	$V_{CC} = 3.0 \text{ to } 3.6 \text{ V}$
		_	-12		V _{CC} = 4.5 to 5.5 V
Input transition rise or fall rate	Δt / Δν	0	100	ns / V	V _{CC} = 3.0 to 3.6 V
Input transition rise or fall rate		0	20	115 / V	V _{CC} = 4.5 to 5.5 V
Operating free-air temperature	Ta	-40	85	°C	

Note: Unused or floating inputs must be held high or low.

Electrical Characteristic

• $Ta = -40 \text{ to } 85^{\circ}\text{C}$

Item	Symbol	V _{CC} (V) *	Min	Тур	Max	Unit	Test condition
	V	3.0 to 3.6	1.5	_	_		
Input voltage	V _{IH}	4.5 to 5.5	2.0	_	_	V	
Input voltage	V	3.0 to 3.6	_	_	0.6	7 v	
	V _{IL}	4.5 to 5.5	_	_	0.8		
Hyotoropia voltago	V	3.3	_	0.10	_	V	$V_T^+ - V_T^-$
Hysteresis voltage	V _H	5.0	_	0.15	_	7 v	VT - VT
		Min to Max	V _{CC} -0.1	_	_		$I_{OH} = -50 \mu A$
	V _{OH}	3.0	2.48	_	_	1	$I_{OH} = -6 \text{ mA}$
Output valtage		4.5	3.8	_	_	V	I _{OH} = -12 mA
Output voltage	V _{OL}	Min to Max	_	_	0.1		$I_{OL} = 50 \mu A$
		3.0	_	_	0.44		I _{OL} = 6 mA
		4.5	_	_	0.55	1	I _{OL} = 12 mA
Input current	I _{IN}	0 to 5.5	_	_	±1	μΑ	V _{IN} = 5.5 V or GND
Quiescent	i,	5			10	^	$V_{IN} = V_{CC}$ or GND,
supply current	Icc	5.5			10	μΑ	$I_{O} = 0$
	ΔI_{CC}	5.5			1.5	mA	One input $V_{IN} = 3.4 \text{ V}$,
	Δicc	5.5			1.5	ША	other input V _{CC} or GND
Output leakage current	I _{OFF}	0	_	_	5	μΑ	V_{IN} or $V_O = 0$ to 5.5 V
Input capacitance	C _{IN}	5.0	_	3.0	_	pF	$V_{IN} = V_{CC}$ or GND

Note: For conditions shown as Min or Max, use the appropriate values under recommended operating conditions.

Switching Characteristics

• $V_{CC} = 3.3 \pm 0.3 \text{ V}$

Item	Symbol	Ta = 25°C			Ta = -40 to 85°C		Unit	Test	FROM	ТО
iteiii	Syllibol	Min	Тур	Max	Min	Max	Ollit	Conditions	(Input)	(Output)
Propagation	t _{PLH}	_	6.5	12.0	1.0	14.0	nc	$C_L = 15 pF$	A or B	⊽
delay time	t _{PHL}	_	11.0	15.0	1.0	17.0	ns	$C_L = 50 pF$	AUID	1

 $\bullet \quad V_{CC} = 5.0 \pm 0.5 \ V$

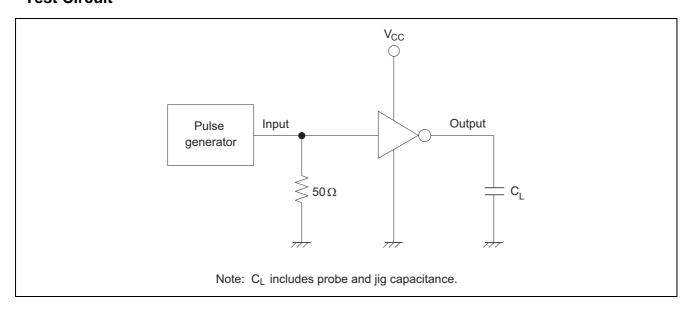
Item	Symbol	Ta = 25°C			Ta = -40 to 85°C		Unit	Test	FROM	ТО
item	Syllibol	Min	Тур	Max	Min	Max	Oilit	Conditions	(Input)	(Output)
Propagation	t _{PLH}	_	5.0	7.0	1.0	8.0	nc	$C_L = 15 pF$	۸	⊽
delay time	t _{PHL}	_	8.0	10.5	1.0	12.0	ns	$C_L = 50 \text{ pF}$	Α	ı

Operating Characteristics

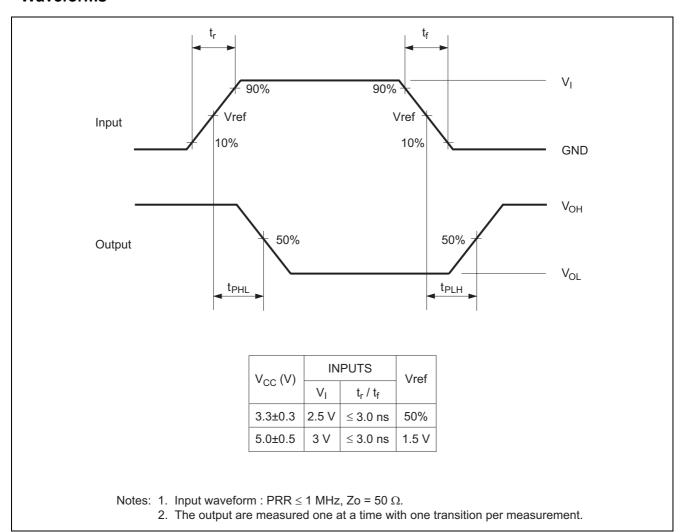
• $C_L = 50 \text{ pF}$

Item	Symbol V _{CC} (V)			Ta = 25°C			Test Conditions	
Item	Syllibol	ACC (A)	Min	Тур	Max	Unit	rest conditions	
Power dissipation capacitance	C _{PD}	5.0		10.0		pF	f = 10 MHz	

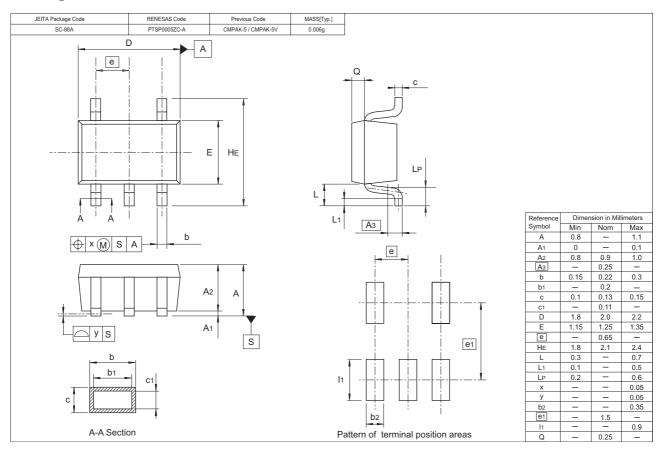
Test Circuit

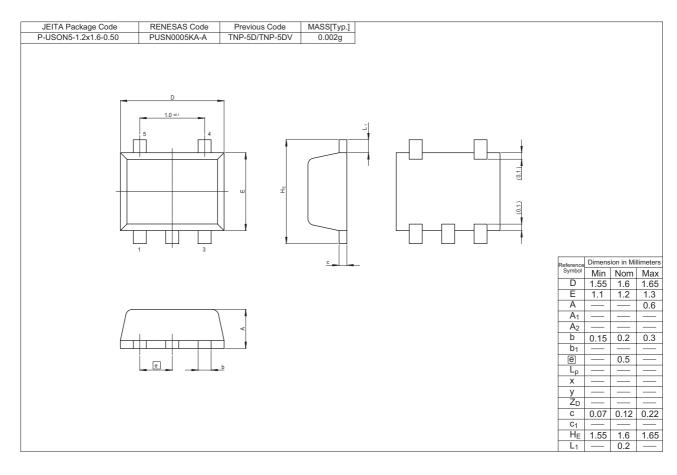


Waveforms



Package Dimensions





Renesas Technology Corp. sales Strategic Planning Div. Nippon Bldg., 2-6-2, Ohte-machi, Chiyoda-ku, Tokyo 100-0004, Japan

- Renesas lechnology Corp. Sales Strategic Planning Div. Nippon Bldg., 2-6-2, Ohte-machi, Chiyoda-ku, Tokyo 100-0004, Japan Notes:

 1. This document is provided for reference purposes only so that Renesas customers may select the appropriate Renesas products for their use. Renesas neither makes warrantes or representations with respect to the accuracy or completeness of the information in this document nor grants any license to any intellectual property girbs to any other rights of representations with respect to the information in this document in this document of the purpose of the respect to the information in this document in the product data, diagrams, charts, programs, algorithms, and application circuit examples.

 3. You should not use the products of the technology described in this document for the purpose of military use. When exporting the products or technology described herein, you should follow the applicable export control laws and regulations, and procedures required by such laws and results in the procedure of the description of the such and the procedure of the description of the such and the procedure of the description of the such and the procedure of the description of the such and the procedure of the description of the such and the procedure of the description of the such and the procedure of the description of the such and the procedure of the such and t



RENESAS SALES OFFICES

http://www.renesas.com

Refer to "http://www.renesas.com/en/network" for the latest and detailed information.

Renesas Technology America, Inc.

450 Holger Way, San Jose, CA 95134-1368, U.S.A Tel: <1> (408) 382-7500, Fax: <1> (408) 382-7501

Renesas Technology Europe Limited
Dukes Meadow, Millboard Road, Bourne End, Buckinghamshire, SL8 5FH, U.K.
Tel: <44> (1628) 585-100, Fax: <44> (1628) 585-900

Renesas Technology (Shanghai) Co., Ltd.
Unit 204, 205, AZIACenter, No.1233 Lujiazui Ring Rd, Pudong District, Shanghai, China 200120 Tel: <86> (21) 5877-1818, Fax: <86> (21) 6887-7858/7898

Renesas Technology Hong Kong Ltd.
7th Floor, North Tower, World Finance Centre, Harbour City, Canton Road, Tsimshatsui, Kowloon, Hong Kong Tel: <852> 2265-6688, Fax: <852> 2377-3473

Renesas Technology Taiwan Co., Ltd. 10th Floor, No.99, Fushing North Road, Taipei, Taiwan Tel: <886> (2) 2715-2888, Fax: <886> (2) 3518-3399

Renesas Technology Singapore Pte. Ltd.
1 Harbour Front Avenue, #06-10, Keppel Bay Tower, Singapore 098632 Tel: <65> 6213-0200, Fax: <65> 6278-8001

Renesas Technology Korea Co., Ltd. Kukje Center Bldg. 18th Fl., 191, 2-ka, Hangang-ro, Yongsan-ku, Seoul 140-702, Korea Tel: <82> (2) 796-3115, Fax: <82> (2) 796-2145

Renesas Technology Malaysia Sdn. Bhd
Unit 906, Block B, Menara Amcorp, Amcorp Trade Centre, No.18, Jln Persiaran Barat, 46050 Petaling Jaya, Selangor Darul Ehsan, Malaysia Tel: <603> 7955-9390, Fax: <603> 7955-9510