

200mW SOD-523 SURFACE MOUNT Very Small Outline Flat Lead Plastic Package Schottky Barrier Diode

Absolute Maximum Ratings $T_A = 25$ °C unless otherwise noted

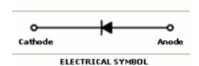
Symbol	Parameter	Parameter Value	
P _D	Power Dissipation	200	mW
T _{STG}	Storage Temperature Range	-55 to +125	°C
TJ	Operating Junction Temperature	+125	°C
V_{RM}	Peal Reverse Voltage	40	V
V_R	Reverse Voltage	30	V
I _F	Forward Current	30	mA
I _{FSM}	Non-Repetitive Peak Forward Current (at 8.3ms single half sine-wave)	200	mA

These ratings are limiting values above which the serviceability of the diode may be impaired.

Green Product



SOD-523 Flat Lead



Specification Features:

- Low Forward Voltage Drop
- Flat Lead SOD-523 Small Outline Plastic Package
- Extremely Small SOD-523 Package
- Surface Device Type Mounting
- RoHS Compliant
- Green EMC
- Matte Tin(Sn) Lead Finish
- Band Indicates Cathode

DEVICE MARKING CODES:

Device Type	Device Marking
TCRB751S-40	4B

Electrical Characteristics $T_A = 25$ °C unless otherwise noted

Symbol	Parameter	Test Condition	Limits		Unit
			Min	Max	Offic
B _V	Breakdown Voltage	I _R =10μA	30		Volts
I _R	Reverse Leakage Current	V _R =30V		0.5	μA
V _F	Forward Voltage	I _F =1mA		0.37	Volts

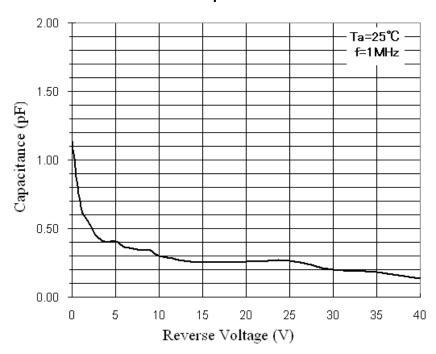
Number: DB-007

November 2012, Revision G

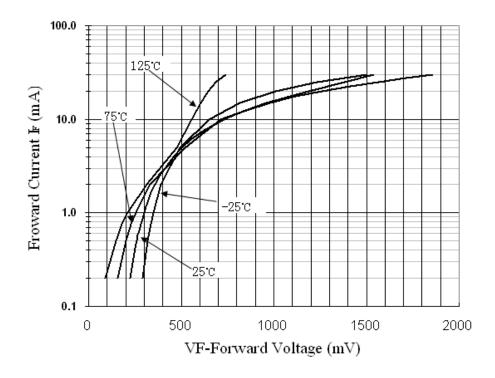


Typical Performance Characteristics

Total Capacitance



Forward Voltage vs Ambient Temperature

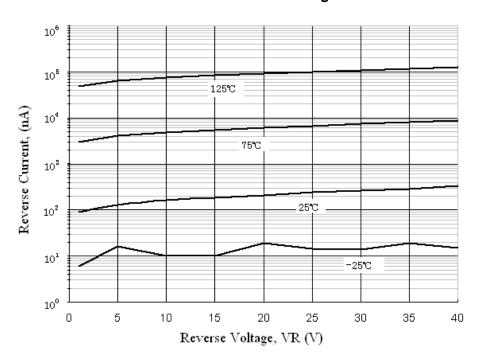


Number: DB-007

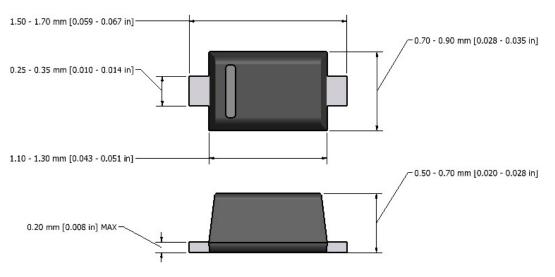
November 2012, Revision G



Reverse Current vs Reverse VoltageReverse



Flat Lead SOD-523 Package Outline



Note: Dimensions are exclusive of Burrs, Mold Flash & Tie Bar extrusions.

Number: DB-007

November 2012, Revision G





NOTICE

The information presented in this document is for reference only. Tak Cheong reserves the right to make changes without notice for the specification of the products displayed herein.

The product listed herein is designed to be used with ordinary electronic equipment or devices, and not designed to be used with equipment or devices which require high level of reliability and the malfunction of with would directly endanger human life (such as medical instruments, transportation equipment, aerospace machinery, nuclear-reactor controllers, fuel controllers and other safety devices), Tak Cheong Semiconductor Co., Ltd., or anyone on its behalf, assumes no responsibility or liability for any damagers resulting from such improper use of sale.

This publication supersedes & replaces all information reviously supplied. For additional information, please visit our website http://www.takcheong.com, or consult your nearest Tak Cheong's sales office for further assistance.

Number: DB-100 April 14, 2008 / A