

- Ideal for European 868.35 MHz Transmitters
- Very Low Series Resistance
- Quartz Stability
- Complies with Directive 2002/95/EC (RoHS)
- Tape and Reel Standard per ANSI/EIA-481

The RO3164D-1 is a true one-port, surface-acoustic-wave (SAW) resonator in a surface-mount ceramic case. It provides reliable, fundamental-mode, quartz frequency stabilization of fixed-frequency transmitters operating at 868.35 MHz. This SAW is designed specifically for remote-control and wireless security transmitters operating under ETSI-ETS 300 220 in Europe and under FTZ 17 TR 2100 in Germany.

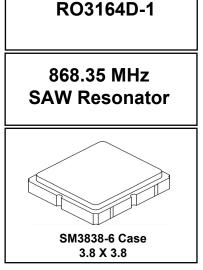
Absolute Maximum Ratings

Rating	Value	Units
Input Power Level	0	dBm
DC Voltage	12	VDC
Storage Temperature	-40 to +85	°C
Soldering Temperature (10 seconds / 5 cycles max.)	260	°C

AEC-Q200 This component was always RoHS compliant from the first date of manufacture.

RoHS

Compliant



Electrical Characteristics

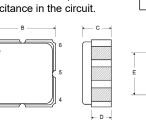
Characteristic		Sym	Notes	Minimum	Typical	Maximum	Units
Frequency (+25 °C) Nominal Frequency				868.200		868.500	
		f _C					MHz
Tolerance from 868.35 MHz						±150	
		∆f _C					kHz
Insertion Loss		IL			1.3	2.0	dB
Quality Factor	Unloaded Q	QU			7100		
	50 Ω Loaded Q	QL			970		
Temperature Stability	Turnover Temperature	То		10	25	40	°C
	Turnover Frequency	f _O			f _C		kHz
	Frequency Temperature Coefficient	FTC			0.032		ppm/°C ²
Frequency Aging	Absolute Value during the First Year	fA			<±10		ppm/yr
DC Insulation Resistance between Any Two Terminals				1.0			MΩ
RF Equivalent RLC Model	Motional Resistance	R _M			15.8		Ω
	Motional Inductance	LM			20.5		μH
	Motional Capacitance	C _M			1.6		fF
	Shunt Static Capacitance	CO			1.7		pF
Test Fixture Shunt Inductance		L _{TEST}			19.4		nH
Lid Symbolization (in addition to Lot and/or Date Codes)					, <u>YWWS</u>		
Standard Reel Quantity	Reel Size 7 Inch			500 Pi	eces / Reel		
	Reel Size 13 Inch	3000 Pieces / Reel					

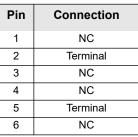
CAUTION: Electrostatic Sensitive Device. Observe precautions for handling.

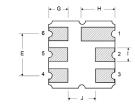
- 1. The design, manufacturing process, and specifications of this device are subject to change.
- 2. US or International patents may apply.
- 3. RoHS compliant from the first date of manufacture.

Electrical Connections

The SAW resonator is bidirectional and may be installed with either orientation. The two terminals are interchangeable and unnumbered. The callout NC indicates no internal connection. The NC pads assist with mechanical positioning and stability. External grounding of the NC pads is recommended to help reduce parasitic capacitance in the circuit.







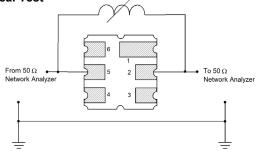
Case Dimensions

Dimension	mm			Inches			
	Min	Nom	Max	Min	Nom	Мах	
Α	3.60	3.80	4.0	0.14	0.15	0.16	
В	3.60	3.80	4.0	0.14	0.15	0.16	
С	1.00	1.20	1.40	0.04	0.05	0.055	
D	0.95	1.10	1.25	0.033	0.043	0.05	
E	2.39	2.54	2.69	0.090	0.10	0.110	
G	0.90	1.0	1.10	0.035	0.04	0.043	
н	1.90	2.0	2.10	0.75	0.08	0.83	
I	0.50	0.6	0.70	0.020	0.024	0.028	
J	1.70	1.8	1.90	0.067	0.07	0.075	

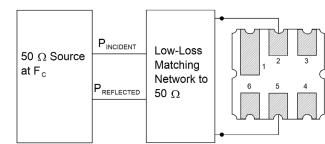
Typical Test Circuit

The test circuit inductor, L_{TEST} , is tuned to resonate with the static capacitance, $C_0,$ at $F_C.$

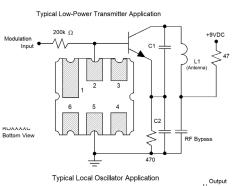
Electrical Test

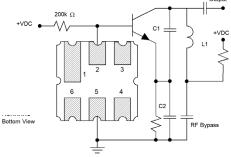


Power Test

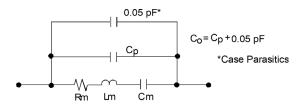


Typical Application Circuits



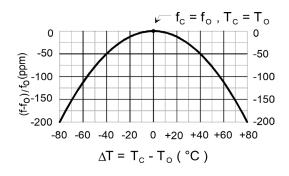


Equivalent LC Model



Temperature Characteristics

The curve shown on the right accounts for resonator contribution only and does not include LC component temperature contributions.



Recommended Reflow Profile

- 1. Preheating shall be fixed at 150~180°C for 60~90 seconds.
- 2. Ascending time to preheating temperature 150°C shall be 30 seconds min.
- 3. Heating shall be fixed at 220°C for 50~80 seconds and at 260°C +0/-5°C peak (10 seconds).
- 4. Time: 5 times maximum.

