

EFM101L THRU EFM107L

SURFACE MOUNT GLASS PASSIVATED SUPER FAST SILICON RECTIFIER VOLTAGE RANGE 50 to 600 Volts CURRENT 1.0 Ampere

FEATURES

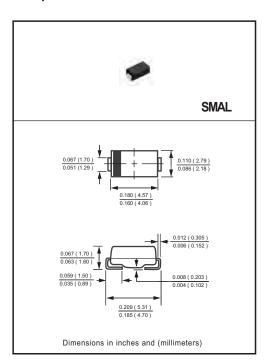
- * Glass passivated device
- * Ideal for surface mounted applications
- * Low leakage current
- * Metallurgically bonded construction
- * Mounting position: Any
- * Weight: 0.057 gram

MECHANICAL DATA

* Epoxy : Device has UL flammability classification 94V-0

MAXIMUM RATINGS AND ELECTRICAL CHARACTERISTICS

Ratings at 25 °C ambient temperature unless otherwise specified. Resistive or inductive load.



$\textbf{MAXIMUM RATINGS} \ (@\ \mathsf{TA=25\ ^{\circ}C\ unless\ otherwise\ noted})$

RATINGS	SYMBOL	EFM101L	EFM102L	EFM103L	EFM104L	EFM105L	EFM106L	EFM107L	UNITS
Maximum Recurrent Peak Reverse Voltage	V _{RRM}	50	100	150	200	300	400	600	Volts
Maximum RMS Voltage	V _{RMS}	35	70	105	140	210	280	420	Volts
Maximum DC Blocking Voltage	V _{DC}	50	100	150	200	300	400	600	Volts
Maximum Average Forward Rectified Current at T _A = 55°C	Io	1.0						Amps	
Peak Forward Surge Current 8.3 ms single half sine-wave superimposed on rated load (JEDEC method)	I _{FSM}	30						Amps	
Typical Current Square Time	I ² T	3.7							A ² S
Typical Thermal Resistance (Note 4)	R _{0JA}	85							°C/W
Typical Thermal Resistance (Note 4)	$R_{\theta JL}$	35							
Typical Junction Capacitance (Note 2)	CJ	15 10				pF			
perating and Storage Temperature Range T _J , T _{STG} -55 to + 150						٥C			

$\textbf{ELECTRICAL CHARACTERISTICS} (@\text{TA=25} \ ^{\circ}\text{C unless otherwise noted})$

CHARACTERISTICS	SYMBOL	EFM101L EFM102L EFM103L EFM104L	EFM105L EFM106L	EFM107L	UNITS		
Maximum Instantaneous Forward Voltage at 1.0A DC	V _F	0.95	1.25	1.50	Volts		
Maximum DC Reverse Current	@T _A = 25°C		5.0				
at Rated DC Blocking Voltage	@T _A = 100°C	lr.	100		μAmps		
Maximum Reverse Recovery Time (Note 1)	trr	35	50	nSec			

NOTES : 1. Reverse Recovery Test Conditions: IF = 0.5A, IR = -1.0A, IRR = -0.25A

- 2. Measured at 1 MHz and applied reverse voltage of 4.0 volts
- 3. "Fully ROHS compliant", "100% Sn plating (Pb-free)".
- 4. Thermal Resistance : Mounted on PCB.

2009-9 REV:A

RATING AND CHARACTERISTICS CURVES (EFM101L THRU EFM107L)

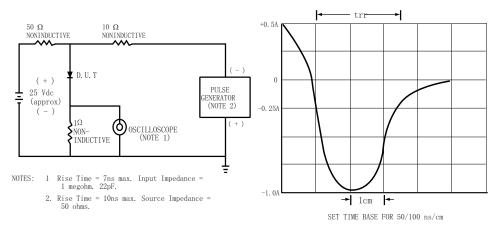
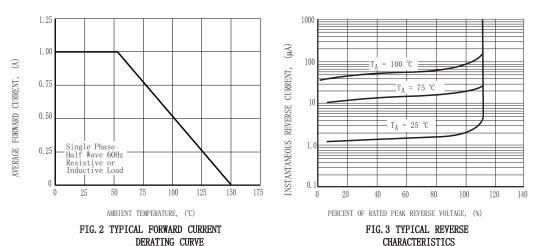
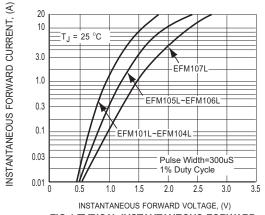


FIG. 1 TEST CIRCUIT DIAGRAM AND REVERSE RECOVERY TIME CHARACTERISTIC





RATING AND CHARACTERISTICS CURVES (EFM101L THRU EFM107L)



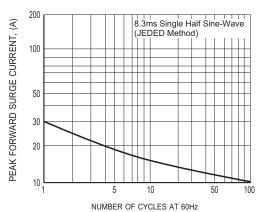


FIG.4 TYPICAL INSTANTANEOUS FORWARD CHARACTERISTICS

FIG.5 MAXIMUM NON-REPETITIVE FORWARD SURGE CURRENT

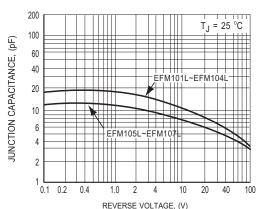
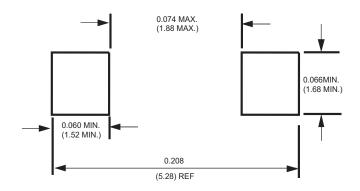


FIG.6 TYPICAL JUNCTION CAPACITANCE



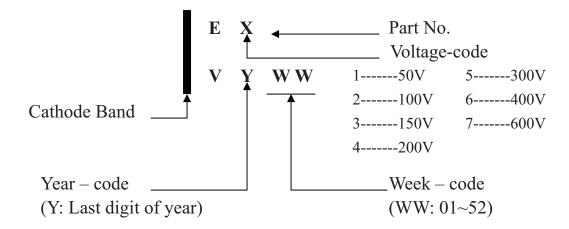
Mounting Pad Layout



Dimensions in inches and (millimeters)



Marking Description



PACKAGING OF DIODE AND BRIDGE RECTIFIERS

REEL PACK

PACKAGE	PACKING CODE	EA PER REEL	EA PER INNER BOX	COMPONENT SPACE (mm)	TAPE SPACE (mm)	REEL DIA (mm)	CARTON SIZE (mm)	EA PER CARTON	GROSS WEIGHT(Kg)
SMA	-T	1,500	6,000			178	390*205*310	48,000	8.40
SMA	-W	5,000	10,000			330	360*355*360	80,000	14.20

DISCLAIMER NOTICE

Rectron Inc reserves the right to make changes without notice to any product specification herein, to make corrections, modifications, enhancements or other changes. Rectron Inc or anyone on its behalf assumes no responsibility or liability for any errors or inaccuracies. Data sheet specifications and its information contained are intended to provide a product description only. "Typical" parameters which may be included on RECTRON data sheets and/ or specifications can and do vary in different applications and actual performance may vary over time. Rectron Inc does not assume any liability arising out of the application or use of any product or circuit.

Rectron products are not designed, intended or authorized for use in medical, life-saving implant or other applications intended for life-sustaining or other related applications where a failure or malfunction of component or circuitry may directly or indirectly cause injury or threaten a life without expressed written approval of Rectron Inc. Customers using or selling Rectron components for use in such applications do so at their own risk and shall agree to fully indemnify Rectron Inc and its subsidiaries harmless against all claims, damages and expenditures.

