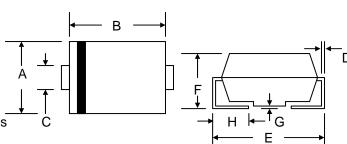


# 5.0A SURFACE MOUNT SCHOTTKY BARRIER DIODE



#### **Features**

- Low Forward Voltage
- Epitaxial Construction with Oxide Passivation
- Guard Ring for Transient and ESD Protection
- Surge Overload Rating to 125A Peak
- Low Power Loss
- Fast Switching
- Ideally Suited for Use in High Frequency SMPS, Inverters and As Free Wheeling Diodes



### **Mechanical Data**

- Case: SMC/DO-214AB, Molded Plastic
- Terminals: Solder Plated, Solderable per MIL-STD-750, Method 2026
- Polarity: Cathode Band or Cathode Notch
- Marking: Type Number
- Weight: 0.21 grams (approx.)
- Lead Free: For RoHS / Lead Free Version,
   Add "-LF" Suffix to Part Number, See Page 4

SMC/DO-214AB						
Dim	Min	Max				
Α	5.59	6.22				
В	6.60	7.11				
C	2.75	3.25				
D	0.152	0.305				
Е	7.75	8.13				
F	2.00	2.62				
G	0.051	0.203				
Н	0.76	1.52				
All Dimensions in mm						

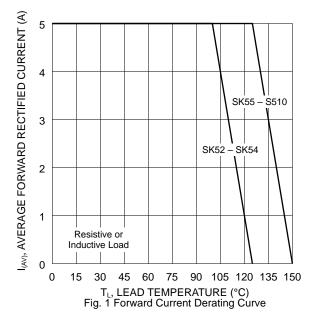
### Maximum Ratings @T<sub>A</sub>=25°C unless otherwise specified

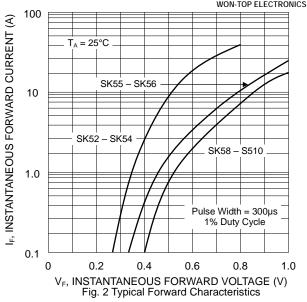
Characteristic	Symbol	SK52	SK53	SK54	SK55	SK56	SK58	SK59	S510	Unit
Peak Repetitive Reverse Voltage Working Peak Reverse Voltage DC Blocking Voltage	Vrrm Vrwm Vr	20	30	40	50	60	80	90	100	V
RMS Reverse Voltage	VR(RMS)	14	21	28	35	42	56	63	70	٧
Average Rectified Output Current (Note 1)	lo	5.0							Α	
Non-Repetitive Peak Forward Surge Current 8.3ms Single Half Sine-Wave Superimposed on Rated Load (JEDEC Method)	IFSM	125						А		
Forward Voltage @I <sub>F</sub> = 5.0A	VFM	0.50 0.75 0.85					V			
Peak Reverse Current $@T_J = 25^{\circ}C$ At Rated DC Blocking Voltage $@T_J = 100^{\circ}C$	IRM	0.5 20						mA		
Typical Junction Capacitance (Note 2)	Сл	500 380					pF			
Thermal Resistance, Junction to Ambient (Note 1) Thermal Resistance, Junction to Case (Note 1)	R JA R JC	50 14						°C/W		
Operating Temperature Range	TJ	-55 to +125 -55 to +150					°C			
Storage Temperature Range	Tstg	-55 to +150					_	°C		

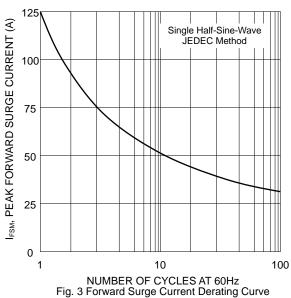
Note: 1. Mounted on FR-4 PCB with 14 x 14mm copper pads.

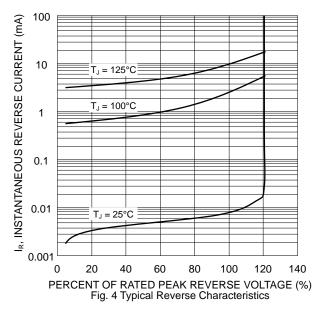
2. Measured at 1.0 MHz and applied reverse voltage of 4.0V D.C.

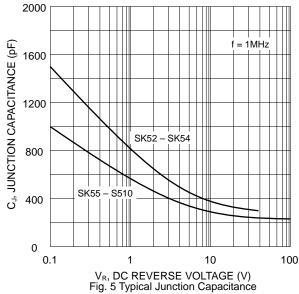








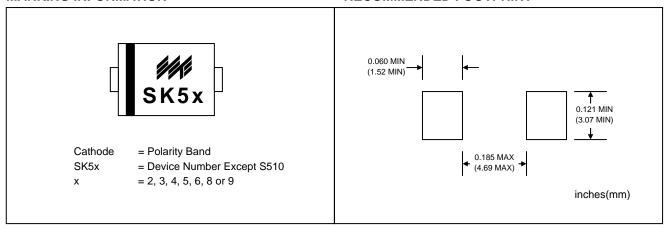




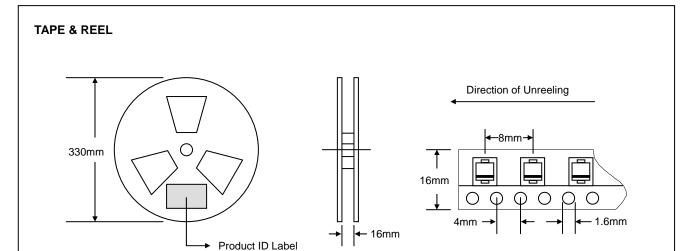


## **MARKING INFORMATION**

## RECOMMENDED FOOTPRINT



#### **PACKAGING INFORMATION**



Reel Diameter (mm)	Quantity (PCS)	Inner Box Size L x W x H (mm)	Quantity (PCS)	Carton Size L x W x H (mm)	Quantity (PCS)	Approx. Gross Weight (KG)
330	3,000	340 x 337 x 45	6,000	370 x 370 x 420	48,000	19.0

Note: 1. Paper reel, white or gray color.
2. Components are packed in accordance with EIA standard 481-1 and 481-2.



#### **ORDERING INFORMATION**

Product No.	Package Type	Shipping Quantity		
SK52-T3	SMC	3000/Tape & Reel		
SK53-T3	SMC	3000/Tape & Reel		
SK54-T3	SMC	3000/Tape & Reel		
SK55-T3	SMC	3000/Tape & Reel		
SK56-T3	SMC	3000/Tape & Reel		
SK58-T3	SMC	3000/Tape & Reel		
SK59-T3	SMC	3000/Tape & Reel		
S510-T3	SMC	3000/Tape & Reel		

- Shipping quantity given is for minimum packing quantity only. For minimum order quantity, please consult the Sales Department.
- To order RoHS / Lead Free version (with Lead Free finish), add "-LF" suffix to part number above. For example, SK52-T3-LF.

WON-TOP ELECTRONICS and are registered trademarks of Won-Top Electronics Co., Ltd (WTE). WTE has checked all information carefully and believes it to be correct and accurate. However, WTE cannot assume any responsibility for inaccuracies. Furthermore, this information does not give the purchaser of semiconductor devices any license under patent rights to manufacturer. WTE reserves the right to change any or all information herein without further notice.

**WARNING**: DO NOT USE IN LIFE SUPPORT EQUIPMENT. WTE power semiconductor products are not authorized for use as critical components in life support devices or systems without the express written approval.

Won-Top Electronics Co., Ltd. No. 44 Yu Kang North 3rd Road,

Chine Chen Dist., Kaohsiung 806, Taiwan **Phone:** 886-7-822-5408 or 886-7-822-5410

Fax: 886-7-822-5417 Email: sales@wontop.com Internet: http://www.wontop.com

We power your everyday.