

TAI-SAW TECHNOLOGY CO., LTD. No. 3, Industrial 2nd Rd., Ping-Chen Industrial District,

No. 3, Industrial 2nd Rd., Ping-Chen Industrial District, Taoyuan, 324, Taiwan, R.O.C. TEL: 886-3-4690038 FAX: 886-3-4697532 E-mail: tstsales@mail.taisaw.com Web: www.taisaw.com

Product Specifications Approval Sheet

Product Description: Crystal Unit SMD 3.2x2.5 54.00MHz

TST Part No.: TZ2494B

Customer Part No.:_____

Customer signature r	equired	
Company:		
Division:		
Approved by :		
Date:		
Checked by:	Chia Haur Rau	CH
Approved by:	Kelly Huang	Kally Huang
Date:	11/26/2014	J V

- 1. Customer signed back is required before TST can proceed with sample build and receive orders.
- 2. Orders received without customer signed back will be regarded as agreement on the specifications.
- 3. Any specifications changes must be approved upon by both parties and a new revision of specifications shall be released to reflect the changes.

TAI-SAW TECHNOLOGY CO., LTD.

TST DCC Release document FR-71S03-02

TAI-SAW TECHNOLOGY CO., LTD. Crystal Unit SMD 3.2x2.5 54.00MHz

MODEL NO.: TZ2494B

REV. NO.: 1

Revise:

Rev.	Rev. Page	Rev. Account	Date	Ref. No.	Revised by
1	N/A	Initial release	11/26/14'	N/A	Chia Haur Rau

TAI-SAW TECHNOLOGY CO., LTD. Crystal Unit SMD 3.2x2.5 54.00MHz

MODEL NO.: TZ2494B

REV. NO.: 1

Features:

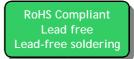
- Surface Mount Hermetic Package
- Excellent Reliability Performance
- Good Frequency Perturbation and Stability over temperature
- Ultra Miniature Package

Description and Applications:

Surface mount 3.2mmx2.5mm crystal unit for customer for use in wireless communications devices, especially for a need of ultra miniature package for mobility.

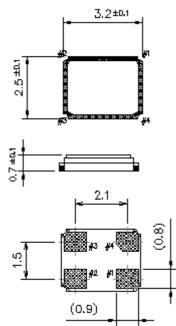
Electrical Specifications:

TZ2494B	Specification
Nominal Frequency	54.000000 MHz
Mode of Oscillation	Fundamental
Storage Temperature Range	-40°C to +95°C
Operating Temperature Range	-30°C to +95°C
Frequency Stability over Operating Temperature	+/-15 ppm(-30°C to 85°C referred to the value at 25°C) +/-20 ppm (85°C to 90°C referred to the value at 25°C) +/-25 ppm (90°C to 95°C referred to the value at 25°C)
Frequency Make Tolerance (FL)	+/- 15 ppm @ 25°C +/- 3°C
Equivalent Series Resistance (ESR)	15 Ω max.
Nominal Drive Level	200uW typical and 350uW max
Shunt Capacitance (Co)	3.0 pF max
Load Capacitance (CL)	19 pF
Insulation Resistance	500 MΩ min./DC 100V
Marking	Laser Marking
Aging	+/-3ppm 1st year



TAI-SAW TECHNOLOGY CO., LTD.

Mechanical Dimensions (mm): Base 1

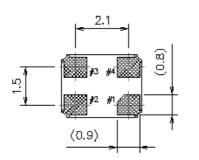


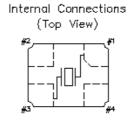
	Pin Connection
#1 pin	IN /OUT
#2 pin	GND
#3 pin	IN /OUT
#4 pin	GND

Internal Connections (Top View)

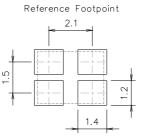


Base 2





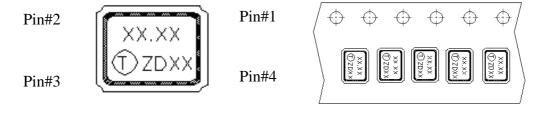
Recommended Land Pattern: (unit: mm)



Marking:

Line 1: Frequency (54.00)

Line 2: TST Logo + Crystal Product Code + Date Code + Traceability code (1 or 2 letters)



The inner vision of Pin#1, Pin#4 side is XTAL blank mounting pad.

TAI-SAW TECHNOLOGY CO., LTD.

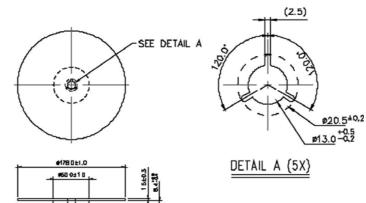
Product Code Table

	2013	2014	2015	2016
Year	2017	2018	2019	2020
	2021	2022	2023	2024
product code	Z	Z	<u>Z</u>	Z

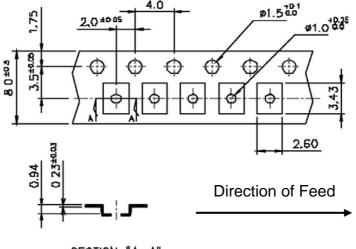
Date Code Table

WK01	WK02	WK03	WK04	WK05	WK06	WK07	WK08	WK09	WK10	WK11	WK12	WK13
Α	В	С	D	Е	F	G	Н	I	J	К	L	М
WK14	WK15	WK16	WK17	WK18	WK19	WK20	WK21	WK22	WK23	WK24	WK25	WK26
N	0	Р	Q	R	S	Т	U	V	W	Х	Y	Z
WK27	WK28	WK29	WK30	WK31	WK32	WK33	WK34	WK35	WK36	WK37	WK38	WK39
а	b	С	d	е	f	g	h	i	j	k	I	m
WK40	WK41	WK42	WK43	WK44	WK45	WK46	WK47	WK48	WK49	WK50	WK51	WK52
n	0	р	q	r	s	t	u	v	w	х	у	z

Reel Dimensions (mm):



Tape Dimensions (mm):



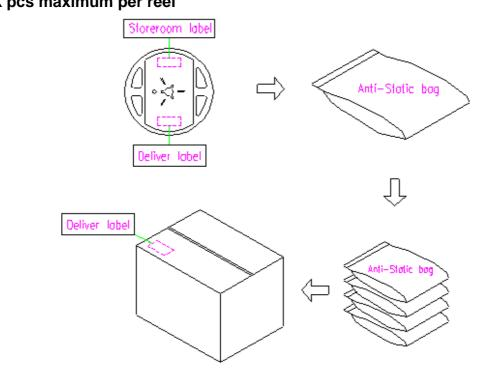


[NOTE]

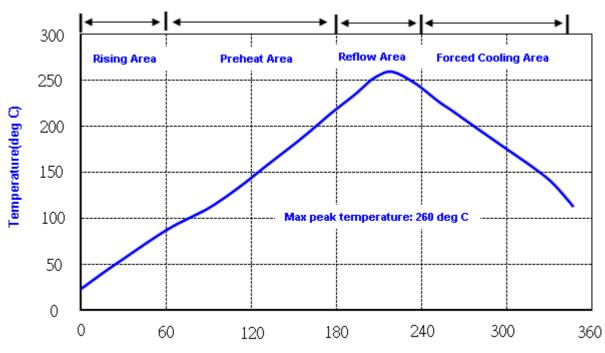
- 1 UNIT : mm.
- 2 UNLESS OTHERWISE SPECIFIED TOLERANCEON DIM. +/-0.1mm.
- 3 MATERIAL : CONDUCTIVE POLYSTYRENE.
- 4 COLOR : BLACK.
- 5 10 PITCHES CUMULATIVETOLERANCE +/-0.2mm.

TAI-SAW TECHNOLOGY CO., LTD.

Packing Quantity/Packing: 3K pcs maximum per reel









TAI-SAW TECHNOLOGY CO., LTD.

Reliability Specifications

Test name	Test process / method	Reference standard						
Mechanical characteristics								
resistance to Soldering heat (IR reflow)	Temp./ Duration : 260°C /10sec ×2 times Total time : 4min.(IR-reflow)	EIAJED-4701 -300(301)M(II)						
Vibration	Total peak amplitude : 1.5mmVibration frequency: 10 to 55 HzSweep period: 1.0 minuteVibration directions: 3 mutually perpendicularDuration: 2 hr / direc.	MIL-STD 202F method 201A						
Mechanical Shock	directions : 3 impacts per axis Acceleration : 3000g's, +20/-0 % Duration : 0.3 ms (total 18 shocks) Waveform : Half-sine	MIL-STD 202F method 213C						
Solderability	Solder Temperature:265±5°C Duration time: 5±0.5 seconds.	MIL-STD 883G method 2003						
Environmenta	al characteristics	•						
Thermal Shock	Heat cycle conditions -55 $^{\circ}$ C (30min) \iff 125 $^{\circ}$ C (30min) * cycle time : 10 times	MIL-STD 883G method 1010.7						
Humidity test	Temperature : 70 ± 2 °C Relative humidity : 90~95% Duration : 96 hours	MIL-STD 202F method 103B						
Dry heat (Aging test)	Temperature : 125 ± 2 °C Duration : 168 hours	MIL-STD 883G method 1008.2 condition C						
PCT test	Pressure: 2.06kg/cm ² (2.03*10 ⁵ pa) Temperature : 121 ± 2 °C Relative humidity : 100% Duration : 24 hours	EIAJED-4701-3 B-123A						