

# **KBP150G - KBP1510G**

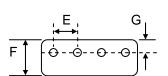
# 1.5A GLASS PASSIVATED SINGLE PHASE BRIDGE RECTIFIER



# **Features**

- Glass Passivated Die Construction
- Low Forward Voltage Drop
- High Current Capability
- High Reliability
- High Surge Current Capability
- Ideal for Printed Circuit Boards
- Recognized File # E157705

# A J B C C H



KBPM					
Dim	Min	Max			
Α	14.22	15.24			
В	10.60	11.68			
С	15.20	_			
D	12.70	1			
Е	3.60	4.10			
F	3.70 3.90				
G	1.27 Typical				
Н	0.70 0.90				
J	3.2 x 45° Typical				
All Dimensions in mm					

# **Mechanical Data**

Case: KBPM, Molded Plastic

 Terminals: Plated Leads Solderable per MIL-STD-202, Method 208

Polarity: As Marked on Body

Weight: 1.7 grams (approx.)

Mounting Position: Any

Marking: Type Number

Lead Free: For RoHS / Lead Free Version,
 Add "-LF" Suffix to Part Number, See Page 4

# Maximum Ratings and Electrical Characteristics @TA=25°C unless otherwise specified

Single Phase, half wave, 60Hz, resistive or inductive load. For capacitive load, derate current by 20%.

Characteristic	Symbol	KBP 150G	KBP 151G	KBP 152G	KBP 154G	KBP 156G	KBP 158G	KBP 1510G	Unit
Peak Repetitive Reverse Voltage Working Peak Reverse Voltage DC Blocking Voltage	VRRM VRWM VR	50	100	200	400	600	800	1000	V
RMS Reverse Voltage	VR(RMS)	35	70	140	280	420	560	700	٧
Average Rectified Output Current @T <sub>A</sub> = 50°C	lo	1.5						Α	
Non-Repetitive Peak Forward Surge Current 8.3ms Single Half Sine-Wave Superimposed on Rated Load (JEDEC Method)	IFSM	50						А	
Forward Voltage per leg @I <sub>F</sub> = 1.5A	VFM	1.1						V	
	IRM				5.0 500				μΑ
I <sup>2</sup> t Rating for Fusing (t < 8.3ms)	l <sup>2</sup> t	10						A <sup>2</sup> s	
Typical Junction Capacitance (Note 1)	Сл	15						pF	
Thermal Resistance Junction to Ambient (Note 2) Thermal Resistance Junction to Lead (Note 2)	R JA R JL	40 13					°C/W		
Operating and Storage Temperature Range	TJ, Тsтg	-55 to +150						°C	

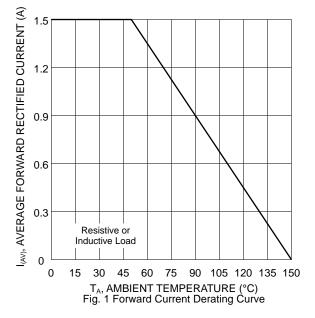
Note: 1. Measured at 1.0 MHz and applied reverse voltage of 4.0V D.C.

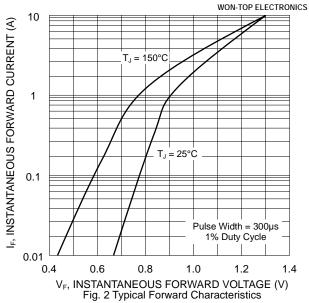
2. Mounted on PCB with 12 x 12mm copper pads and measured at lead length 9.5mm from case.

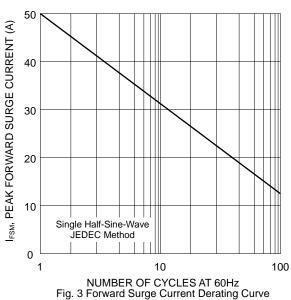
© Won-Top Electronics Co., Ltd. Revision: September, 2012

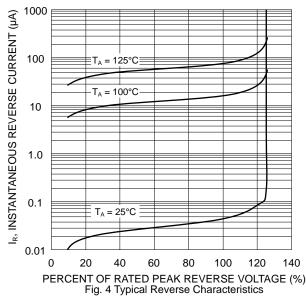
# **KBP150G - KBP1510G**

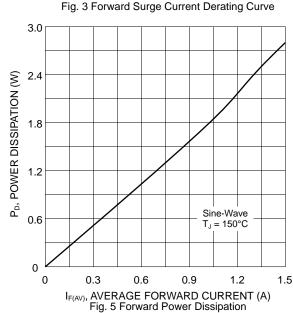


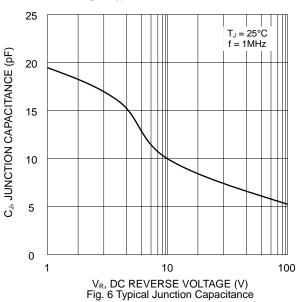






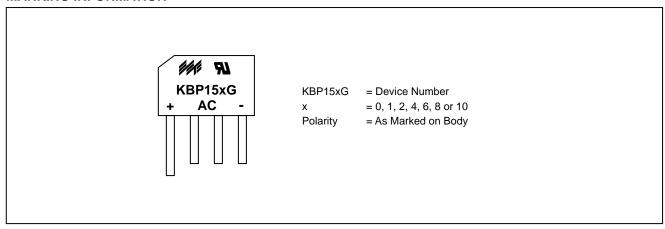








# **MARKING INFORMATION**



## **PACKAGING INFORMATION**

# BULK

Tube Size	Quantity	Inner Box Size	Quantity	Carton Size	Quantity	Approx. Gross Weight (KG)
L x W x H (mm)	(PCS)	L x W x H (mm)	(PCS)	L x W x H (mm)	(PCS)	
393 x 35 x 6	25	400 x 140 x 76	1,000	415 x 300 x 185	4,000	12.0

Note: 1. Anti-static tube, water clear color.



### **ORDERING INFORMATION**

Product No.	Package Type	Shipping Quantity		
KBP150G	SIL Bridge	25 Units/Tube		
KBP151G	SIL Bridge	25 Units/Tube		
KBP152G	SIL Bridge	25 Units/Tube		
KBP154G	SIL Bridge	25 Units/Tube		
KBP156G	SIL Bridge	25 Units/Tube		
KBP158G	SIL Bridge	25 Units/Tube		
KBP1510G	SIL Bridge	25 Units/Tube		

- Shipping quantity given is for minimum packing quantity only. For minimum order quantity, please consult the Sales Department.
- To order RoHS / Lead Free version (with Lead Free finish), add "-LF" suffix to part number above. For example, KBP150G-LF.

WON-TOP ELECTRONICS and are registered trademarks of Won-Top Electronics Co., Ltd (WTE). WTE has checked all information carefully and believes it to be correct and accurate. However, WTE cannot assume any responsibility for inaccuracies. Furthermore, this information does not give the purchaser of semiconductor devices any license under patent rights to manufacturer. WTE reserves the right to change any or all information herein without further notice.

**WARNING**: DO NOT USE IN LIFE SUPPORT EQUIPMENT. WTE power semiconductor products are not authorized for use as critical components in life support devices or systems without the express written approval.

Won-Top Electronics Co., Ltd. No. 44 Yu Kang North 3rd Road,

Chine Chen Dist., Kaohsiung 806, Taiwan **Phone:** 886-7-822-5408 or 886-7-822-5410

Fax: 886-7-822-5417 Email: sales@wontop.com Internet: http://www.wontop.com

We power your everyday.