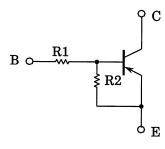
TOSHIBA Transistor Silicon PNP Epitaxial Type (PCT Process) (Bias Resistor built-in Transistor)

RN2101MFV, RN2102MFV, RN2103MFV RN2104MFV, RN2105MFV, RN2106MFV

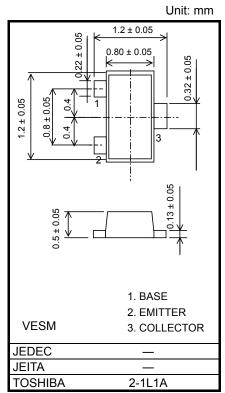
Switching, Inverter Circuit, Interface Circuit and Driver Circuit Applications

- Ultra-small package, suited to very high density mounting
- Incorporating a bias resistor into the transistor reduces the number of parts, so enabling the manufacture of ever more compact equipment and lowering assembly cost.
- A wide range of resistor values is available for use in various circuits.
- Complementary to the RN1101MFV to RN1106MFV

Equivalent Circuit and Bias Resistor Values



Туре	No.	R1 (kΩ)	R2 (kΩ)
RN210	1MFV	4.7	4.7
RN210	2MFV	10	10
RN210	3MFV	22	22
RN210	4MFV	47	47
RN210	5MFV	2.2	47
RN210	6MFV	4.7	47



Weight: 1.5 mg (typ.)

Absolute Maximum Ratings (Ta = 25°C)

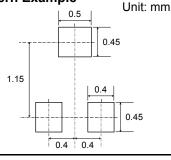
Charac	Symbol	Rating	Unit		
Collector-base voltage	RN2101MFV to 2106MFV	V _{CBO}	-50	V	
Collector-emitter voltage		V _{CEO}	-50	V	
Emitter-base voltage	RN2101MFV to 2104MFV	V _{EBO}	-10	V	
Emilier-base vollage	RN2105MFV, 2106MFV	▲EBO	-5		
Collector current		Ι _C	-100	mA	
Collector power dissipation	RN2101MFV to 2106MFV	P _C (Note 1)	150	mW	
Junction temperature		Tj	150	°C	
Storage temperature range		T _{stg}	–55 to 150	°C	

Note: Using continuously under heavy loads (e.g. the application of high temperature/current/voltage and the significant change in temperature, etc.) may cause this product to decrease in the reliability significantly even if the operating conditions (i.e. operating temperature/current/voltage, etc.) are within the absolute maximum ratings.

Please design the appropriate reliability upon reviewing the Toshiba Semiconductor Reliability Handbook ("Handling Precautions"/"Derating Concept and Methods") and individual reliability data (i.e. reliability test report and estimated failure rate, etc).

Note 1: Mounted on an FR4 board (25.4 mm \times 25.4 mm \times 1.6 mm)

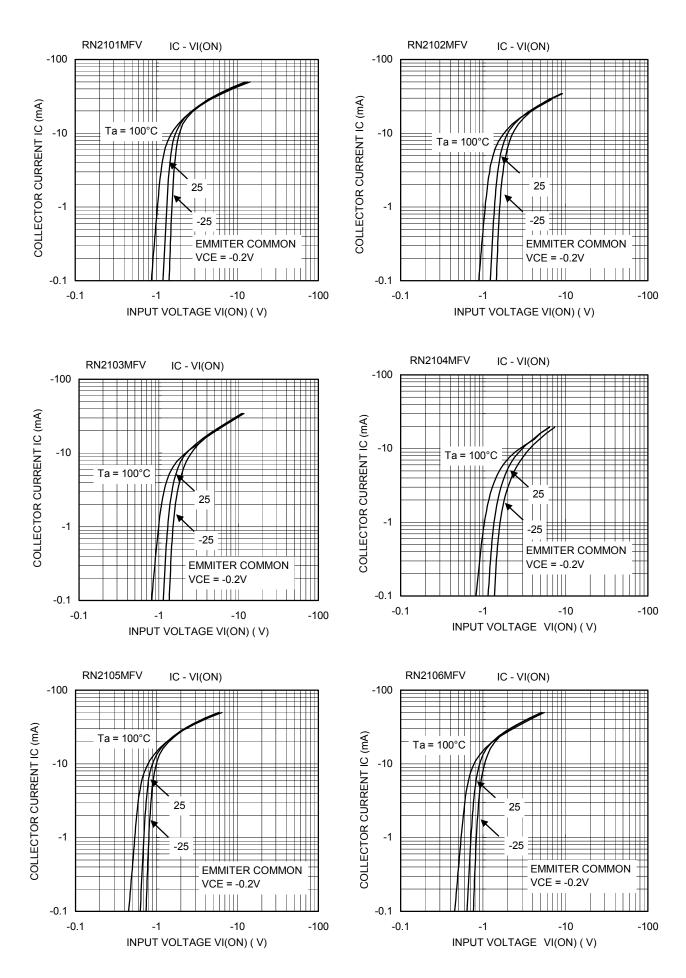
Land Pattern Example

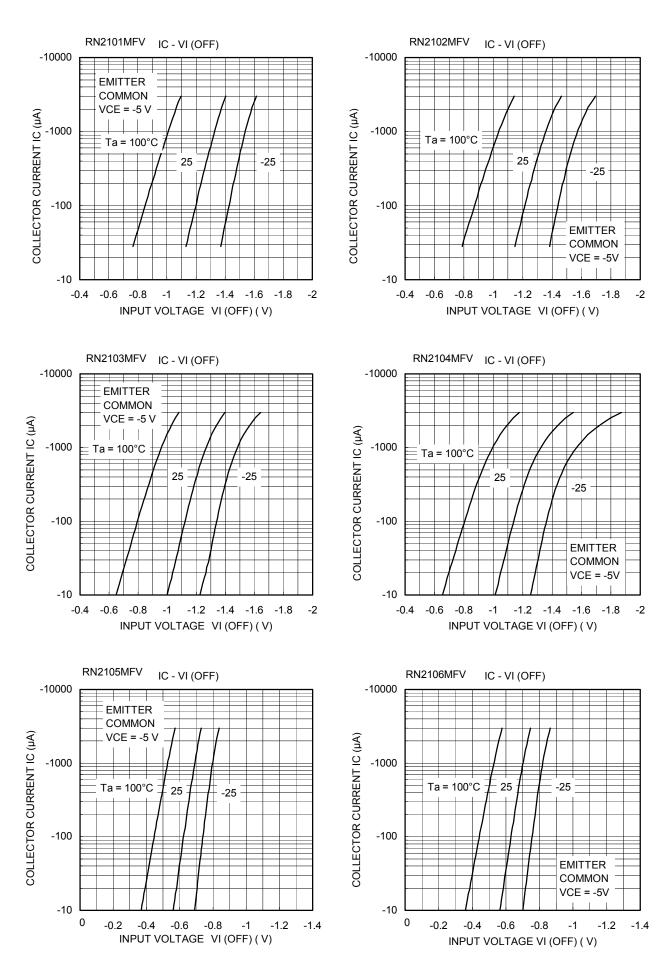


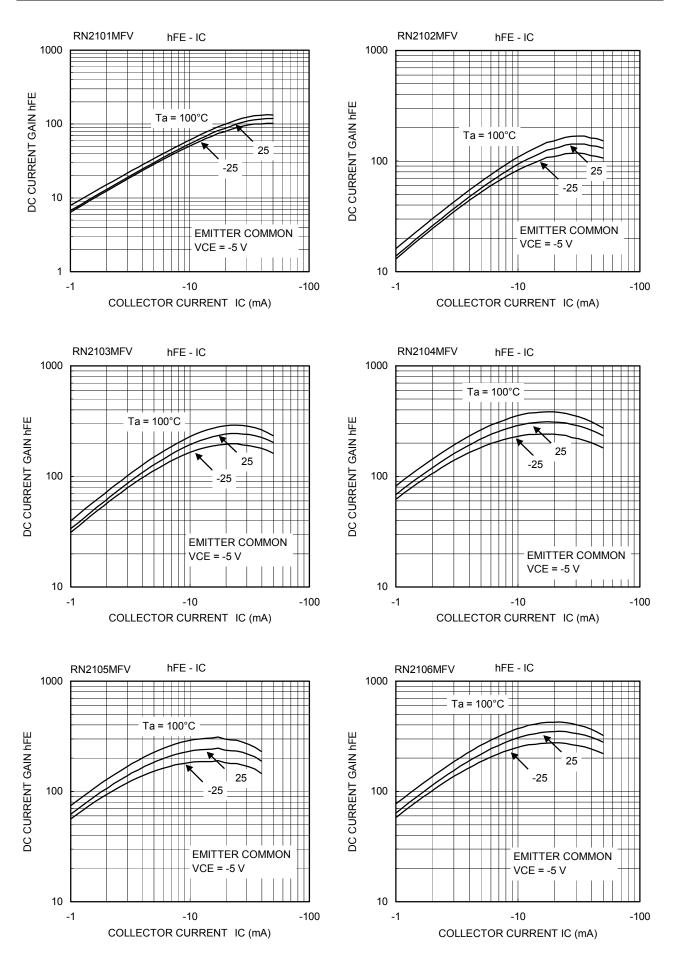
Start of commercial production 2005-02

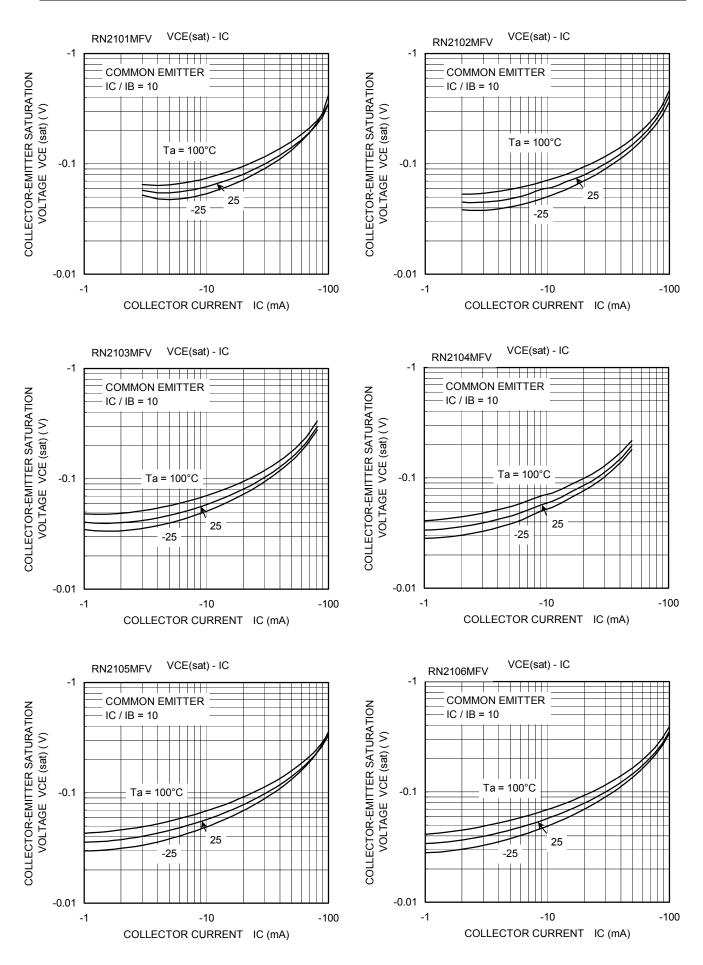
Electrical Characteristics (Ta = 25°C)

Characteristic		Symbol	Test Circuit	Test Condition	Min	Тур.	Мах	Unit
Collector cutoff current	RN2101MFV to	I _{CBO} I _{CEO}		V_{CB} = -50 V, I _E = 0	_	_	-100	n۸
	RN2106MFV			V_{CE} = -50 V, I _B = 0	-	_	-500	nA
Emitter cutoff current	RN2101MFV			V _{EB} = –10 V, I _C = 0	-0.82	—	-1.52	mA
	RN2102MFV				-0.38	—	-0.71	
	RN2103MFV	IEBO	_		-0.17	—	-0.33	
	RN2104MFV				-0.082	—	-0.15	
	RN2105MFV			V _{EB} = –5 V, I _C = 0	-0.078	—	-0.145	
	RN2106MFV			veb = -3 v, ic = 0	-0.074	—	-0.138	
	RN2101MFV				30	—	_	
	RN2102MFV				50	—	_	
DC current gain	RN2103MFV	b		V _{CE} = -5 V,	70	_	-	
DC current gain	RN2104MFV	h _{FE}	_	I _C = -10 mA	80	-	_	_
	RN2105MFV				80	-	_	
	RN2106MFV				80	_	_	
Collector-emitter saturation voltage	RN2101MFV to RN2106MFV	V _{CE (sat)}	_	I _C = –5 mA, I _B = –0.5 mA	_	-0.1	-0.3	V
	RN2101MFV				-1.1	_	-2.0	v
	RN2102MFV	- V _{I (ON)}			-1.2	_	-2.4	
Input voltage (ON)	RN2103MFV		_	V _{CE} = -0.2 V, I _C = -5 mA	-1.3	_	-3.0	
	RN2104MFV				-1.5	_	-5.0	
	RN2105MFV				-0.6	_	-1.1	
	RN2106MFV				-0.7	_	-1.3	
Input voltage (OFF)	RN2101MFV to RN2104MFV	VI (OFF)	_	V _{CE} = -5 V, I _C = -0.1 mA	-1.0	_	-1.5	v
	RN2105MFV, RN2106MFV				-0.5	_	-0.8	
Transition frequency	RN2101MFV to RN2106MFV	fT	_	V _{CE} = -10V, I _C = -5mA	_	250	_	MHz
Collector output capacitance	RN2101MFV to RN2106MFV	C _{ob}	_	V _{CB} = –10 V, I _E = 0, f = 1 MHz	_	0.9	_	pF
	RN2101MFV	R1	_		3.29	4.7	6.11	kΩ
	RN2102MFV				7	10	13	
Input resistor	RN2103MFV				15.4	22	28.6	
	RN2104MFV				32.9	47	61.1	
	RN2105MFV				1.54	2.2	2.86	
	RN2106MFV				3.29	4.7	6.11	
	RN2101MFV to RN2104MFV	R1/R2	_		0.8	1.0	1.2	
Resistor ratio	RN2105MFV				0.0376	0.0468	0.0562	—
	RN2106MFV				0.08	0.1	0.12	









Type Name	Marking
RN2101MFV	Type Name Y A
RN2102MFV	Type Name Y B
RN2103MFV	Type Name Y C
RN2104MFV	Type Name Y D
RN2105MFV	Type Name Y E
RN2106MFV	Type Name Y F

RESTRICTIONS ON PRODUCT USE

- Toshiba Corporation, and its subsidiaries and affiliates (collectively "TOSHIBA"), reserve the right to make changes to the information in this document, and related hardware, software and systems (collectively "Product") without notice.
- This document and any information herein may not be reproduced without prior written permission from TOSHIBA. Even with TOSHIBA's written permission, reproduction is permissible only if reproduction is without alteration/omission.
- Though TOSHIBA works continually to improve Product's quality and reliability, Product can malfunction or fail. Customers are responsible for complying with safety standards and for providing adequate designs and safeguards for their hardware, software and systems which minimize risk and avoid situations in which a malfunction or failure of Product could cause loss of human life, bodily injury or damage to property, including data loss or corruption. Before customers use the Product, create designs including the Product, or incorporate the Product into their own applications, customers must also refer to and comply with (a) the latest versions of all relevant TOSHIBA information, including without limitation, this document, the specifications, the data sheets and application notes for Product and the precautions and conditions set forth in the "TOSHIBA Semiconductor Reliability Handbook" and (b) the instructions for the application with which the Product will be used with or for. Customers are solely responsible for all aspects of their own product design or applications, including but not limited to (a) determining the appropriateness of the use of this Product in such design or applications; (b) evaluating and determining the applicability of any information contained in this document, or in charts, diagrams, programs, algorithms, sample application circuits, or any other referenced documents; and (c) validating all operating parameters for such designs and applications. TOSHIBA ASSUMES NO LIABILITY FOR CUSTOMERS' PRODUCT DESIGN OR APPLICATIONS.
- PRODUCT IS NEITHER INTENDED NOR WARRANTED FOR USE IN EQUIPMENTS OR SYSTEMS THAT REQUIRE EXTRAORDINARILY HIGH LEVELS OF QUALITY AND/OR RELIABILITY, AND/OR A MALFUNCTION OR FAILURE OF WHICH MAY CAUSE LOSS OF HUMAN LIFE, BODILY INJURY, SERIOUS PROPERTY DAMAGE AND/OR SERIOUS PUBLIC IMPACT ("UNINTENDED USE"). Except for specific applications as expressly stated in this document, Unintended Use includes, without limitation, equipment used in nuclear facilities, equipment used in the aerospace industry, medical equipment, equipment used for automobiles, trains, ships and other transportation, traffic signaling equipment, equipment used to control combustions or explosions, safety devices, elevators and escalators, devices related to electric power, and equipment used in finance-related fields. IF YOU USE PRODUCT FOR UNINTENDED USE, TOSHIBA ASSUMES NO LIABILITY FOR PRODUCT. For details, please contact your TOSHIBA sales representative.
- Do not disassemble, analyze, reverse-engineer, alter, modify, translate or copy Product, whether in whole or in part.
- Product shall not be used for or incorporated into any products or systems whose manufacture, use, or sale is prohibited under any
 applicable laws or regulations.
- The information contained herein is presented only as guidance for Product use. No responsibility is assumed by TOSHIBA for any infringement of patents or any other intellectual property rights of third parties that may result from the use of Product. No license to any intellectual property right is granted by this document, whether express or implied, by estoppel or otherwise.
- ABSENT A WRITTEN SIGNED AGREEMENT, EXCEPT AS PROVIDED IN THE RELEVANT TERMS AND CONDITIONS OF SALE FOR PRODUCT, AND TO THE MAXIMUM EXTENT ALLOWABLE BY LAW, TOSHIBA (1) ASSUMES NO LIABILITY WHATSOEVER, INCLUDING WITHOUT LIMITATION, INDIRECT, CONSEQUENTIAL, SPECIAL, OR INCIDENTAL DAMAGES OR LOSS, INCLUDING WITHOUT LIMITATION, LOSS OF PROFITS, LOSS OF OPPORTUNITIES, BUSINESS INTERRUPTION AND LOSS OF DATA, AND (2) DISCLAIMS ANY AND ALL EXPRESS OR IMPLIED WARRANTIES AND CONDITIONS RELATED TO SALE, USE OF PRODUCT, OR INFORMATION, INCLUDING WARRANTIES OR CONDITIONS OF MERCHANTABILITY, FITNESS FOR A PARTICULAR PURPOSE, ACCURACY OF INFORMATION, OR NONINFRINGEMENT.
- Do not use or otherwise make available Product or related software or technology for any military purposes, including without
 limitation, for the design, development, use, stockpiling or manufacturing of nuclear, chemical, or biological weapons or missile
 technology products (mass destruction weapons). Product and related software and technology may be controlled under the
 applicable export laws and regulations including, without limitation, the Japanese Foreign Exchange and Foreign Trade Law and the
 U.S. Export Administration Regulations. Export and re-export of Product or related software or technology are strictly prohibited
 except in compliance with all applicable export laws and regulations.
- Please contact your TOSHIBA sales representative for details as to environmental matters such as the RoHS compatibility of Product. Please use Product in compliance with all applicable laws and regulations that regulate the inclusion or use of controlled substances, including without limitation, the EU RoHS Directive. TOSHIBA ASSUMES NO LIABILITY FOR DAMAGES OR LOSSES OCCURRING AS A RESULT OF NONCOMPLIANCE WITH APPLICABLE LAWS AND REGULATIONS.