

# **UF1000FCT – UF1008FCT**

#### 10A GLASS PASSIVATED DUAL ULTRAFAST RECTIFIER



#### **Features**

- Glass Passivated Die Construction
- Ultrafast 50nS and 100nS Recovery Time
- Low Forward Voltage Drop
- Low Reverse Leakage Current
- High Surge Current Capability
- Epoxy Meets UL 94V-0 Classification
- Ideally Suited for Use in High Frequency SMPS, Inverters and As Free Wheeling Diodes

### **Mechanical Data**

Case: ITO-220, Full Molded Plastic

Terminals: Plated Leads Solderable per

MIL-STD-202, Method 208

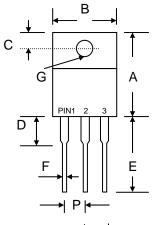
Polarity: See Diagram

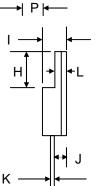
Weight: 1.9 grams (approx.)

Mounting Position: Any

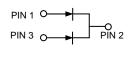
Mounting Torque: 0.6 N.m Max.

Lead Free: For RoHS / Lead Free Version, Add "-LF" Suffix to Part Number, See Page 4





ITO-220					
Dim	Min	Max			
Α	14.60	15.40			
В	9.70	10.30			
С	2.55	2.85			
D	ı	4.16			
E	13.00	13.80			
F	0.50	0.75			
G	3.00 Ø	3.50 Ø			
Н	6.30	6.90			
I	4.20	4.80			
J	2.50	2.90			
K	0.50	0.75			
L	2.60	3.30			
Р	2.29	2.79			
All Dimensions in mm					



## Maximum Ratings and Electrical Characteristics @TA=25°C unless otherwise specified

Single Phase, half wave, 60Hz, resistive or inductive load. For capacitive load, derate current by 20%.

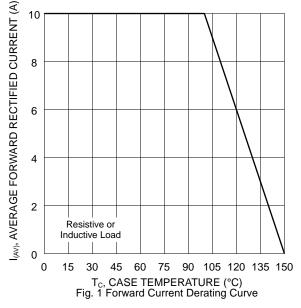
Characteristic	Symbol	UF 1000FCT	UF 1001FCT	UF 1002FCT	UF 1003FCT	UF 1004FCT	UF 1006FCT	UF 1008FCT	Unit
Peak Repetitive Reverse Voltage Working Peak Reverse Voltage DC Blocking Voltage	VRRM VRWM VR	50	100	200	300	400	600	800	V
RMS Reverse Voltage	VR(RMS)	35	70	140	210	280	420	560	V
Average Rectified Output Current Total Device @T <sub>C</sub> = 100°C Per Diode	lo				10 5.0				Α
Non-Repetitive Peak Forward Surge Current 8.3ms Single Half Sine-Wave Superimposed on Rated Load (JEDEC Method)	lfsм				125				Α
Forward Voltage per diode @I <sub>F</sub> = 5.0A	VFM	1.0 1.3			1.7		V		
	lгм	10 400			μΑ				
Reverse Recovery Time (Note 1)	trr	50 100				00	nS		
Typical Junction Capacitance (Note 2)	Cl	60 40					0.	pF	
Thermal Resistance Junction to Ambient per diode Thermal Resistance Junction to Case per diode	R JA R JC	62 4.5						°C/W	
RMS Isolation Voltage, t = 1 min	Viso	1500						V	
Operating and Storage Temperature Range	TJ, TSTG	-55 to +150					°C		

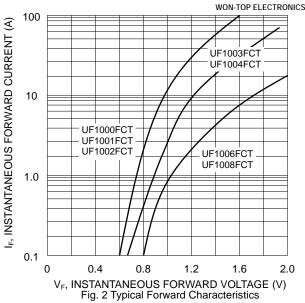
Note: 1. Measured with  $I_F$  = 0.5A,  $I_R$  = 1.0A,  $I_{RR}$  = 0.25A. 2. Measured at 1.0 MHz and applied reverse voltage of 4.0V D.C.

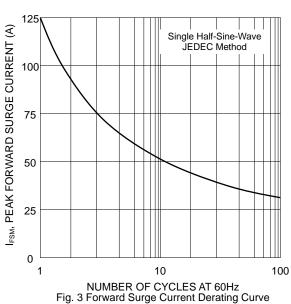
© Won-Top Electronics Co., Ltd. Revision: September, 2012

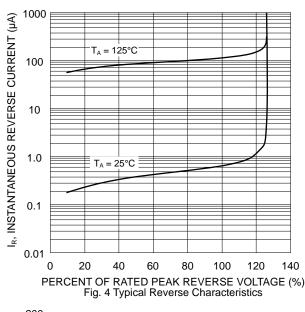
# **UF1000FCT – UF1008FCT**

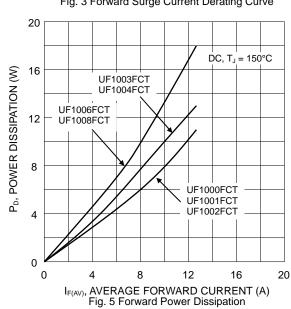


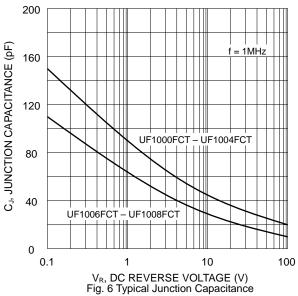















#### **MARKING INFORMATION**



UF100xFCT = Device Number x = 0, 1, 2, 3, 4, 6 or 8 Polarity = As Marked on Body

#### **PACKAGING INFORMATION**

#### **BULK**

Tube Size	Quantity	Inner Box Size	Quantity	Carton Size	Quantity	Approx. Gross Weight (KG)
L x W x H (mm)	(PCS)	L x W x H (mm)	(PCS)	L x W x H (mm)	(PCS)	
525 x 31 x 6	50	555 x 145 x 95	2,000	572 x 306 x 218	8,000	19.0

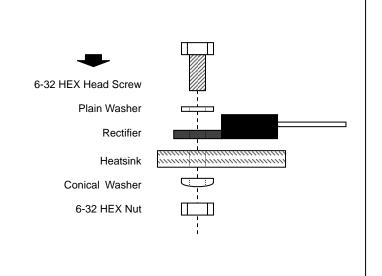
Note: 1. Anti-static tube, water clear color.

#### RECOMMENDED SCREW MOUNTING ARRANGEMENT

The full molded plastic package affords a major reduction of hardware as compared to a standard TO-220 package. However, precautions should be made in mounting procedure.

A conical washer should be used to apply proper force to the device. Screw should not be tightened with any type of air-forced torque or equipment that may cause crack on device package.

A layer of thermal grease or thermal pad in the interface will be considerably helpful for heat dissipation.



© Won-Top Electronics Co., Ltd. Revision: September, 2012



#### **ORDERING INFORMATION**

Product No.	Package Type	Shipping Quantity
UF1000FCT	ITO-220	50 Units/Tube
UF1001FCT	ITO-220	50 Units/Tube
UF1002FCT	ITO-220	50 Units/Tube
UF1003FCT	ITO-220	50 Units/Tube
UF1004FCT	ITO-220	50 Units/Tube
UF1006FCT	ITO-220	50 Units/Tube
UF1008FCT	ITO-220	50 Units/Tube

- Shipping quantity given is for minimum packing quantity only. For minimum order quantity, please consult the Sales Department.
- To order RoHS / Lead Free version (with Lead Free finish), add "-LF" suffix to part number above. For example, UF1000FCT-LF.

WON-TOP ELECTRONICS and are registered trademarks of Won-Top Electronics Co., Ltd (WTE). WTE has checked all information carefully and believes it to be correct and accurate. However, WTE cannot assume any responsibility for inaccuracies. Furthermore, this information does not give the purchaser of semiconductor devices any license under patent rights to manufacturer. WTE reserves the right to change any or all information herein without further notice.

**WARNING**: DO NOT USE IN LIFE SUPPORT EQUIPMENT. WTE power semiconductor products are not authorized for use as critical components in life support devices or systems without the express written approval.

Won-Top Electronics Co., Ltd. No. 44 Yu Kang North 3rd Road,

Chine Chen Dist., Kaohsiung 806, Taiwan **Phone:** 886-7-822-5408 or 886-7-822-5410

Fax: 886-7-822-5417 Email: sales@wontop.com Internet: http://www.wontop.com

We power your everyday.