1N6620/U/US thru 1N6625/U/US

ULTRAFAST RECOVERY RECTIFIER

<u>SENSITRON</u> SEMICONDUCTOR

TECHNICAL DATA DATA SHEET 5089, REV. A.2

Ultrafast Recovery Rectifier

Qualified per MIL-PRF-19500/585

- · Hermetic, non-cavity glass package
- Metallurgically bonded
- Operating and storage temperature: -65°C to +175°
- All parts are 100% hot solder dipped
- JAN/ JANTX/ JANTXV available per MIL-PRF-19500/585
- "JANS Plus" removes atypical/out of family V_F

AVAILABLE AS

1N, JAN, JANTXV

JANS

JAN EQUIVALENT*

SJ*, SX*, SV*, SS*

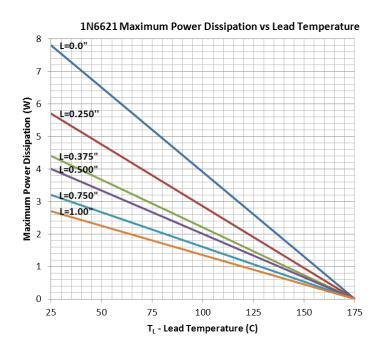
MAX. RATINGS / ELECTRICAL CHARACTERISTICS All ratings are at T_A = 25°C unless otherwise specified.

| Rating | Symbol | Condition | Max | Units |
|---|-----------------------------------|--|---|-------|
| WORKING PEAK REVERSE VOLTAGE 1N6620, U, US 1N6621, U ,US 1N6622, U, US 1N6623, U, US 1N6624 ,U, US 1N6625, U, US | V_{RWM} | | 200 400 600 800 900 1000 | Volts |
| AVERAGE RECTIFIED FORWARD CURRENT 1N6620, U, US thru 1N6622, U, US 1N6623, U, US thru 1N6625, U, US | Io | | 1.2 1.0 | Amps |
| PEAK FORWARD SURGE CURRENT 1N6620, U, US thru 1N6624,U, US 1N6625, U, US | I _{FSM} | T _p =8.3ms | 20 15 | A(pk) |
| MAXIMUM REVERSE CURRENT 1N6620, U, US thru 1N6624,U, US 1N6625, U, US | I _R @ V _{RWM} | T _j = 25 °C | 0.5 1.0 | μAmps |
| MAXIMUM REVERSE CURRENT 1N6620, U, US thru 1N6624,U, US 1N6625, U, US | I _R @ V _{RWM} | T _j = 150 °C | 150 200 | μAmps |
| MAX. PEAK FORWARD VOLTAGE (PULSED) 1N6620, U, US thru 1N6622,U, US 1N6623,U, US & 1N6624,U, US 1N6625, U, US | V _{FM} | I _F =2.0A I _F =1.5μA I _F =1.5μA | 1.60 1.80 1.95 | Volts |
| PEAK RECOVERY CURRENT 1N6620, U, US thru 1N6622,U, US 1N6623,U, US & 1N6624,U, US 1N6625, U, US | I _{RM} | I _F =2A, 100A/μ | 3.5 4.2 5.0 | A(pk) |
| MAXIMUM REVERSE RECOVERY TIME 1N6620, U, US thru 1N6622,U, US 1N6623,U, US & 1N6624,U, US 1N6625, U, US | T _{rr} | I _F =0.5A I _{RM} =1.0A | 30 50 60 | ns |
| FORWARD RECOVERY VOLTAGE 1N6620, U, US thru 1N6622,U, US 1N6623,U, US & 1N6624,U, US 1N6625, U, US | V_{FRM} | I _F =0.5A t _r =12ns | 12 18 30 | Volts |
| THERMAL RESISTANCE (Axial) 1N6620 thru 1N6625 | RθJL | L=.375 | 38 | °C/W |
| THERMAL RESISTANCE (MELF) 1N6620U,US thru 1N6625U,US | Rθ _{JEC} | L=0 | 13 | °C/W |

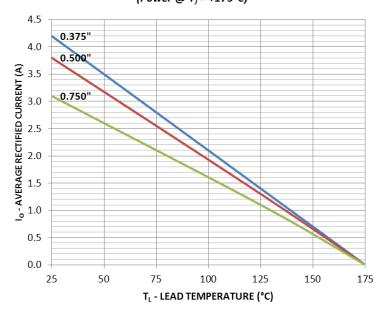
^{*}Sensitron equivalent diodes are manufactured and screened to MIL-PRF-19500 flow and guidelines starting from wafer fabrication through assembly and testing using our specification 7700-4093.

SENSITRON SEMICONDUCTOR

TECHNICAL DATA DATA SHEET 5089, REV. A.2



1N6621 Maximum Current vs Lead Temperature (Power @ T_i = +175°C)

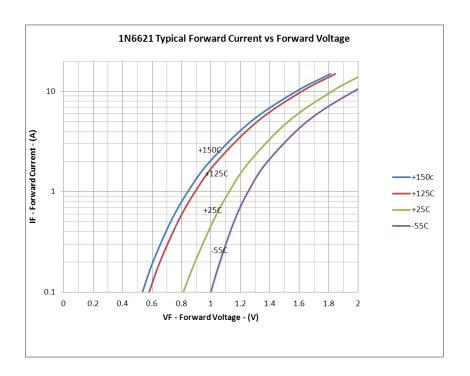


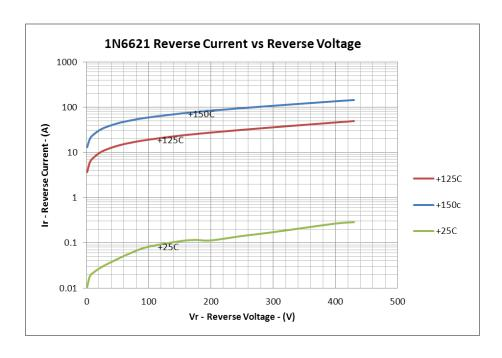


1N6620/U/US thru 1N6625/U/US

ULTRAFAST RECOVERY RECTIFIER

TECHNICAL DATA DATA SHEET 5089, REV. A.2





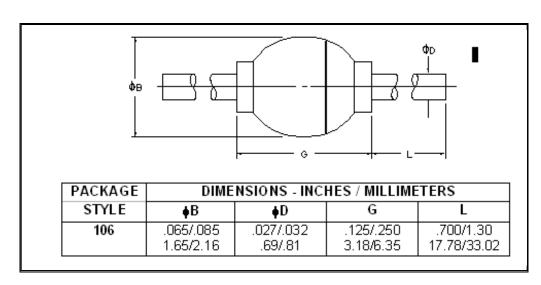


ULTRAFAST RECOVERY RECTIFIER

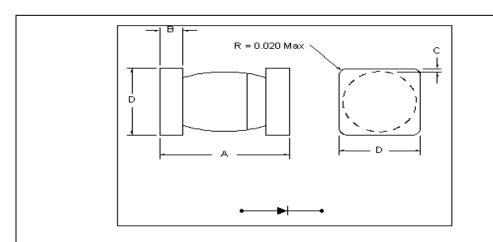
TECHNICAL DATA DATA SHEET 5089, REV. A.2

MECHANICAL DIMENSIONS In Inches / (mm)

AXIAL



MELF (Add "U" or "US" to Part Number)



| PACKAGE | DIMENSIONS - INCHES / MILLIMETERS | | | |
|---------|-----------------------------------|------------|----------|-----------|
| STYLE | Α | В | С | D |
| MELF-A | .168/.200 | 0.019/.028 | .003 Min | .091/.103 |
| | 4.27/5.08 | .48/.71 | .08 Min | 2.31/2.62 |

SENSITRON SEMICONDUCTOR

1N6620/U/US thru 1N6625/U/US

ULTRAFAST RECOVERY RECTIFIER

TECHNICAL DATA
DATA SHEET 5089, REV. A.2

The following part numbers can be purchased in either axial or surface mount devices and screened and tested to the military screening flow. The parts are marked in accordance with the testing performed, example:

| Sensitron Screening Level | *Part Number Leaded Package (example for 1N6620) | *Part Number MELF Package (example for 1N6620) |
|---------------------------|--|--|
| 1N | 1N6620 | 1N6620US or 1N6620US |
| JAN | JAN1N6620 | JAN1N6620US or JAN1N6620U |
| JANTX | JANTX1N6620 | JANTX1N6620US or JANTX1N6620U |
| JANTXV | JANTXV1N6620 | JANTXV1N6620US or JANTXV1N6620U |
| JANS | JANS1N6620 | JANS1N6620US or JANS1N6620U |
| SJ | SJ6620 | SJ6620US or SJ6620U |
| SX | SX6620 | SX6620US or SX620U |
| SV | SV6620 | SV6620US or SV6620U |
| SS | SS6620 | SS6620US or SS6620U |

^{*}Parts can also be ordered Tape & Reel

DISCLAIMER:

- 1- The information given herein, including the specifications and dimensions, is subject to change without prior notice to improve product characteristics. Before ordering, purchasers are advised to contact the Sensitron Semiconductor sales department for the latest version of the datasheet(s).
- 2- In cases where extremely high reliability is required (such as use in nuclear power control, aerospace and aviation, traffic equipment, medical equipment, and safety equipment), safety should be ensured by using semiconductor devices that feature assured safety or by means of users' fail-safe precautions or other arrangement.
- 3- In no event shall Sensitron Semiconductor be liable for any damages that may result from an accident or any other cause during operation of the user's units according to the datasheet(s). Sensitron Semiconductor assumes no responsibility for any intellectual property claims or any other problems that may result from applications of information, products or circuits described in the datasheets.
- 4- In no event shall Sensitron Semiconductor be liable for any failure in a semiconductor device or any secondary damage resulting from use at a value exceeding the absolute maximum rating.
- 5- No license is granted by the datasheet(s) under any patents or other rights of any third party or Sensitron Semiconductor.
- 6- The datasheet(s) may not be reproduced or duplicated, in any form, in whole or part, without the expressed written permission of Sensitron Semiconductor.
- 7- The products (technologies) described in the datasheet(s) are not to be provided to any party whose purpose in their application will hinder maintenance of international peace and safety nor are they to be applied to that purpose by their direct purchasers or any third party. When exporting these products (technologies), the necessary procedures are to be taken in accordance with related laws and regulations.