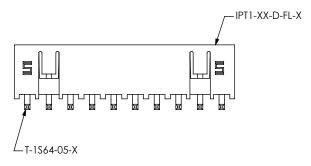
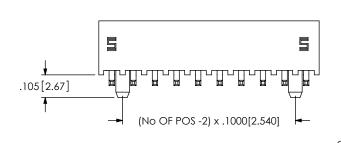


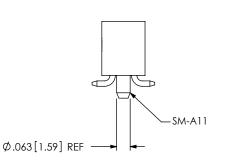


## -FL: FRICTION LOCK OPTION IPT1-110-01-X-D-VS-FL SHOWN

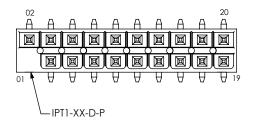


## -A: ALIGNMENT PIN OPTION IPT1-110-01-X-D-VS-A SHOWN

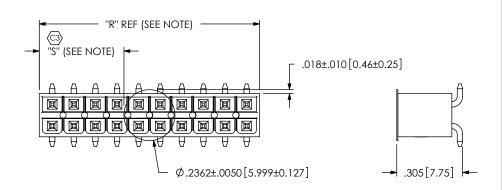




## -PL: POLARIZED OPTION IPT1-110-01-X-D-VS-PL SHOWN

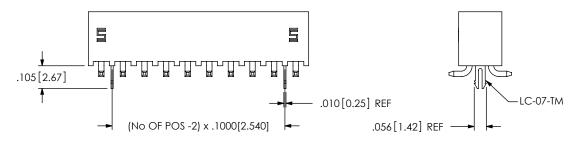


-K: POLYIMIDE FILM PAD OPTION
[AVAILABLE ON POSITIONS -03 THRU -25 ONLY]



-LC: LOCKING CLIP OPTION IPT1-110-01-X-D-VS-LC-FL SHOWN





## PROPRIETARY NOTE

THIS DOCUMENT CONTAINS INFORMATION CONFIDENTIAL AND PROFITEIATE SAMTEC, INC. AND SHALL NOT BE REPRODUCED OR TRANSFERRED TO OTHER DOCUMENTS OR DISCLOSED TO OTHERS OR USED FOR ANY PURPOSE OTHER THAN THAT WHICH IT WAS OBTAINED WITHOUT THE EXPRESSED WRITTEN CONSENT OF SAMTEC, INC.

DO NOT SCALE DRAWING

SHEET SCALE: 2.25:1



520 PARK EAST BLVD, NEW ALBANY, IN 47150 PHONE: 812-944-6733 FAX: 812-948-5047 e-Mail info@SAMTEC.com code 55322

DESCRIPTION:

.100 DOUBLE ROW SHROUDED TERMINAL ASSEMBLY

DWG. NO. 1PT1-1XX-XX-XX-D-VS-XX-XX

BY: DEAN P 11-06-2002 SHEET 2 OF 2

F:\DWG\MISC\MKTG\IPT1-1XX-XX-XX-D-VS-XX-XX-MKT.SLDDRW