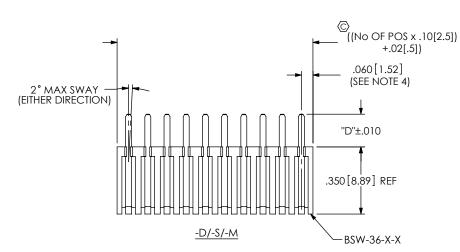
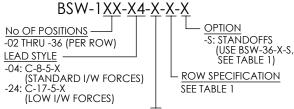


DO NOT SCALE FROM THIS PRINT

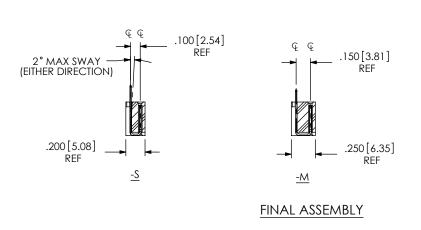


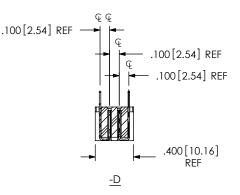


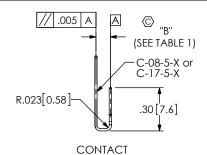
PLATING SPECIFICATION

- -G: 20µ" GOLD IN CONTACT AREA, 3µ" GOLD ON TAIL -T: MATTE TIN CONTACT AND TAIL (STYLE -04 ONLY) -S: 30µ" SELECTIVE GOLD IN CONTACT AREA, MATTE TIN ON TAIL -H: 30µ" HEAVY GOLD IN CONTACT AREA, 3µ" GOLD ON TAIL
- (STYLE -04 ONLY)
- -L: ÌOU" SELECTIVE GOLD IN CONTACT AREA, MATTE TIN ON TAIL

TABLE 1				
ROW / OPTION	"B"	"C"	"D"	USE BODY
– D	.100 [2.54]	_	.165 [4.19]	BSW-36-D
- S	.100 [2.54]	_	.170 [4.32]	BSW-36-S
– M	.150 [3.81]	_	.125 [3.18]	BSW-36-M
-D-S	.100 [2.54]	.15 [3.8]	_	BSW-36-D-S
- S - S	.100 [2.54]	.15 [3.8]	_	BSW-36-S-S







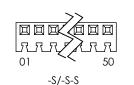
SCALE 1.5: CRITICAL 1 DIMMENSION MUST BE VERIFIED AT BEGINNING, MIDDLE, AND END OF EACH LOT

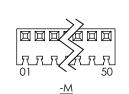
NOTES:

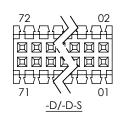
- REPRESENTS A CRITICAL DIMENSION.
 MINIMUM PUSHOUT FORCE: 3lbs.
- 3. MAXIMUM ALLOWABLE BOW: T/B .003[.08] INCH/INCH, S/S .008[0.20] INCH/INCH AFTER ASSEMBLY.
 4. "END WALLS" AFTER CUTTING SHOULD BE .023[.58]

- MAXIMUM CUT FLASH: .010[.25].
 THE IDENTIFICATION SIDE IS TO BE DOWN OR AGAINST. THE FORM TOOLING.

POSITION NUMBER LAYOUT







UNLESS OTHERWISE SPECIFIED. DIMENSIONS ARE IN INCHES. TOLERANCES ARE: DECIMALS **ANGLES**

.XX: ±.01 [.3] .XXX: ±.005 [.13] .XXXX: ±.0020 [.051] 2°

PROPRIETARY NOTE THIS DOCUMENT CONTAINS INFORMATION CONFIDENTIAL AND PROPRIETARY TO SAMTEC, INC. AND SHALL NOT BE REPRODUCED OR TRANSFERRED TO OTHER DOCUMENTS OR DISCLOSED TO OTHERS OR USED FOR ANY PURPOSE OTHER THAN THAT WHICH IT WAS OBTAINED WITHOUT THE EXPRESSED WRITTEN CONSENT OF SAMTEC, INC

DO NOT SCALE DRAWING

MATERIAI · INSULATOR: PET, UL 94 VO, COLOR: BLACK CONTACT: PHOS BRONZE

SHEET SCALE: 2:1

520 PARK EAST BLVD, NEW ALBANY, IN 47150 PHONE: 812-944-6733 FAX: 812-948-5047 e-Mail info@SAMTEC.com code 55322

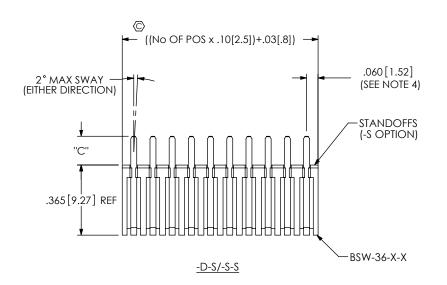
.100 BOTTOM MOUNT SOCKET ASSEMBLY

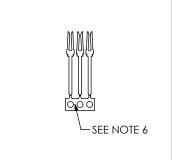
BSW-1XX-X4-X-X

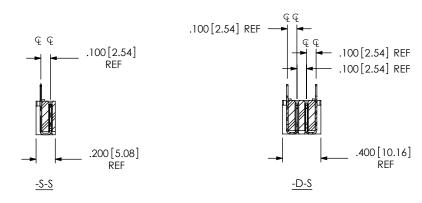
BY: PURVIS 03/31/1998 SHEET 1 OF 2

:\DWG\MISC\MKTG\BSW-1XX-X4-X-X-MKT.SLDDRW

revision am







FINAL ASSEMBLY

PROPRIETARY NOTE

THIS DOCUMENT CONTAINS INFORMATION CONFIDENTIAL AND PROPRIETARY TO SAMTEC, INC. AND SHALL NOT BE REPRODUCED OR TRANSFERRED TO OTHER DOCUMENTS OR DISCLOSED TO OTHERS OR USED FOR ANY PURPOSE OTHER THAN THAT WHICH IT WAS OBTAINED WITHOUT THE EXPRESSED WRITTEN CONSENT OF SAMTEC, INC.

DO NOT SCALE DRAWING

SHEET SCALE: 2:1



520 PARK EAST BLVD, NEW ALBANY, IN 47150 PHONE: 812-944-6733 FAX: 812-948-5047 e-Mail info@SAMTEC.com code 55322

DESCRIPTION:

.100 BOTTOM MOUNT SOCKET ASSEMBLY

DWG NO

BSW-1XX-X4-X-X-X

BY: PURVIS 03/31/1998 SHEET 2 OF 2