

1N4001G - 1N4007G

1.0A GLASS PASSIVATED STANDARD DIODE

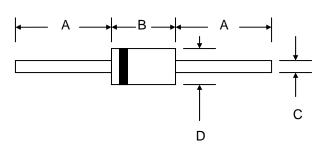


Features

- Glass Passivated Die Construction
- Low Forward Voltage Drop
- High Current Capability
- High Reliability
- High Surge Current Capability

Mechanical Data

- Case: DO-41, Molded Plastic
- Terminals: Plated Leads Solderable per MIL-STD-202, Method 208
- Polarity: Cathode Band
- Weight: 0.35 grams (approx.)
- Mounting Position: Any
- Marking: Type Number
- Lead Free: For RoHS / Lead Free Version, Add "-LF" Suffix to Part Number, See Page 4



DO-41						
Dim	Min	Max				
Α	25.4					
В	4.06	5.21				
С	0.71	0.864				
D	2.00	2.72				
All Dimensions in mm						

Maximum Ratings and Electrical Characteristics @TA=25°C unless otherwise specified

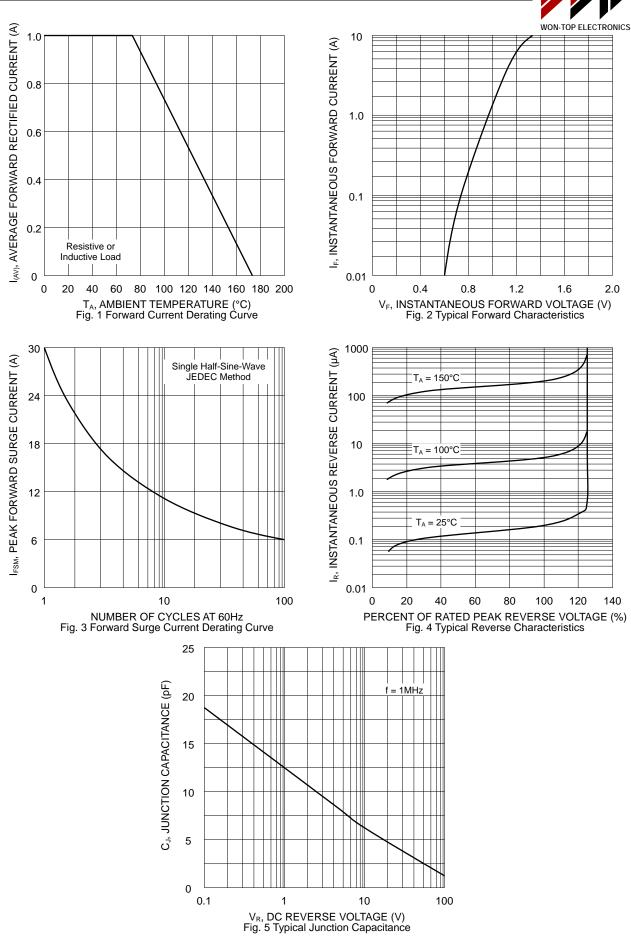
Single Phase, half wave, 60Hz, resistive or inductive load. For capacitive load, derate current by 20%.

Characteristic	Symbol	1N 4001G	1N 4002G	1N 4003G	1N 4004G	1N 4005G	1N 4006G	1N 4007G	Unit
Peak Repetitive Reverse Voltage Working Peak Reverse Voltage DC Blocking Voltage	Vrrm Vrwm Vr	50	100	200	400	600	800	1000	V
RMS Reverse Voltage	VR(RMS)	35	70	140	280	420	560	700	V
Average Rectified Output Current (Note 1) $@T_A = 75^{\circ}C$	lo	1.0					А		
Non-Repetitive Peak Forward Surge Current 8.3ms Single Half Sine-Wave Superimposed on Rated Load (JEDEC Method)	IFSM	30					A		
Forward Voltage $@I_F = 1.0A$	Vfм				1.0				V
Peak Reverse Current $@T_A = 25^{\circ}C$ At Rated DC Blocking Voltage $@T_A = 100^{\circ}C$	lгм	5.0 50					μA		
Typical Junction Capacitance (Note 2)	Сл	8.0					pF		
Typical Thermal Resistance Junction to Ambient (Note 1) Typical Thermal Resistance Junction to Lead (Note 1)	R JA R JL	50 25				°C/W			
Operating and Storage Temperature Range	TJ, TSTG	-65 to +175					°C		

Note: 1. Leads maintained at ambient temperature at a distance of 9.5mm from the case.

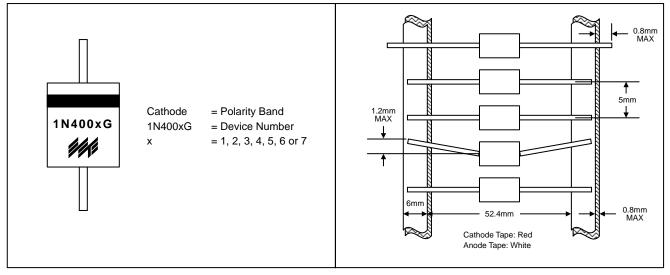
2. Measured at 1.0 MHz and Applied Reverse Voltage of 4.0V D.C.

1N4001G - 1N4007G



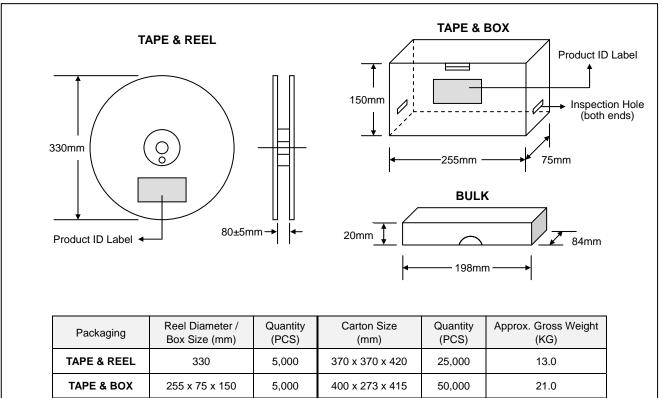


MARKING INFORMATION



TAPING SPECIFICATIONS

PACKAGING INFORMATION



459 x 214 x 256

50,000

19.5

Note: 1. Paper reel, white or gray color. Core material: plastic or metal.

198 x 84 x 20

2. Components are packed in accordance with EIA standard RS-296-E.

1,000

BULK



Product No.	Package Type	Shipping Quantity				
1N400xG-T3	DO-41	5000/Tape & Reel				
1N400xG-TB	DO-41	5000/Tape & Box				
1N400xG	DO-41	1000 Units/Box				

ORDERING INFORMATION

1. 2.

Products listed in **bold** are WTE **Preferred** devices. Shipping quantity given is for minimum packing quantity only. For minimum order quantity, please consult the Sales Department.

3. To order RoHS / Lead Free version (with Lead Free finish), add "-LF" suffix to part number above. For example, 1N4001G-TB-LF.

WON-TOP ELECTRONICS and *we are registered trademarks of Won-Top Electronics Co., Ltd (WTE). WTE has checked all information carefully and believes it to be correct and accurate. However, WTE cannot assume any responsibility for inaccuracies. Furthermore, this information does not give the purchaser of semiconductor devices any license under patent rights to manufacturer. WTE reserves the right to change any or all information herein without further notice.*

WARNING: DO NOT USE IN LIFE SUPPORT EQUIPMENT. WTE power semiconductor products are not authorized for use as critical components in life support devices or systems without the express written approval.

Won-Top Electronics Co., Ltd.

No. 44 Yu Kang North 3rd Road, Chine Chen Dist., Kaohsiung 806, Taiwan Phone: 886-7-822-5408 or 886-7-822-5410 Fax: 886-7-822-5417 Email: sales@wontop.com Internet: http://www.wontop.com

