

UNISONIC TECHNOLOGIES CO., LTD

MC4580

LINEAR INTEGRATED CIRCUIT

DUAL OPERATIONAL AMPLIFIER

DESCRIPTION

The UTC **MC4580** is the dual operational amplifier, specially designed for improving the tone control, which is most suitable for the audio application.

Featuring noiseless, higher gain bandwidth, high output current and low distortion ratio, and it is most suitable not only for acoustic electronic parts of audio pre-amp and active filter, but also for the industrial measurement tools. It is also suitable for the head phone amp at higher output current, and further more, it can be applied for the handy type set operational amplifier of general purpose in application of low voltage single supply type which is properly biased of the input low voltage source.

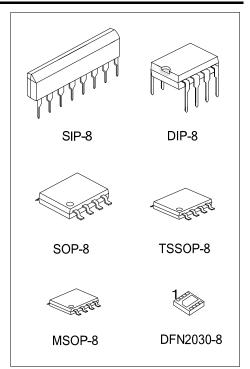
FEATURES

*Operating voltage	(±2V ~ ±18V)
*Low input noise voltage	(0.8µVrms typ.)
*Wide gain bandwidth product	(15MHz typ.)
*Low distortion	(0.0005% typ.)
*Slew rate	(5V/µs typ.)
*Bipolar technology	

ORDERING INFORMATION

Ordering	Ordering Number		Dealing	
Lead Free	Halogen Free	Package	Packing	
MC4580L-D08-T	MC4580G-D08-T	DIP-8	Tube	
MC4580L-G08-T	MC4580G-G08-T	SIP-8	Tube	
MC4580L-S08-R	MC4580G-S08-R	SOP-8	Tape Reel	
MC4580L-P08-R	MC4580G-P08-R	TSSOP-8	Tape Reel	
MC4580L-SM1-R	MC4580G-SM1-R	MSOP-8	Tape Reel	
MC4580L-K08-2030-R	MC4580G-K08-2030-R	DFN2030-8	Tape Reel	

MC4580 <u>G-D08</u> -T (1)Packing Type (2)Package Type (3)Green Package	 (1) T: Tube, R: Tape Reel (2) D08: DIP-8, G08: SIP-8, P08: TSSOP-8, S08: SOP-8, SM1: MSOP-8, K08-2030: DFN2030-8 (3) G: Halogen Free and Lead Free, L: Lead Free
--	--



MARKING

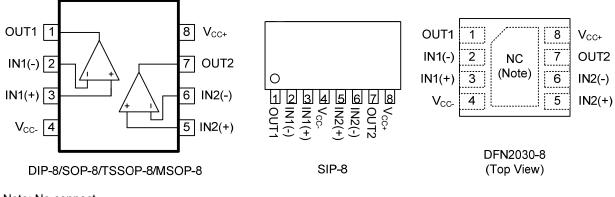
PACKAGE	MARKING
DIP-8	8 7 6 5 UTC □□□□ MC4580 L: Lead Free G: Halogen Free 1 2 3 4
SIP-8	Data Code UTC DDD MC45800 L: Lead Free G: Halogen Free Lot Code 12345678
SOP-8	8 7 6 5 UTC □□□□ L: Lead Free MC4580 L: Lead Free • □□ • • □□ • • □□ • • □□ • • □□ • • □□ • • □□ • • □□ • • □□ • • □□ • • □□ • • □□ • • □□ • • □□ • • □□ • • □□ • • □□ • • □□ • • □ • • • • • • • • • • • • •
MSOP-8	8 7 6 5 UTC □□□□ L: Lead Free MC4580□ → G: Halogen F • □□ ↓ Lot Code 1 2 3
TSSOP-8	$\begin{array}{c c} 1 & & & \\ \hline 1 & & \\ \hline 2 & & \\ \hline 2 & & \\ \hline 3 & & \\ \hline 4 & & \\ \hline 4 & & \\ \hline 4 & & \\ \hline 5 & \hline$
DFN2030-8	MC 4580 ● □□□□ ● Date Code



MC4580

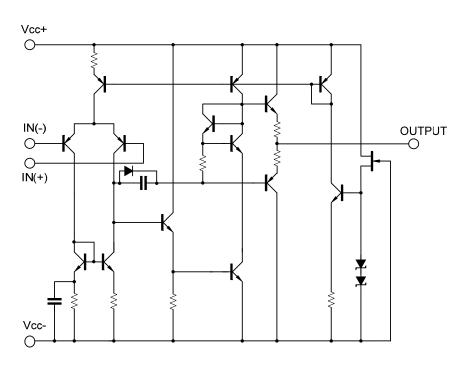
LINEAR INTEGRATED CIRCUIT

PIN CONFIGURATION



Note: No connect.

TEST CIRCUIT





PARAMETER		SYMBOL	RATINGS	UNIT
Supply Voltage		V ⁺ /V ⁻	±18	V
Input Voltage		V _{IN}	±15	V
Differential Input Voltage		V _{I(DIFF)}	±30	V
Output Current		I _{OUT}	±50	mA
Power Dissipation	DIP-8 SIP-8	P₀	750	
	SOP-8		440	
	TSSOP-8		360	mW
	MSOP-8		300	
	DFN2030-8		1300	
Junction Temperature		ТJ	+125	°C
Operating Temperature		T _{OPR}	-40 ~ +85	°C
Storage Temperature		T _{STG}	-40 ~ +125	°C

■ ABSOLUTE MAXIMUM RATINGS (T_A=25°C, unless otherwise specified)

Note Absolute maximum ratings are those values beyond which the device could be permanently damaged. Absolute maximum ratings are stress ratings only and functional device operation is not implied.

■ ELECTRICAL CHARACTERISTICS (V+ /V-=±15V, T_A=25°C, unless otherwise specified)

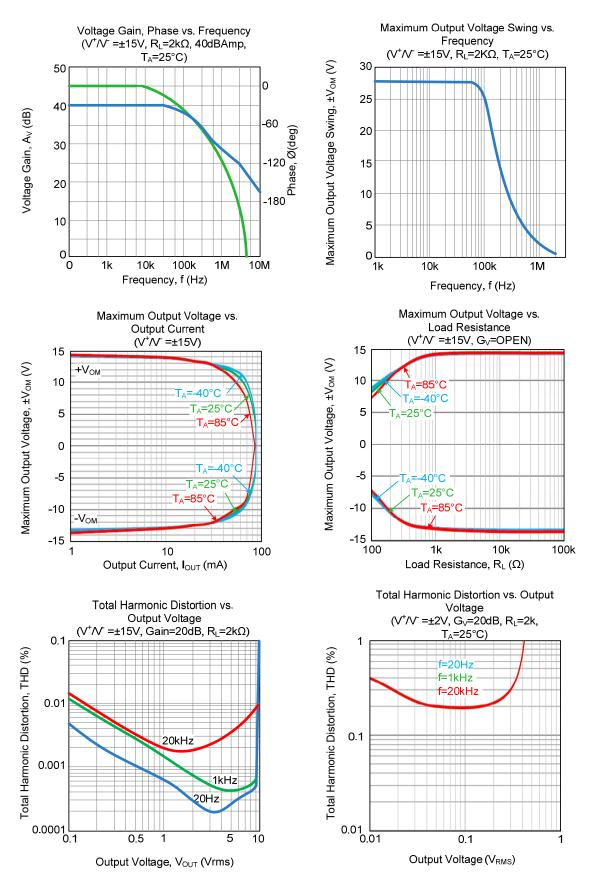
PARAMETER	SYMBOL	TEST CONDITION	MIN	TYP	MAX	UNIT
Input Offset Voltage	VI(OFF)	$R_{S} \leq 10 k\Omega$		0.5	3	mV
Input Offset Current	I _{I(OFF)}			5	200	nA
Input Bias Current	I _{I(BIAS)}			100	500	nA
Large Signal Voltage Gain	Gv	V_{OUT} =±10V, $R_L \ge 2k\Omega$	90	110		dB
Output Voltage Swing	V _{OM}	$R_L \ge 2k\Omega$	±12	±13.5		V
Input Common Mode Voltage	V _{I(CM)}		±12	±13.5		V
Common Mode Rejection Ratio	CMRR	$R_{S} \leq 10 k \Omega$	80	110		dB
Supply Voltage Rejection Ratio	SVR	Rs≦10kΩ	80	110		dB
Operating Current	Icc			6	9	mA
Slew Rate	SR	$R_L \ge 2k\Omega$		5		V/µs
Gain bandwidth Product	GB	f=10KHz		15		MHz
Total Harmonic Distortion	THD	$Gv=20dB,V_{OUT}=5V,R_L=2k\Omega, f=1KHz$		0.0005		%
Input Noise Voltage	eN	RIAA Rs=2.2 kΩ, 30kHzLPF		0.8		μVrms



MC4580

LINEAR INTEGRATED CIRCUIT

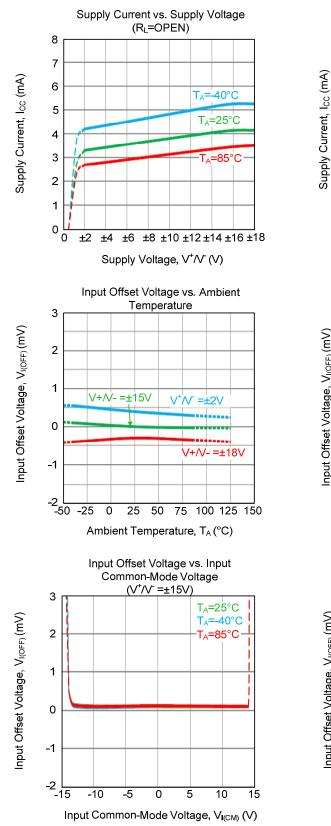
TYPICAL CHARACTERISTICS

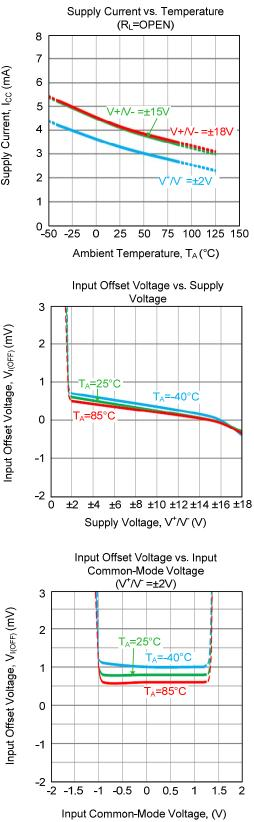




UNISONIC TECHNOLOGIES CO., LTD www.unisonic.com.tw

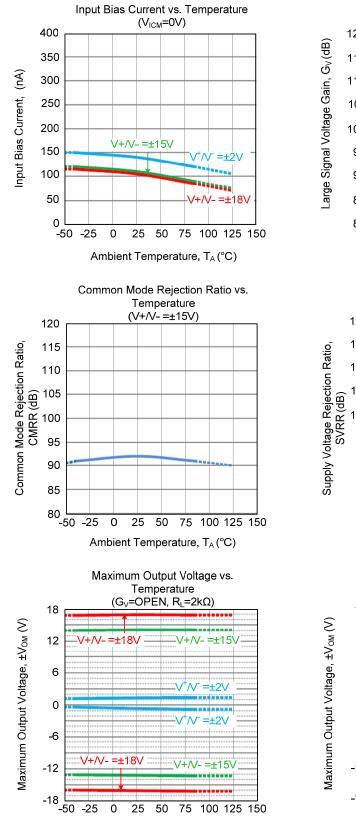
■ TYPICAL CHARACTERISTICS (Cont.)

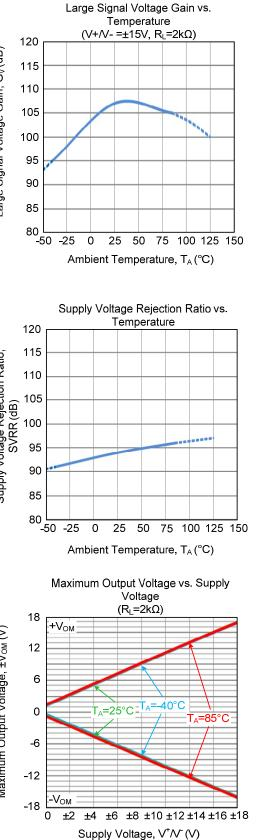






TYPICAL CHARACTERISTICS (Cont.)

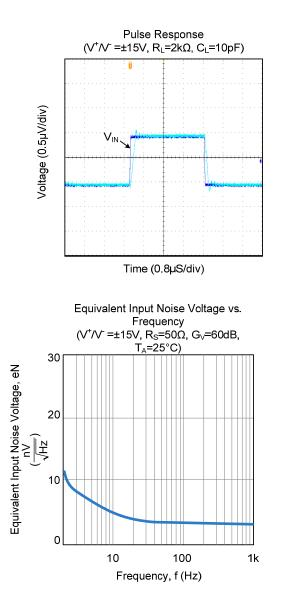


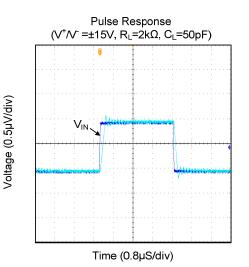




Ambient Temperature, T_A (°C)

■ TYPICAL CHARACTERISTICS (Cont.)





UTC assumes no responsibility for equipment failures that result from using products at values that exceed, even momentarily, rated values (such as maximum ratings, operating condition ranges, or other parameters) listed in products specifications of any and all UTC products described or contained herein. UTC products are not designed for use in life support appliances, devices or systems where malfunction of these products can be reasonably expected to result in personal injury. Reproduction in whole or in part is prohibited without the prior written consent of the copyright owner. UTC reserves the right to make changes to information published in this document, including without limitation specifications and product descriptions, at any time and without notice. This document supersedes and replaces all information supplied prior to the publication hereof.

