## Vishay Dale



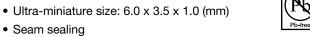
# **Surface Mount Crystal**



This part is an ultra miniature package with size of 6.0 mm x 3.5 mm x 1.0 mm. With its ceramic base and metal cover it provides the durability and reliability necessary for strenuous process like infrared and vapor phase reflow.

#### **FEATURES**

• Ultra-miniature size: 6.0 x 3.5 x 1.0 (mm)

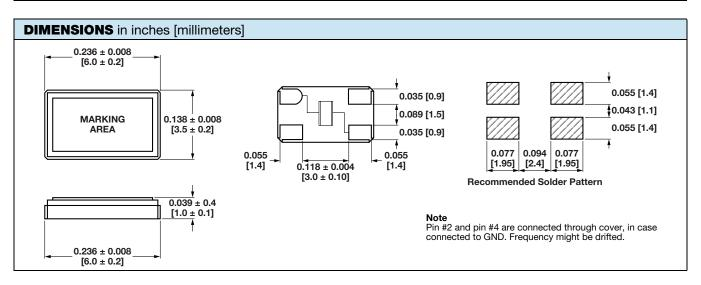




- · Ceramic package
- · Emboss taping
- · Reflow soldering
- Compliant to RoHS directive 2002/95/EC

STANDARD ELECTRICAL SPECIFICATIONS						
PARAMETER	SYMBOL	CONDITION	UNIT	MIN.	TYP.	MAX.
Frequency range	F <sub>O</sub>		MHz	10.000	-	30.000
Frequency tolerance	ΔF/F <sub>O</sub>	at 25 °C	ppm	-	± 30	-
Temperature stability	T <sub>C</sub>	ref. to 25 °C	ppm	-	± 30	-
Operating temperature range	T <sub>OPR</sub>		°C	- 10	-	+ 60
Storage temperature range	T <sub>STG</sub>		°C	- 40	-	+ 85
Shunt capacitance	C <sub>0</sub>		pF	-	-	7
Load capacitance	C <sub>L</sub>	customer specified	pF	10	-	series
Insulation resistance	I <sub>R</sub>	100 V <sub>DC</sub>	MΩ	500	-	-
Drive level	D <sub>L</sub>		μW	-	10	100
Aging	Fa	at 25 °C, per year	ppm	- 5	-	+ 5

EQUIVALENT SERIES RESISTANCE (ESR) AND MODE OF VIBRATION (MODE)						
FREQUENCY RANGE (MHz)	MAX. ESR (Ω)	MODE	FREQUENCY RANGE (MHz)	MAX. ESR ( $\Omega$ )	MODE	
10.000 to 11.999	60	fundamental	19.000 to 19.999	40	fundamental	
12.000 to 12.099	50	fundamental	20.000 to 29.999	35	fundamental	
13.000 to 18.999	45	fundamental	30.000	30	fundamental	



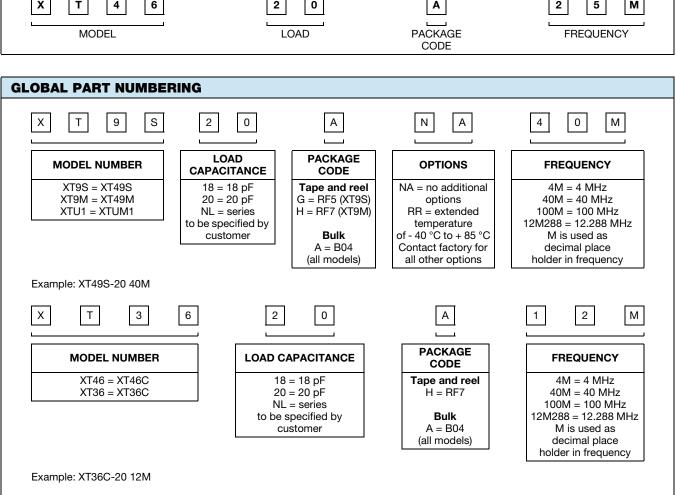
Vishay Dale

### Surface Mount Crystal



ORDERING INFORMAT	TION		
XT46C	-20	25M	e4
MODEL	LOAD blank = series -20 = 20 pF standard -32 = 32 pF	FREQUENCY/MHz	JEDEC LEAD (Pb)-FREE STANDARD

GLOBAL PART NUMBER			
X T 4 6 MODEL	2 0 LOAD	A PACKAGE CODE	2 5 M FREQUENCY



Document Number: 35021 Revision: 09-Mar-10



## **Legal Disclaimer Notice**

Vishay

#### **Disclaimer**

ALL PRODUCT, PRODUCT SPECIFICATIONS AND DATA ARE SUBJECT TO CHANGE WITHOUT NOTICE TO IMPROVE RELIABILITY, FUNCTION OR DESIGN OR OTHERWISE.

Vishay Intertechnology, Inc., its affiliates, agents, and employees, and all persons acting on its or their behalf (collectively, "Vishay"), disclaim any and all liability for any errors, inaccuracies or incompleteness contained in any datasheet or in any other disclosure relating to any product.

Vishay makes no warranty, representation or guarantee regarding the suitability of the products for any particular purpose or the continuing production of any product. To the maximum extent permitted by applicable law, Vishay disclaims (i) any and all liability arising out of the application or use of any product, (ii) any and all liability, including without limitation special, consequential or incidental damages, and (iii) any and all implied warranties, including warranties of fitness for particular purpose, non-infringement and merchantability.

Statements regarding the suitability of products for certain types of applications are based on Vishay's knowledge of typical requirements that are often placed on Vishay products in generic applications. Such statements are not binding statements about the suitability of products for a particular application. It is the customer's responsibility to validate that a particular product with the properties described in the product specification is suitable for use in a particular application. Parameters provided in datasheets and/or specifications may vary in different applications and performance may vary over time. All operating parameters, including typical parameters, must be validated for each customer application by the customer's technical experts. Product specifications do not expand or otherwise modify Vishay's terms and conditions of purchase, including but not limited to the warranty expressed therein.

Except as expressly indicated in writing, Vishay products are not designed for use in medical, life-saving, or life-sustaining applications or for any other application in which the failure of the Vishay product could result in personal injury or death. Customers using or selling Vishay products not expressly indicated for use in such applications do so at their own risk and agree to fully indemnify and hold Vishay and its distributors harmless from and against any and all claims, liabilities, expenses and damages arising or resulting in connection with such use or sale, including attorneys fees, even if such claim alleges that Vishay or its distributor was negligent regarding the design or manufacture of the part. Please contact authorized Vishay personnel to obtain written terms and conditions regarding products designed for such applications.

No license, express or implied, by estoppel or otherwise, to any intellectual property rights is granted by this document or by any conduct of Vishay. Product names and markings noted herein may be trademarks of their respective owners.

# **Material Category Policy**

Vishay Intertechnology, Inc. hereby certifies that all its products that are identified as RoHS-Compliant fulfill the definitions and restrictions defined under Directive 2011/65/EU of The European Parliament and of the Council of June 8, 2011 on the restriction of the use of certain hazardous substances in electrical and electronic equipment (EEE) - recast, unless otherwise specified as non-compliant.

Please note that some Vishay documentation may still make reference to RoHS Directive 2002/95/EC. We confirm that all the products identified as being compliant to Directive 2002/95/EC conform to Directive 2011/65/EU.