

KBPC35P SERIES

35A SINGLE PHASE BRIDGE RECTIFIER

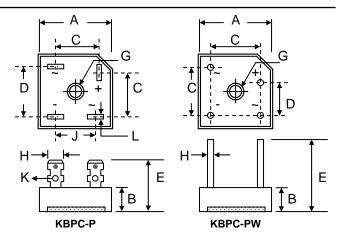


Features

- Diffused Junction
- Low Reverse Leakage Current
- Low Power Loss, High Efficiency
- Heatsink Integrated Epoxy Case for Maximum Heat Dissipation
- Low Thermal Resistance
- High Surge Current Capability
- Recognized File # E157705

Mechanical Data

- Case: Epoxy Case with Heatsink, Available in Both Low Profile and Standard Case Height
- Terminals: Plated Faston Lugs or Wire Leads, Add "W" Suffix to Indicate Wire Leads
- Polarity: As Marked on Case
- Mounting: Through Hole with #10 Screw
- Mounting Torque: 2.0 N.m Max.
- Weight: 21 grams (KBPC-P); 18 grams (KBPC-PW)
- Marking: Type Number
- Lead Free: For RoHS / Lead Free Version,
 Add "-LF" Suffix to Part Number, See Page 4



	KBF Low Profile	PC-P e / Standard	KBPC-PW Low Profile / Standard			
Dim	Min	Max	Min	Max		
Α	28.20	28.80	28.20	28.80		
В	7.50 / 10.77	8.50 / 11.23	7.50 / 10.77	8.50 / 11.23		
С	15.30	17.30	17.10	19.10		
D	17.10	19.10	10.40	12.40		
E	19.00 / 21.50		- 30.50			
G	Hole for #10 screw, 5.08Ø Nominal					
Н	6.35 Typical		0.97Ø	1.07Ø		
J	13.20	15.20				
K	2.5Ø Typical					
L	0.71	0.91				
All Dimension in mm						

Maximum Ratings and Electrical Characteristics @TA=25°C unless otherwise specified

Single Phase, half wave, 60Hz, resistive or inductive load. For capacitive load, derate current by 20%.

Characteristic	Symbol KBPC35							Unit		
Characteristic	Syllibol	00P	01P	02P	04P	06P	08P	10P	12P	Oilit
Peak Repetitive Reverse Voltage Working Peak Reverse Voltage DC Blocking Voltage	VRRM VRWM VR	50	100	200	400	600	800	1000	1200	V
RMS Reverse Voltage	VR(RMS)	35	70	140	280	420	560	700	840	V
Average Rectified Output Current @T _C = 55°C	lo	35							Α	
Non-Repetitive Peak Forward Surge Current 8.3ms Single Half Sine-Wave Superimposed on Rated Load (JEDEC Method)	IFSM	400						А		
Forward Voltage per leg @I _F = 17.5A	VFM	1.1				V				
Peak Reverse Current $@T_C = 25^{\circ}C$ At Rated DC Blocking Voltage $@T_C = 125^{\circ}C$	lгм	10 500				μΑ				
I ² t Rating for Fusing (t < 8.3ms)	l ² t	660			A ² s					
Typical Junction Capacitance (Note 1)	Cı	300						pF		
Typical Thermal Resistance (Note 2)	R JC	1.4						°C/W		
RMS Isolation Voltage, t = 1min	Viso	2500						V		
Operating and Storage Temperature Range	ТJ, Tsтg	-55 to +150						°C		

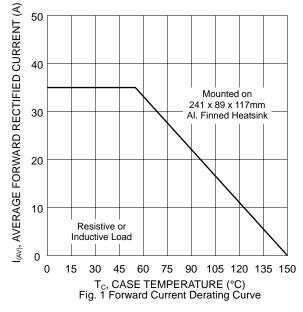
Note: 1. Measured at 1.0 MHz and applied reverse voltage of 4.0V D.C.

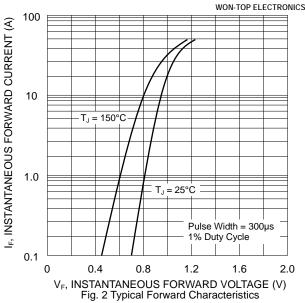
2. Thermal resistance junction to case, mounted on 241 x 89 x 117mm Al. heatsink.

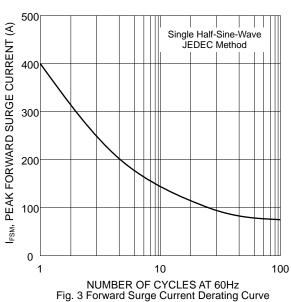
© Won-Top Electronics Co., Ltd. Revision: September, 2012

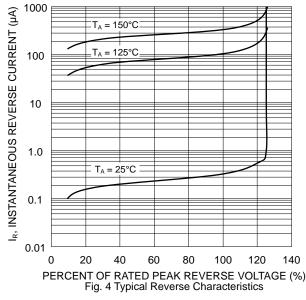
KBPC35P SERIES

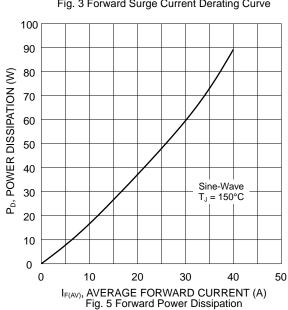


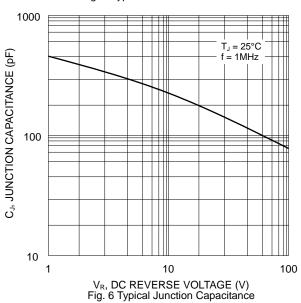














MARKING INFORMATION

KBPC-P

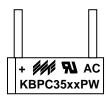


KBPC35xxP = Device Number

xx = 00, 01, 02, 04, 06, 08, 10 or 12

Polarity = As Marked on Body

KBPC-PW



KBPC35xxPW = Device Number

xx = 00, 01, 02, 04, 06, 08, 10 or 12

Polarity = As Marked on Body

PACKAGING INFORMATION

BULK

Case Style	Inner Box Size L x W x H (mm)	Quantity (PCS)	Carton Size L x W x H (mm)	Quantity (PCS)	Approx. Gross Weight (KG)
КВРС-Р	195 x 195 x 40	50	405 x 205 x 240	500	12.0
KBPC-PW	195 x 195 x 40	50	405 x 205 x 240	500	11.0

Note: 1. Paper box, white or brown color.



ORDERING INFORMATION

Product No.	Package Type	Shipping Quantity
KBPC35xxP	Square Bridge	50 Units/Box
KBPC35xxPW	Square Bridge	50 Units/Box

- Shipping quantity given is for minimum packing quantity only. For minimum order quantity, please consult the Sales Department.
- order quantity, please consult the Sales Department.

 To order RoHS / Lead Free version (with Lead Free finish), add "-LF" suffix to part number above. For example, KBPC3500P-LF.

WON-TOP ELECTRONICS and are registered trademarks of Won-Top Electronics Co., Ltd (WTE). WTE has checked all information carefully and believes it to be correct and accurate. However, WTE cannot assume any responsibility for inaccuracies. Furthermore, this information does not give the purchaser of semiconductor devices any license under patent rights to manufacturer. WTE reserves the right to change any or all information herein without further notice.

WARNING: DO NOT USE IN LIFE SUPPORT EQUIPMENT. WTE power semiconductor products are not authorized for use as critical components in life support devices or systems without the express written approval.

Won-Top Electronics Co., Ltd. No. 44 Yu Kang North 3rd Road,

Chine Chen Dist., Kaohsiung 806, Taiwan **Phone:** 886-7-822-5408 or 886-7-822-5410

Fax: 886-7-822-5417 Email: sales@wontop.com Internet: http://www.wontop.com

We power your everyday.