



3.0A STANDARD DIODE



Features

- Diffused Junction
- Low Forward Voltage Drop
- High Current Capability
- High Reliability
- High Surge Current Capability

Mechanical Data

Case: DO-201AD, Molded Plastic

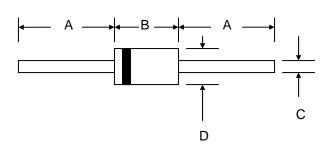
Terminals: Plated Leads Solderable per

MIL-STD-202, Method 208

Polarity: Cathode BandWeight: 1.2 grams (approx.)

Mounting Position: AnyMarking: Type Number

Lead Free: For RoHS / Lead Free Version,
 Add "-LF" Suffix to Part Number, See Page 4



DO-201AD				
Dim	Min	Max		
Α	25.4	_		
В	7.20	9.50		
C	1.20	1.30		
D	4.80	5.30		
All Dimensions in mm				

Maximum Ratings and Electrical Characteristics @TA=25°C unless otherwise specified

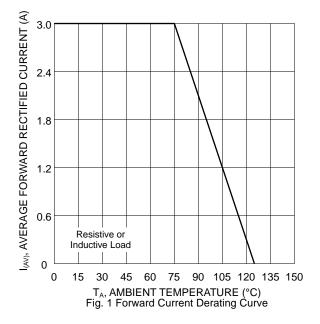
Single Phase, half wave, 60Hz, resistive or inductive load. For capacitive load, derate current by 20%.

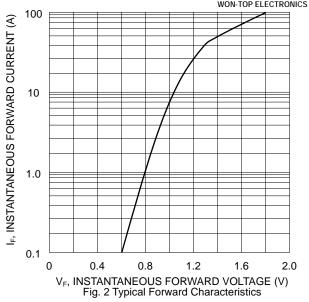
Characteristic	Symbol	1N 5400	1N 5401	1N 5402	1N 5404	1N 5406	1N 5407	1N 5408	Unit
Peak Repetitive Reverse Voltage Working Peak Reverse Voltage DC Blocking Voltage	VRRM VRWM VR	50	100	200	400	600	800	1000	V
RMS Reverse Voltage	VR(RMS)	35	70	140	280	420	560	700	V
Average Rectified Output Current (Note 1) @T _A = 75°C	lo				3.0				А
Non-Repetitive Peak Forward Surge Current 8.3ms Single Half Sine-Wave Superimposed on Rated Load (JEDEC Method)	IFSM				200				А
Forward Voltage @I _F = 3.0A	VFM				1.0				V
	IRM				5.0 100				μΑ
Typical Junction Capacitance (Note 2)	Cı				30				pF
Typical Thermal Resistance Junction to Ambient (Note 1)	R JA	20					°C/W		
Operating Temperature Range	TJ			-6	65 to +12	25			°C
Storage Temperature Range	Тѕтс	-65 to +150					°C		

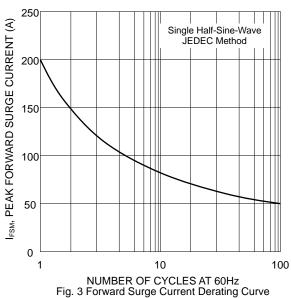
Note: 1. Leads maintained at ambient temperature at a distance of 9.5mm from the case.

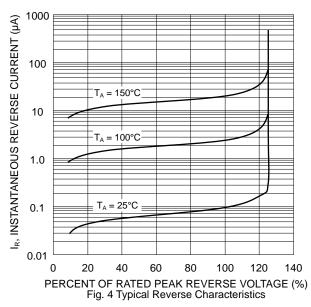
2. Measured at 1.0 MHz and Applied Reverse Voltage of 4.0V D.C.











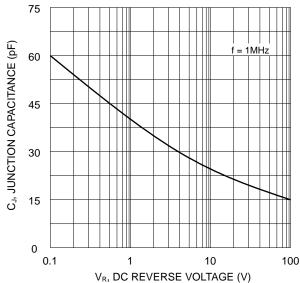
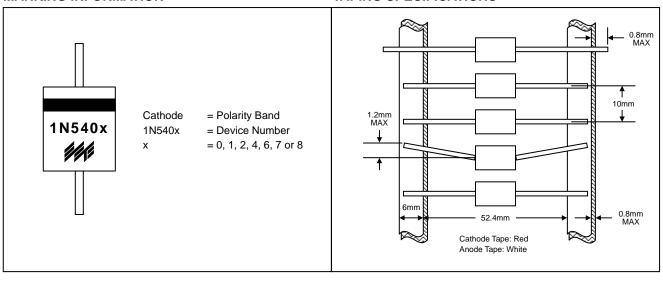


Fig. 5 Typical Junction Capacitance

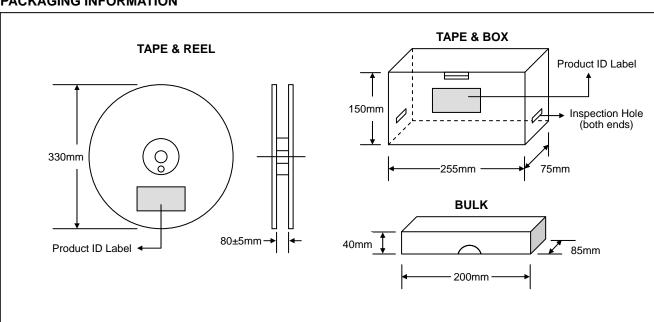


MARKING INFORMATION

TAPING SPECIFICATIONS



PACKAGING INFORMATION



Packaging	Reel Diameter / Box Size (mm)	Quantity (PCS)	Carton Size (mm)	Quantity (PCS)	Approx. Gross Weight (KG)
TAPE & REEL	330	1,200	370 x 370 x 420	6,000	10.0
TAPE & BOX	255 x 75 x 150	1,200	400 x 273 x 415	12,000	17.0
BULK	200 x 85 x 40	500	459 x 214 x 256	12,500	16.0

Note: 1. Paper reel, white or gray color. Core material: plastic or metal.
2. Components are packed in accordance with EIA standard RS-296-E.



ORDERING INFORMATION

Product No.	Package Type	Shipping Quantity
1N540x-T3	DO-201AD	1200/Tape & Reel
1N540x-TB	DO-201AD	1200/Tape & Box
1N540x	DO-201AD	500 Units/Box

- Products listed in **bold** are WTE **Preferred** devices. Shipping quantity given is for minimum packing quantity only. For minimum order quantity, please consult the Sales Department. 2.
- 3. To order RoHS / Lead Free version (with Lead Free finish), add "-LF" suffix to part number above. For example, 1N5401-TB-LF.

WON-TOP ELECTRONICS and are registered trademarks of Won-Top Electronics Co., Ltd (WTE). WTE has checked all information carefully and believes it to be correct and accurate. However, WTE cannot assume any responsibility for inaccuracies. Furthermore, this information does not give the purchaser of semiconductor devices any license under patent rights to manufacturer. WTE reserves the right to change any or all information herein without further notice.

WARNING: DO NOT USE IN LIFE SUPPORT EQUIPMENT. WTE power semiconductor products are not authorized for use as critical components in life support devices or systems without the express written approval.

Won-Top Electronics Co., Ltd. No. 44 Yu Kang North 3rd Road,

Chine Chen Dist., Kaohsiung 806, Taiwan

Phone: 886-7-822-5408 or 886-7-822-5410

Fax: 886-7-822-5417 Email: sales@wontop.com Internet: http://www.wontop.com

We power your everyday.