

1704928

https://www.phoenixcontact.com/in/products/1704928

Please be informed that the data shown in this PDF document is generated from our Online Catalog. Please find the complete data in the user documentation. Our General Terms of Use for Downloads are valid.



Panel feed-through, Range of articles: Sunclix, Device connector, front mounting, number of positions: 1, min. conductor cross section: 6 mm<sup>2</sup>, Connection method: Crimp, Type of contact:

### Your advantages

- · High-quality materials ensure a high degree of reliability and long-term stability
- · Maximum system efficiency with proven, low-loss SUNCLIX contacts
- · International approvals enable worldwide use



1704928

https://www.phoenixcontact.com/in/products/1704928

### **Commercial Data**

Item number	1704928
Packing unit	1,000 pc
Minimum order quantity	1,000 pc
Sales Key	ABL
Product Key	ABLBFA
Catalog Page	Page 421 (C-2-2013)
GTIN	4046356746212
Weight per Piece (including packing)	2.416 g
Weight per Piece (excluding packing)	4.6 g
Customs tariff number	85359000
Country of origin	DE



1704928

https://www.phoenixcontact.com/in/products/1704928

#### **Technical Data**

#### Notes

### Safety note

Safety note

- WARNING: Commission properly functioning products only.
   The products must be regularly inspected for damage.
   Decommission defective products immediately. Replace damaged products. Repairs are not possible.
- WARNING: Only electrically qualified personnel may install and operate the product. They must observe the following safety notes. The qualified personnel must be familiar with the basics of electrical engineering. They must be able to recognize and prevent danger. The relevant symbol on the packaging indicates that only personnel familiar with electrical engineering are allowed to install and operate the product.

WARNING: The connectors may not be plugged in or disconnected under load. Ignoring the warning or improper use may damage persons and/or property.

- The products are suitable for applications in plant, controller, and electrical device engineering.
- Assembled products may not be manipulated or improperly opened.
- Only use mating connectors that are specified in the technical data of the standards listed (e.g. the ones listed in the product accessories online at phoenixcontact.com/products).
- When using the product in direct connection with third-party manufacturers, the user is responsible.
- For operating voltages > 50 V AC, conductive connector housings must be grounded
- Ensure that the protective or functional ground has been properly connected.
- Observe the corresponding technical data. You will find information:
- o On the product
- o On the packing label
- o In the supplied documentation
- o Online at phoenixcontact.com/products under the product
- The installation notes/Design In documents online on the download page at phoenixcontact.com/products must be observed for this product.
- Use a protective cap to protect connectors that are not in use. The suitable accessories are available online in the accessory section of the product at phoenixcontact.com/products
- The connector warms up in normal operation. Depending on the ambient conditions, the surface of the connector can continue to warm up. In this case, the user is responsible for posting warnings (e.g. DIN EN ISO 13732-1:2008-12).
- Operate the connector only when it is fully plugged in and interlocked.
- Ensure that when laying the cable, the tensile load on the connectors does not exceed the upper limit specified in the standards.



1704928

https://www.phoenixcontact.com/in/products/1704928

	<ul> <li>Observe the minimum bending radius of the cable. Lay the cable without twisting it.</li> </ul>
Product properties	
Product type	Panel feed-through
Number of positions	1
Insertion force	≤ 20 N (uninstalled state)
Insulation characteristics	
Degree of pollution	2
Dimensions	
Dimensional drawing	28.8 7 5.5
Width	7 mm
Height	7.7 mm
Length	28.8 mm
Electrical properties	
Maximum load current	40 A (for 6 mm²)
Rated voltage (II/2)	1000 V
Rated voltage (III/2)	1500 V
Rated surge voltage (II/2)	12 kV
Rated surge voltage (III/2)	12 kV
Rated surge voltage (III/3)	16 kV
Rated current (6.0 mm²)	35 A
Contact resistance	0.45 mΩ
Contact resistance	≤ 0.45 mΩ (when plugged in)
Mechanical properties  Mechanical data	
Insertion force	≤ 20 N (uninstalled state)
Withdrawal force	≤ 20 N (uninstalled state)
Material specifications	
Flammability rating according to UL 94	V0
Insulating material group	I / CTI 600
Contact surface	Silver Ag
Contact material	Cu
Contact surface material	Ag
Connector	
Insertion/withdrawal cycles	100



1704928

https://www.phoenixcontact.com/in/products/1704928

### Cable / line

#### Cable structure

Single wire, cross section	6 mm²
Stripping length of the individual wire	8 mm +1 mm

### Ambient conditions

Degree of protection (when plugged in)	IP66 / IP68 (2 m / 24 h)
Degree of protection (not plugged in)	IP20
Ambient temperature (operation)	-40 °C 85 °C (installed with PVHSG)
Ambient temperature (assembly)	-25 °C 50 °C

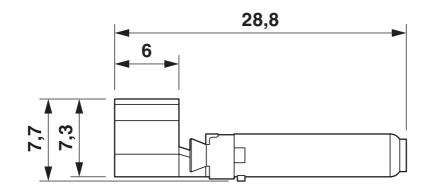


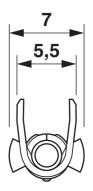
1704928

https://www.phoenixcontact.com/in/products/1704928

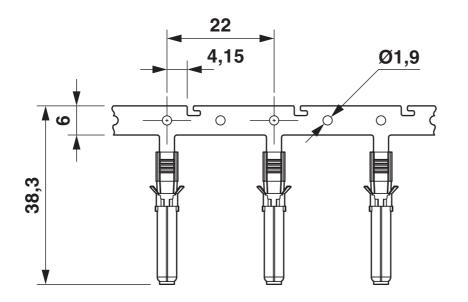
### Drawings

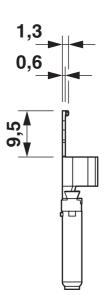
### Dimensional drawing





Dimensional drawing







1704928

https://www.phoenixcontact.com/in/products/1704928

### Classifications

UNSPSC 21.0

### **ECLASS**

	ECLASS-9.0	27440204		
	ECLASS-10.0.1	27440204		
	ECLASS-11.0	27440204		
ETIM				
	ETIM 8.0	EC000796		
UN	ISPSC			

39121500



1704928

https://www.phoenixcontact.com/in/products/1704928

### **Environmental Product Compliance**

China RoHS	Environmentally friendly use period: unlimited = EFUP-e
	No hazardous substances above threshold values



1704928

https://www.phoenixcontact.com/in/products/1704928

### Accessories

### Assembly tool

Assembly tool - UNIFOX SR 6 - 1200137 https://www.phoenixcontact.com/in/products/1200137



Mounting pliers for snapping the SUNCLIX crimp contacts into the plastic housing, curved  $35^\circ$ , suitable for a conductor diameter of  $4.2~\text{mm}\dots6.0~\text{mm}$ .

### Photovoltaic connector

Photovoltaic connector - PV-FT-C2M-HSG - 1704925 https://www.phoenixcontact.com/in/products/1704925



Panel feed-through, Range of articles: Sunclix, Photovoltaic connector, housing material: PPE, color: black, number of positions: 1, rated voltage: 1000 V DC, rated current: 40 A, Connection method: Crimp, Type of contact: Pin



1704928

https://www.phoenixcontact.com/in/products/1704928

### Protective cap

Protective cap - PV-C PROTECTION CAP - 1785430 https://www.phoenixcontact.com/in/products/1785430



Photovoltaic connector, Range of articles: Sunclix, Protective cap, color: black. self-sealing, without interlock, set consisting of: 1 protective cap for connector side and 1 protective cap for coupling side

### Nut

Nut - PV-FT-C NUT BK - 1775880 https://www.phoenixcontact.com/in/products/1775880



Panel feed-through, Range of articles: Sunclix, Nut, number of positions: 0



1704928

https://www.phoenixcontact.com/in/products/1704928

### Crimping pliers

Crimping pliers - CRIMPFOX-P SR 6 - 1212755 https://www.phoenixcontact.com/in/products/1212755



Crimping pliers, for SUNCLIX solar crimp connectors 2.5 ... 6 mm<sup>2</sup>, unlockable pressure lock, precise parallel crimping, lateral entry, B crimp, incl. positioning tool

Phoenix Contact 2022 © - all rights reserved https://www.phoenixcontact.com

PHOENIX CONTACT (I) Pvt. Ltd. A-58/2, Okhla Industrial Area, Phase - II, New Delhi-110 020

+91.1275.71420 info@phoenixcontact.co.in