



(1.27 mm) .050"

FW-SM SERIES

SMT MICRO BOARD STACKER

SPECIFICATIONS

For complete specifications and recommended PCB layouts see www.samtec.com?FW-SM

Insulator Material:

Black Liquid Crystal Polymer Terminal Material: Phosphor Bronze

Plating:

Plating: Sn or Au over 50 µ" (1.27 µm) Ni Operating Temp Range: -55 °C to +125 °C RoHS Compliant: Yes

PROCESSING

Lead-Free Solderable:

Yes SMT Lead Coplanarity: (0.10 mm) .004" max (02-30) (0.15 mm) .006" max (31-50)* *(.004" stencil solution may be available; contact IPG@samtec.com)

RECOGNITIONS

For complete scope of recognitions see www.samtec.com/quality



ALSO AVAILABLE (MOQ Required)

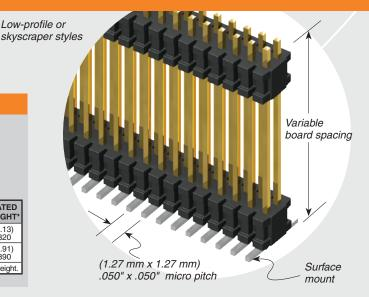
Smaller stack heights

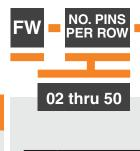
Board Mates:

.P, FLE

Cable Mates:

APPLICATIONS MATED HEIGHT CLP **LEAD STYLE** MATED CLP HEIGHT (8.13)FW-XX-03-X-X-233-065 .320 -02 (9.91) .390 FW-XX-03-X-X-303-065 *Processing conditions will affect mated height







LEAD

STYLE

PLATING

OPTION

= 10 µ" (0.25 µm)

Gold on post,

Matte Tin on tail

G

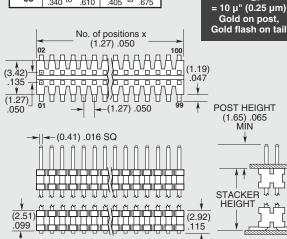
Gold on post,

(1.65).065

MÍN

HEIGHT

LEAD STYLE	STACKER HEIGHT	STACKER HEIGHT
-03	(5.46) to (8.51) .215 to .335	(7.11) to (10.16) .280 to .400
-05	(8.64) to (15.49) .340 to .610	(10.29) to (17.15) .405 to .675



·"XXX" = Stacker Height Gold flash on post (in inches) Matte Tin on tail

Example: -250 .250

(4.76)

.188

TT

-ES

IJŢ

-EP

(4.27) .168

(3.05)

.120

STACKER

HEIGHT

(6.35 mm)

-"XXX" = Post Height

HEIGHT

(in inches) (1.65 mm) .065" minimum

Example: -065 = (1.65 mm) .065

(3.45)

.136

(5.08)

.200

П

(0.86)

.034

(0.76)

.030

(0.89)

DIA

(1.91) .075

(4.06)

.160

= End Shroud (-075 post height only Mate only with CLP) (5.46 mm) .215" to (15.49 mm) .610" stacker height only 9 pins/row min.

OPTION

-EP = End Shroud with Guide Post -075 post height only Mate only with CLP.)

(5.46 mm) .215" to (15.49 mm) .610" stacker height only) 9 pins/row min.

–A

= Alignment Pin (3 positions min.) (5.46 mm) .215" to (15.75 mm) .620" stacker height only

= Pick & Place Pad (5 positions min.)

= Tape & Reel (Max overall height = Post+Stacker Height+ Pad+Alignment Pin = .700 (17.78))

For added mechanical stability, Samtec recommends mechanical board spacers be used in applications with gold or selective gold plated connectors. Contact ipg@samtec.com for more information

This Series is non-standard, non-returnable.

WWW.SAMTEC.COM