





SINGLE PHASE HALL EFFECT LATCH

Description

The DIODES™ AH375 is an integrated Hall-Effect latched sensor designed for electronic commutation of brush-less DC motor applications. The device includes an on-chip Hall voltage generator for magnetic sensing, a comparator that amplifies the Hall voltage, and a Schmitt trigger to provide switching hysteresis for noise rejection, and open drain output. An internal band-gap regulator provides a temperature compensated supply voltage for internal circuits and allows a wide operating supply range.

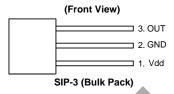
When the magnetic flux density (**B**) is larger than operate point (**Bop**), output is switched on (OUT pin is pulled low). The output state is held on until a magnetic flux density reversal falls below Brp. When **B** is less than Brp, the output is switched off.

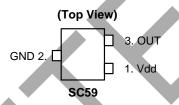
The AH375 is available in SIP-3 (Ammo Pack), SIP-3 (Bulk Pack) and SC59 packages.

Features

- Bipolar Hall-Effect Latch Sensor
- 2.2V to 20V DC Operating Voltage
- Temperature Compensation
- · Open Drain Pre-Driver
- 25mA Maximum Output Sink Current
- Operating Temperature: -40°C to +125°C
- SIP-3 (Ammo Pack), SIP-3 (Bulk Pack) and SC59 Packages (SC59 is Commonly Known as SOT23 in Asia)
- Totally Lead-Free & Fully RoHS Compliant (Notes 1 & 2)
- Halogen and Antimony Free. "Green" Device (Note 3)
- For automotive applications requiring specific change control (i.e. parts qualified to AEC-Q100/101/104/200, PPAP capable, and manufactured in IATF 16949 certified facilities), please contact us or your local Diodes representative. https://www.diodes.com/quality/product-definitions/

Pin Assignments





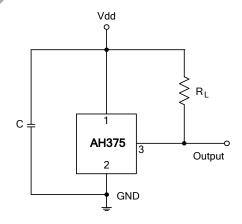
Applications

- · Brush-less DC motors
- · Brush-less DC fans
- Revolution counting
- · Speed measurements

Notes:

- 1. No purposely added lead. Fully EU Directive 2002/95/EC (RoHS), 2011/65/EU (RoHS 2) & 2015/863/EU (RoHS 3) compliant.
- 2. See https://www.diodes.com/quality/lead-free/ for more information about Diodes Incorporated's definitions of Halogen- and Antimony-free, "Green" and Lead-free
- 3. Halogen- and Antimony-free "Green" products are defined as those which contain <900ppm bromine, <900ppm chlorine (<1500ppm total Br + Cl) and <1000ppm antimony compounds.

Typical Applications Circuit

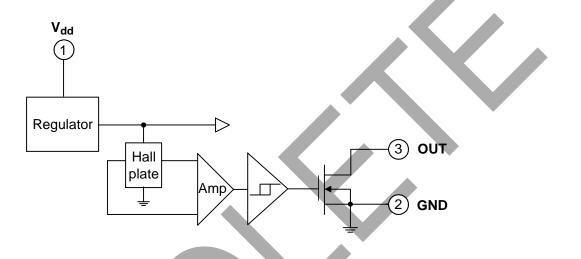




Pin Descriptions

Pin Name	P/I/O	Pin #	Description
Vdd	Р	1	Positive Power Supply
GND	Р	2	Ground
OUT	0	3	Output Pin

Functional Block Diagram



Absolute Maximum Ratings (TA = +25°C)

Symbol	Characteristics		Values	Unit
Vdd	Supply Voltage		20	V
В	Magnetic Flux Density		Unl	imited
V_{DS}	Output OFF Voltage		30	V
ld	Output "On" Current	Continuous	25	mA
Ts	Storage Temperature Range		-65 to +150	°C
$T_{J(MAX)}$	Maximum Junction Temperature		+150	°C
		SIP-3 (Ammo Pack)	550	
P _D	Package Power Dissipation	SIP-3 (Bulk Pack)	550	mW
		SC59	230	
		SIP-3 (Ammo Pack)	227	
θ_{JC}	Thermal Resistance	SIP-3 (Bulk Pack)	227	°C/W
		SC59	543	

Recommended Operating Conditions

Symbol	Parameter	Conditions	Min	Max	Unit
Vdd	Supply Voltage (Note 4)	Operating	2.2	20	V
T _A	Operating Ambient Temperature	Operating	-40	+125	°C

Notes: 4. The output of IC will be switched after the supply voltage is over 2.2V, but the magnetic characteristics won't be normal until the supply is over 2.5V.



Electrical Characteristics (TA = +25°C, Vdd = 12V)

Symbol	Characteristic	Test Conditions	Min	Тур.	Max	Unit
V _{DS} (SAT)	Output Saturation Voltage	I _{OUT} = 20mA	=	300	700	mV
loff	Output Leakage Current	Vdd = 14V	-	<0.1	10	μΑ
ldd	Supply Current	Output Open	II.	2	4	mA

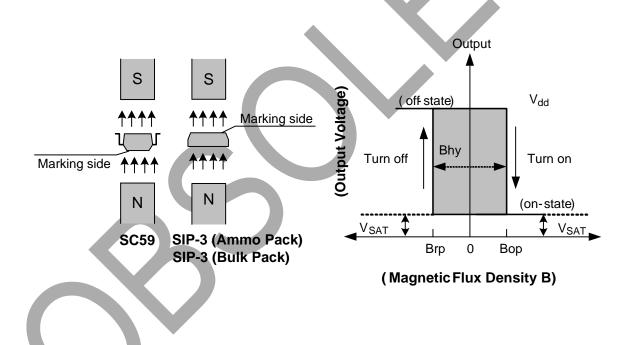
Magnetic Characteristics (T_A = +25°C, Vdd = 2.5V to 20V, Note 5)

(1mT = 10 Gauss)

Symbol	Parameter	Min	Тур.	Max	Unit
Bops(South Pole to Brand Side)	Operation Point	5	30	60	Gauss
Brps(South Pole to Brand Side)	Release Point	-60	-30	-5	Gauss
Bhy(Bopx - Brpx)	Hysteresis	-	60	-	Gauss

Notes: 5. Magnetic characteristics may vary with supply voltage, operating temperature and after soldering.

Operating Characteristics

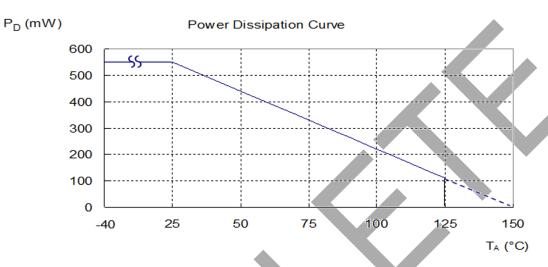




Performance Characteristics

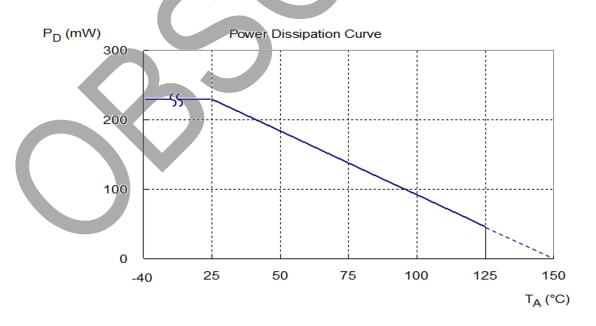
(1) SIP-3 (Ammo Pack), SIP-3 (Bulk Pack)

T _A (°C)	25	50	60	70	80	85	90	95	100
P _D (mW)	550	440	396	352	308	286	264	242	220
T _A (°C)	105	110	115	120	125	130	135	140	150
$P_D(mW)$	198	176	154	132	110	88	66	44	0



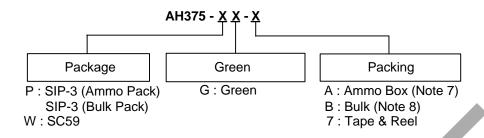
(2) SC59 (Commonly Known as SOT23 in Asia)

T _A (°C)	25	50	60	70	80	85	90	100	110	120	130	140	150
P _D (mW)	230	184	166	147	129	120	110	92	74	55	37	18	0





Ordering Information



Part Number	Part Number Suffix	Dookses Code	kana Cada Backana (Note 6)		king
Part Number	Part Number Sumx	Package Code	Package (Note 6)	Qty.	Carrier
AH375-PG-A	-A	Р	SIP-3 (Ammo Pack)	4000	Box
AH375-PG-B	-B	Р	SIP-3 (Bulk Pack)	1000	Bulk
AH375-WG-7	-7	W	SC59	3000	Tape & Reel

Notes:

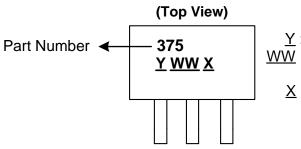
- 6. Pad layout as shown on Diodes Incorporated's suggested pad layout document, which can be found on our website at http://www.diodes.com/package-outlines.html.
- 7. Ammo Box is for SIP-3 Spread Lead. 8. Bulk is for SIP-3 Straight Lead.





Marking Information

(1) Package Types: SIP-3 (Ammo Pack), SIP-3 (Bulk Pack)



Y: Year: 0~9

<u>WW</u>: Week: 01~52, "52" represents

52 and 53 week

X: Internal Code: A~Z: Green

a~z : Lead Free

Part Number	Package	Identification Code
AH375	SIP-3 (Ammo Pack)	375
AH375	SIP-3 (Bulk Pack)	375

(2) Package Type: SC59



XX : Identification code
Y: Year 0~9
W: Week: A~Z: 1~26 week;
a~z: 27~52 week; z represents
52 and 53 week
X: A~Z: Green

Part Number	Package	Identification Code
AH375	SC59	P3

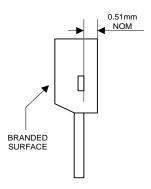
a~z : Lead Free



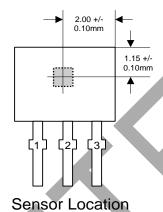
Package Outline Dimensions (All Dimensions in mm)

Please see http://www.diodes.com/package-outlines.html for the latest version.


(1) Package Type: SIP-3 (Bulk Pack)



Active Area Depth



Package Dimensions



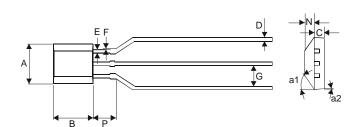
SIP-3								
(1	Bulk Pac	k)						
Dim	Min	Max						
Α	3.9	4.3						
a1	5° -	Тур						
a2	5° -	Тур						
a3	45°	Тур						
a4	3° -	Тур						
В	2.8	3.2						
С	1.40	1.60						
D	0.33	0.432						
E	0.40	0.508						
F	0	0.2						
G	1.24	1.30						
Н	2.51	2.57						
J	0.35	0.43						
L	14.0	15.0						
N	0.63	0.84						
Р	1.55	-						
All Din								



Package Outline Dimensions (Continued)

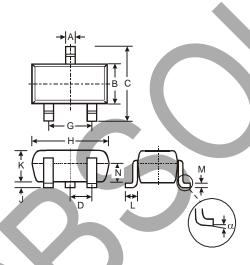
Please see http://www.diodes.com/package-outlines.html for the latest version.

(2) Package Type: SIP-3 (Ammo Pack)

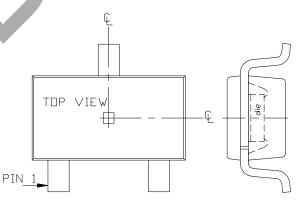


	SIP-3							
(/	(Ammo Pack)							
Dim	Min Max							
Α	3.9	4.3						
a1	45°	Тур						
a2	3° .	Тур						
В	2.8	3.2						
С	1.40	1.60						
D	0.35	0.41						
Е	0.43	0.48						
F	0	0.2						
G	2.4	2.9						
N	0.63 0.84							
Р	1.55							
All Di	mension	s in mm						

(3) Package Type: SC59 (Commonly Known as SOT23 in Asia)



SC59			
Dim	Min	Max	Тур
A	0.35	0.50	0.38
В	1.50	1.70	1.60
U	2.70	3.00	2.80
D	-	-	0.95
G	-	-	1.90
Н	2.90	3.10	3.00
7	0.013	0.10	0.05
K	1.00	1.30	1.10
٦	0.35	0.55	0.40
M	0.10	0.20	0.15
N	0.70	0.80	0.75
α	0°	8°	-
All Dimensions in mm			



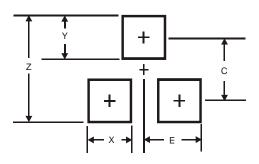
G = Package Center Line



Suggested Pad Layout

 $\label{prop:package-outlines.html} Please see \ http://www.diodes.com/package-outlines.html \ for \ the \ latest \ version.$

(1) Package Type: SC59 (Commonly Known as SOT23 in Asia)



Dimensions	Value (in mm)	
Z	3.4	
Х	0.8	
Υ	1.0	
С	2.4	
E	1 25	



IMPORTANT NOTICE

- 1. DIODES INCORPORATED (Diodes) AND ITS SUBSIDIARIES MAKE NO WARRANTY OF ANY KIND, EXPRESS OR IMPLIED, WITH REGARDS TO ANY INFORMATION CONTAINED IN THIS DOCUMENT, INCLUDING, BUT NOT LIMITED TO, THE IMPLIED WARRANTIES OF MERCHANTABILITY, FITNESS FOR A PARTICULAR PURPOSE OR NON-INFRINGEMENT OF THIRD PARTY INTELLECTUAL PROPERTY RIGHTS (AND THEIR EQUIVALENTS UNDER THE LAWS OF ANY JURISDICTION).
- 2. The Information contained herein is for informational purpose only and is provided only to illustrate the operation of Diodes' products described herein and application examples. Diodes does not assume any liability arising out of the application or use of this document or any product described herein. This document is intended for skilled and technically trained engineering customers and users who design with Diodes' products. Diodes' products may be used to facilitate safety-related applications; however, in all instances customers and users are responsible for (a) selecting the appropriate Diodes products for their applications, (b) evaluating the suitability of Diodes' products for their intended applications, (c) ensuring their applications, which incorporate Diodes' products, comply the applicable legal and regulatory requirements as well as safety and functional-safety related standards, and (d) ensuring they design with appropriate safeguards (including testing, validation, quality control techniques, redundancy, malfunction prevention, and appropriate treatment for aging degradation) to minimize the risks associated with their applications.
- 3. Diodes assumes no liability for any application-related information, support, assistance or feedback that may be provided by Diodes from time to time. Any customer or user of this document or products described herein will assume all risks and liabilities associated with such use, and will hold Diodes and all companies whose products are represented herein or on Diodes' websites, harmless against all damages and liabilities.
- 4. Products described herein may be covered by one or more United States, international or foreign patents and pending patent applications. Product names and markings noted herein may also be covered by one or more United States, international or foreign trademarks and trademark applications. Diodes does not convey any license under any of its intellectual property rights or the rights of any third parties (including third parties whose products and services may be described in this document or on Diodes' website) under this document.
- 5. Diodes' products are provided subject to Diodes' Standard Terms and Conditions of Sale (https://www.diodes.com/about/company/terms-and-conditions/terms-and-conditions-of-sales/) or other applicable terms. This document does not alter or expand the applicable warranties provided by Diodes. Diodes does not warrant or accept any liability whatsoever in respect of any products purchased through unauthorized sales channel.
- 6. Diodes' products and technology may not be used for or incorporated into any products or systems whose manufacture, use or sale is prohibited under any applicable laws and regulations. Should customers or users use Diodes' products in contravention of any applicable laws or regulations, or for any unintended or unauthorized application, customers and users will (a) be solely responsible for any damages, losses or penalties arising in connection therewith or as a result thereof, and (b) indemnify and hold Diodes and its representatives and agents harmless against any and all claims, damages, expenses, and attorney fees arising out of, directly or indirectly, any claim relating to any noncompliance with the applicable laws and regulations, as well as any unintended or unauthorized application.
- 7. While efforts have been made to ensure the information contained in this document is accurate, complete and current, it may contain technical inaccuracies, omissions and typographical errors. Diodes does not warrant that information contained in this document is error-free and Diodes is under no obligation to update or otherwise correct this information. Notwithstanding the foregoing, Diodes reserves the right to make modifications, enhancements, improvements, corrections or other changes without further notice to this document and any product described herein. This document is written in English but may be translated into multiple languages for reference. Only the English version of this document is the final and determinative format released by Diodes.
- 8. Any unauthorized copying, modification, distribution, transmission, display or other use of this document (or any portion hereof) is prohibited. Diodes assumes no responsibility for any losses incurred by the customers or users or any third parties arising from any such unauthorized use.
- 9. This Notice may be periodically updated with the most recent version available at https://www.diodes.com/about/company/terms-and-conditions/important-notice

DIODES is a trademark of Diodes Incorporated in the United States and other countries.

The Diodes logo is a registered trademark of Diodes Incorporated in the United States and other countries.

© 2022 Diodes Incorporated. All Rights Reserved.

www.diodes.com