PRODUCT DATASHEET F17169_LINNEA-GC2-ZT25

LINNEA-GC2-ZT25

Asymmetric beam for wall-washing

TECHNICAL SPECIFICATIONS:

283.6 x 43.0 mm **Dimensions** Height 15.2 mm Fastening clips **ROHS** compliant ves 0



MATERIAL SPECIFICATIONS:

Type Material Colour **Finish** Component LINNEA-GC2-ZT25 Linear lens **PMMA** clear

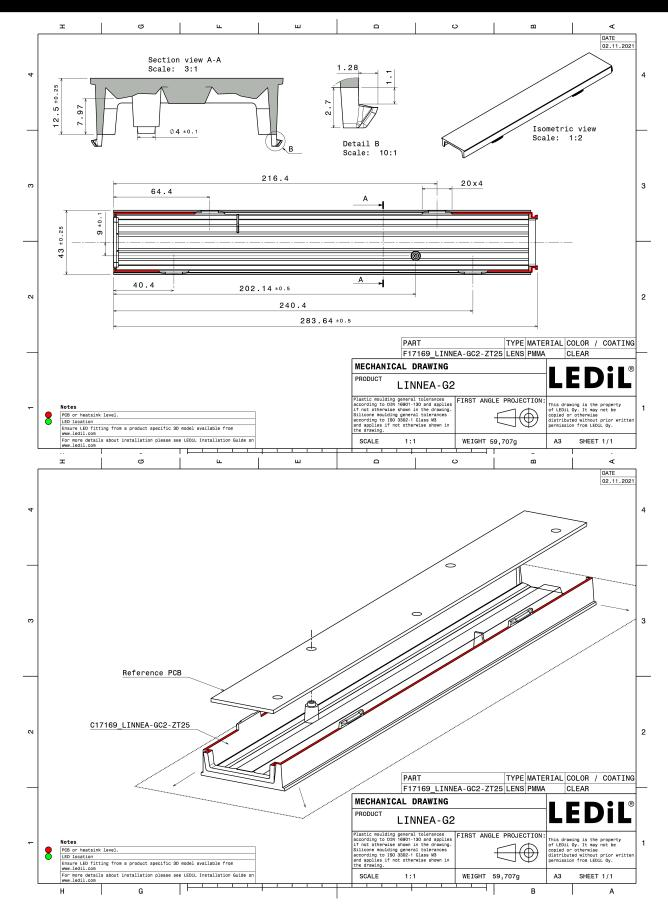
ORDERING INFORMATION:

Component Qty in box MOQ MPQ Box weight (kg)

F17169_LINNEA-GC2-ZT25 120 32 8 8.6 » Box size: 398 x 298 x 265 mm



PRODUCT F17169_LINNEA-GC2-ZT25



See also our general installation guide: www.ledil.com/installation_guide

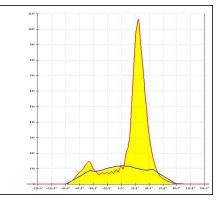


PHOTOMETRIC DATA (MEASURED):



LED LLE 24x280mm 1250lm HV HO ADV1

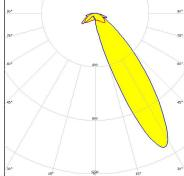
FWHM / FWTM Asymmetric
Efficiency 86 %
Peak intensity 1.1 cd/lm
LEDs/each optic 1
Light colour White
Required components:





CREE . LED

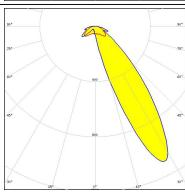
LED J Series 2835 FWHM / FWTM Asymmetric Efficiency 88 % Peak intensity 1.1 cd/lm LEDs/each optic Light colour White



CREE - LED

Required components:

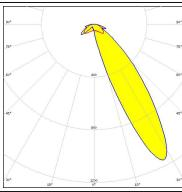
LED J Series 3030 FWHM / FWTM Asymmetric Efficiency 88 % Peak intensity 1.1 cd/lm LEDs/each optic 1 White Light colour Required components:



LUMILEDS

LED LUXEON 2835 Line FWHM / FWTM Asymmetric Efficiency 88 % Peak intensity 1.2 cd/lm

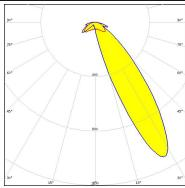
LEDs/each optic 1 Light colour White Required components:



MUMILEDS

LED LUXEON 3030 HE Plus

FWHM / FWTM Asymmetric Efficiency 88 % Peak intensity 1.1 cd/lm LEDs/each optic 1 White Light colour Required components:



Published: 14/12/2020

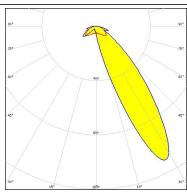




LED LUXEON 3535L HE PLUS

FWHM / FWTM Asymmetric
Efficiency 88 %
Peak intensity 1.1 cd/lm
LEDs/each optic 1
Light colour White

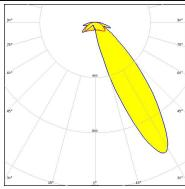
Required components:



WNICHIA

LED NF2W585AR-P8
FWHM / FWTM Asymmetric
Efficiency 89 %
Peak intensity 1.1 cd/lm
LEDs/each optic 1
Light colour White

Required components:



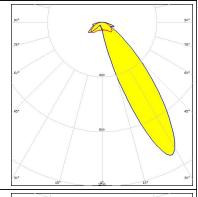
WNICHIA

LED NF2W757G-MT (Tunable White)

FWHM / FWTM Asymmetric
Efficiency 89 %
Peak intensity 1.1 cd/lm
LEDs/each optic 1

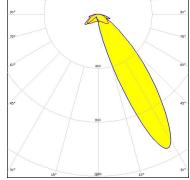
Light colour Tunable White

Required components:



WNICHIA

LED NFSW757H
FWHM / FWTM Asymmetric
Efficiency 88 %
Peak intensity 1.1 cd/lm
LEDs/each optic 1
Light colour White
Required components:

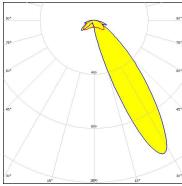


Published: 14/12/2020



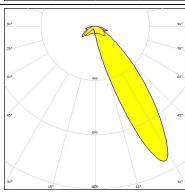


LED NFSx757G FWHM / FWTM Asymmetric Efficiency 88 % Peak intensity 1.1 cd/lm LEDs/each optic Light colour White Required components:



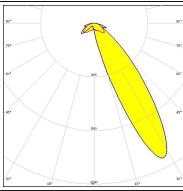
OSRAM

LED **Duris E 2835** FWHM / FWTM Asymmetric Efficiency 88 % Peak intensity 1.1 cd/lm LEDs/each optic 1 White Light colour Required components:



OSRAM Opto Semiconductor

LED Duris S5 (2 chip) FWHM / FWTM Asymmetric Efficiency 88 % Peak intensity 1.1 cd/lm LEDs/each optic 1 Light colour White Required components:



OSRAM

LED

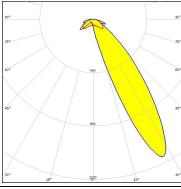
OSCONIQ C 2424 FWHM / FWTM Asymmetric 89 % Efficiency Peak intensity 1.2 cd/lm LEDs/each optic 1 White Light colour Required components:



OSRAM

LED SYNIOS S2222 FWHM / FWTM Asymmetric Efficiency 88 % Peak intensity 1.2 cd/lm LEDs/each optic Light colour White

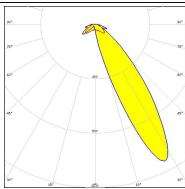
Required components:



SAMSUNG

LED LM28xB Series FWHM / FWTM Asymmetric Efficiency 85 % Peak intensity 1.1 cd/lm LEDs/each optic 1 White Light colour

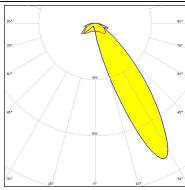
Required components:



SAMSUNG

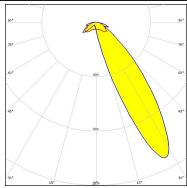
LED LM301D FWHM / FWTM Asymmetric Efficiency 88 % Peak intensity 1.1 cd/lm LEDs/each optic 1 Light colour White

Required components:



SAMSUNG

LM301Z Plus FWHM / FWTM Asymmetric Efficiency 88 % Peak intensity 1.1 cd/lm LEDs/each optic 1 White Light colour Required components:



Published: 14/12/2020

PRODUCT DATASHEET F17169_LINNEA-GC2-ZT25

GENERAL INFORMATION:

NOTE: The typical beam angle will be changed by different color, chip size and chip position tolerance. The typical total beam angle is the full angle measured where the luminous intensity is half of the peak value.

MATERIALS:

As part of our continuous research and improvement processes, and to ensure the best possible quality and availability of our products, LEDiL reserves the right to change material grades without notice.

PRODUCT DATA USER AGREEMENT AND DISCLAIMER:

The measured data in the provided downloadable LEDiL Product Datasheets and Mechanical 2D-Drawings is rounded and provided as reference for planning. LEDiL Oy's optical specifications have been verified by conducting performance testing of the products in accordance with the company's quality system. The reported data are averaged results of multiple measurements with typical variation. LEDiL Oy reserves the right to without prior notification make changes and improvements to its products.

LEDiL Oy assumes neither warranty, nor guarantee nor any other liability of any kind for the contents and correctness of the provided data. The provided data has been generated with highest diligence but the provided data may in reality not represent the complete possible variation range of all intrinsic parameters. Therefore, in certain cases a deviation from the provided data could occur.

LEDiL Oy reserves the right to undertake technical changes of its products without further notification which could lead to changes in the provided data. LEDiL Oy assumes no liability of any kind for the possible deviation from any provided data or any other damage resulting from the usage of the provided data.

The user agrees to this disclaimer and user agreement with the download or usage of the provided files.

LEDIL Oy

Joensuunkatu 13 FI-24240 SALO Finland

LEDiL Inc.

228 West Page Street Suite D Sycamore IL 60178 USA

Ledil Optics Technology (Shenzhen) Co., Ltd.

405, Block B Casic Motor Building Shenzhen 518057 P.R.CHINA

Local sales and technical support

www.ledil.com/ where_to_buy

Shipping locations

Salo, Finland Hong Kong, China

Distribution Partners

8/8

www.ledil.com/ where_to_buy