
Quarton inc.

TTL Modulation Red Dot Laser Module

VLM-635-31 Series



FEATURES:

- TTL Modulation Red Dot Laser Module.
- CW to 10K HZ stable power output for demanding power and speed are of important.
- This module has integrated optic, laser diode, and APC with TTL control driver circuit.
- APC Driver Circuit enables the Laser output power safe and constant.
- Dimensions: Ø8 x 27 mm (Ø0.314" x 1.06")
- Wavelength: 630~645nm
- Laser power output: LPA Class IIIa less than 4mW.

LPT - Class II - less than 1mW.

- Beam Divergence (Half Angle): < 0.4 mRad
- 3~6 VDC operation.
- Connection type : Lead wire

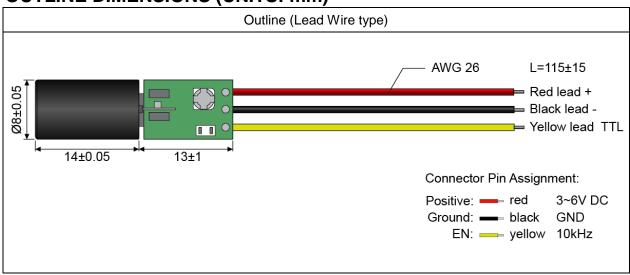
APPLICATIONS:

- Free space low frequency optical communication.
- Laser base measurement.
- 2D, 3D position, sampling.
- Medical application.
- Optical lighting.
- Counting.
- Scanning.
- I2C and Can Bus application.
- Medical science.

Quarton inc.

VLM-635-31 Series

OUTLINE DIMENSIONS (UNITS: mm)



SPECIFICATIONS

SPECIFICATIONS		VLM-635-31		
		LPT	LPA	
1	Dimensions	Ø8 x 27 mm (Ø0.314" x 1.06")		
2	Weight	2.4g		
3	Operating voltage (Vop)	3~6 VDC		
4	Operating current (lop)	Less than 40mA	Less than 60mA	
5	Laser power output	Less than 1mW	Less than 4mW	
6	Laser class	Class II	Class IIIa	
7	Wavelength at peak emission (λp)	630~645nm		
8	Collimating lens	Aspherical Glass lens		
9	Output aperture	5mm		
10	Beam shape	Ellipse		
11	Spot size at 10M	5±1mm		
12	Divergence(Half angle)	Less than 0.4mRad		
13	Beam alignment	Less than 3°		
14	Operating temp. range*	-20°C ~ +60°C		
15	Storage temp. range	-40°C ~ +85°C		
16	Housing material	Aluminum		
17	Potential of housing	Insulated		
18	Mod. Frequency range	0-10kHz		
19	Operation mode**	TTL(High on)***		
20	EN input current	1 to 20mA		

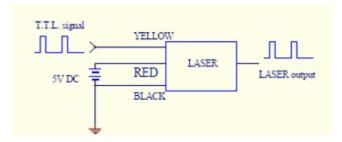
Quarton inc.

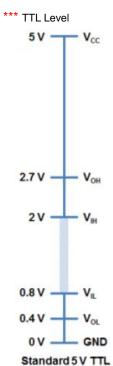
VLM-635-31 Series

21	Electrostatic discharge (ESD)	30KV	
22	Moisture sensitivity level (MSL)	Level 1 - acc to JEDEC J-STD-020E.	
23	Wire type	1007-26AWG	
24	Cable length	115±15mm	
25	Mean time to failure(MTTF) 25°C	10000hrs	
26	Application	Modulation	
27	Suggestion work distance	1~10 meters / 3~40 feet	

^{*} Operation temperature: it means within this temperature range, the laser spot/line will not be affected to change the spot size/line width. It can still work over this range, but the laser spot size or laser line width will be larger.

^{**} TTL Operation Function Diagram







VLM-635-31 Series

ORDER CODE

Order Code	Wavelength	Laser Power Output	Laser Class	Connection Type
VLM-635-31 LPA	635 nm	Less than 4mW	Class IIIa	Lead Wire
VLM-635-31 LPT	635 nm	Less than 1mW	Class II	Lead Wire

SAFETY LABEL



