

## **Features**

- Halogen Free. "Green" Device (Note 1)
- AEC-Q101 Qualified
- High Conductance
- Fast Switching Speed
- Moisture Sensitivity Level 1
- Epoxy Meets UL 94 V-0 Flammability Rating
- Lead Free Finish/RoHS Compliant ("P" Suffix Designates RoHS Compliant. See Ordering Information)

### **Maximum Ratings**

- Operating Junction Temperature Range: -65°C to +150°C
- Storage Temperature Range: -55°C to +150°C
- Thermal Resistance:357°C/W Junction to Ambient

MCC Part Number	Device Marking	Reverse Voltage V <sub>R</sub>	RMS Reverse Voltage V <sub>R(RMS)</sub>			
BAV23AHE3	KT7	200V	141V			
BAV23CHE3	KT6	200V	141V			
BAV23SHE3	KL31	200V	141V			
Forward DC Current	I <sub>FM</sub>	225mA	T <sub>A</sub> =25°C			
Non-Repetitive Peak Forward Surge Current	I <sub>FSM</sub>	9.0A 3.0A	@ t = 1.0µs @ t = 100µs			
Repetitive Peak Forward Surge Current	I <sub>FRM</sub>	320mA				
Power Dissipation	P <sub>D</sub>	350mW				

#### Electrical Characteristics @ 25°C Unless Otherwise Specified

			-
Reverse Breakdown Voltage	$V_{BR}$	250V	I <sub>R</sub> =100μΑ
Maximum Forward Voltage	V <sub>F</sub>	1.00V 1.25V	I <sub>FM</sub> =100.0mA I <sub>FM</sub> =200.0mA
Maximum leakage current	I <sub>R</sub>	100nA	V <sub>R</sub> =250V
Typical Junction Capacitance	CJ	5.0pF	V <sub>R</sub> =0.0V,f=1.0MHz
Maximum Reverse Recovery Time	t <sub>rr</sub>	50.0ns	I <sub>F</sub> =30mA, I <sub>R</sub> =30mA I <sub>rr</sub> =0.1*I <sub>R</sub> , R <sub>L</sub> =100Ω

Note: 1. Halogen free "Green" products are defined as those which contain <900ppm bromine, <900ppm chlorine (<1500ppm total Br + Cl) and <1000ppm antimony compounds.

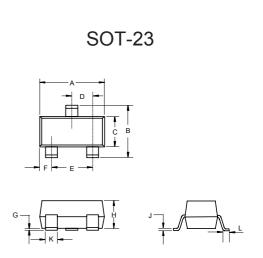
#### Internal Structure





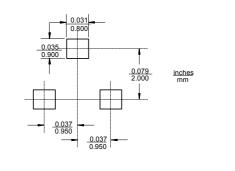


# 350mW Small Signal Diode



	DIMENSIONS						
DIM	INCHES		MM		NOTE		
	MIN	MAX	MIN	MAX	NOTE		
Α	0.110	0.120	2.80	3.04			
В	0.083	0.104	2.10	2.64			
С	0.047	0.055	1.20	1.40			
D	0.034	0.041	0.85	1.05			
E	0.067	0.083	1.70	2.10			
F	0.018	0.024	0.45	0.60			
G	0.0004	0.006	0.01	0.15			
Н	0.035	0.043	0.90	1.10			
J	0.003	0.007	0.08	0.18			
K	0.014	0.020	0.35	0.51			
L	0.007	0.020	0.20	0.50			

#### Suggested Solder Pad Layout





# **Curve Characteristics**

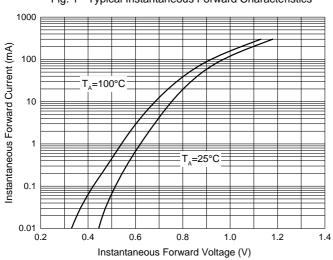
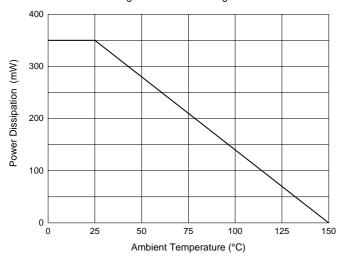
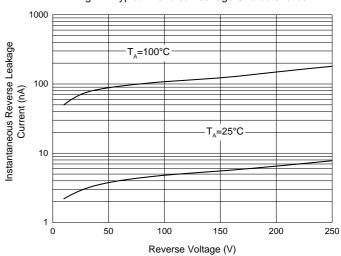


Fig. 1 - Typical Instantaneous Forward Characteristics

#### Fig. 3 - Power Derating Curve





#### Fig. 2 - Typical Reverse Leakage Characteristics



# **Ordering Information**

Device	Packing	
Part Number-TP	Tape&Reel: 3Kpcs/Reel	

#### \*\*\*IMPORTANT NOTICE\*\*\*

*Micro Commercial Components Corp.* reserves the right to make changes without further notice to any product herein to make corrections, modifications, enhancements, improvements, or other changes. *Micro Commercial Components Corp*. does not assume any liability arising out of the application or use of any product described herein; neither does it convey any license under its patent rights, nor the rights of others. The user of products in such applications shall assume all risks of such use and will agree to hold *Micro Commercial Components Corp*. and all the companies whose products are represented on our website, harmless against all damages. *Micro Commercial Components Corp*. products are sold subject to the general terms and conditions of commercial sale, as published at

https://www.mccsemi.com/Home/TermsAndConditions.

#### \*\*\*LIFE SUPPORT\*\*\*

MCC's products are not authorized for use as critical components in life support devices or systems without the express written approval of Micro Commercial Components Corporation.

#### \*\*\*CUSTOMER AWARENESS\*\*\*

Counterfeiting of semiconductor parts is a growing problem in the industry. Micro Commercial Components (MCC) is taking strong measures to protect ourselves and our customers from the proliferation of counterfeit parts. MCC strongly encourages customers to purchase MCC parts either directly from MCC or from Authorized MCC Distributors who are listed by country on our web page cited below. Products customers buy either from MCC directly or from Authorized MCC Distributors are genuine parts, have full traceability, meet MCC's quality standards for handling and storage. **MCC will not provide any warranty coverage or other assistance for parts bought from Unauthorized Sources**. MCC is committed to combat this global problem and encourage our customers to do their part in stopping this practice by buying direct or from authorized distributors.