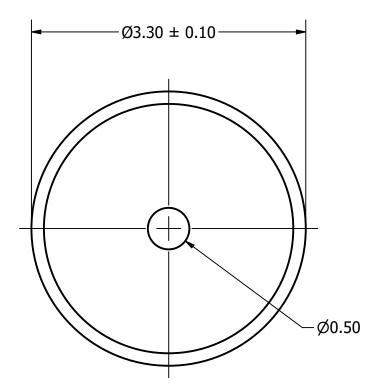


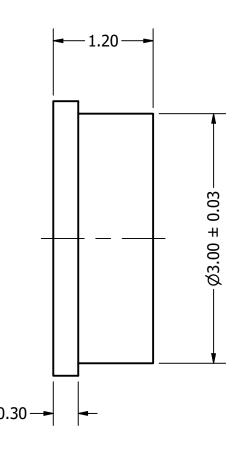
		Ţ	
Part Number:		DRAWN	7/25/2010
NANAOO	4402 1	CJ	7/25/2018
14114103	4402-1	CHECKED	8/16/2018
		C.H.	0/10/2010
Description:	IC Mierophone	402-1 CHECKED 8/16/2018 C.H. APPROVED 8/16/2018	
Analog MEN	15 Microphone	C.E.	0/10/2016

This document contains data proprietary to DB Unlimited. Any use or reproduction, in any form, without prior written permission of DB Unlimited is prohibited. All terms and conditions can be found at www.dbunlimitedco.com

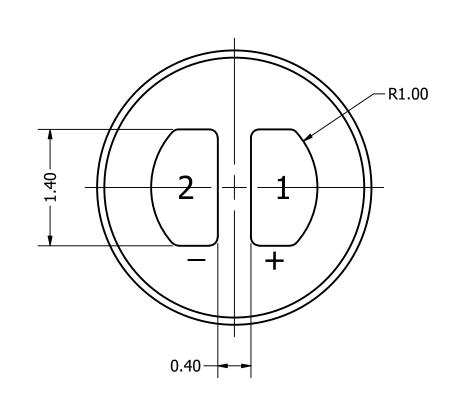
Top View



Side View



Bottom View



Pin 1	Pin 2
VDD	GND

Items	Specifications	Conditions				
Directivity	Omnidirectional					
Sensitivity	44 ± 3	dB				
Frequency Range	100 ~ 10,000	Hz	REVISION HISTORY			
Rated Voltage	2	V	REV	DESCRIPTION	DATE	APPROVED
Voltage Range	1.6 ~ 3.6	V		Released from Engineering	8/16/2018	C.E.
Output Impedance	300	Ω	1	Updated Power Supply Rejection	9/9/2018	C.E.
Max. Rated Current	0.1	mA	2	Updated mount type and connection method	9/14/2018	C.E.
Power Supply Rejection	-40	dB	NOTES			
Storage Temperature	-40 ~ +105	°C	1) All dimensions are in mm unless otherwise noted			
Operating Temperature	-40 ~ +105	°C	2) All tolerances are ± 0.1 mm unless otherwise noted			
Signal to Noise Ratio	58	dB	3) All parts meet RoHS			
Mount Type	Flush Mount		4) Subject to change or redrawn without notice			
Connection Method	Solder Pads					