### Quality Products. Service Excellence.

### **Audio Broadcast Quality 800A Series**





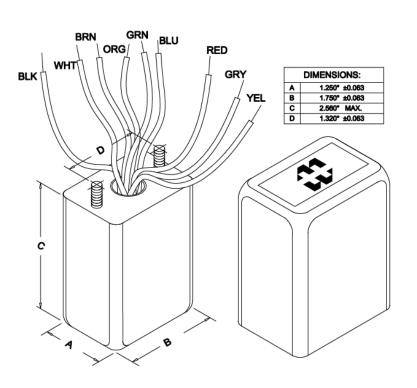


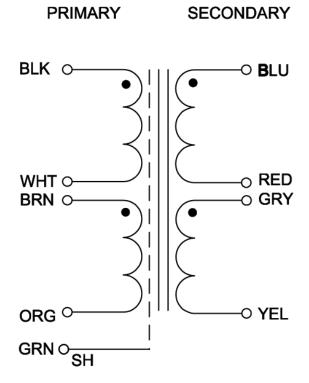


#### **Features**

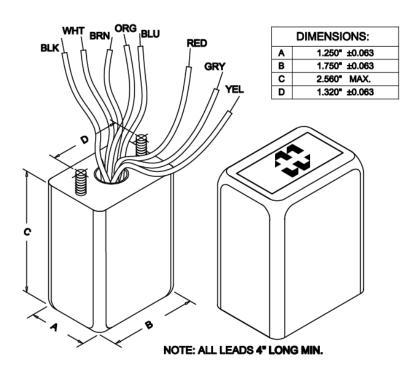
- Deep-drawn steel case with tin plated finish, with two convenient 6-32 mounting studs with hardware.
- Includes wire leads (minimum length of 4").
- Frequency response +/- 0.5 db max. from 50 Hz. to 15 Khz.
- Insertion loss of apx. 1 db.
- Maximum power level +15 dbm. (except 841A, 842A & 844A which are +20 dbm) with specified characteristics, or higher levels with reduced low frequency performance.
- Electrostatic shield between pri. & sec.
- · Humbucking construction
- Balanced split windings on pri. & sec. for circuit versatility. Primary may be used as a secondary and vice versa for impedance matching.
- Overall dimensions 1.75" (44.5 mm) wide x 1.25" (31.8 mm) deep x 2.56" (65 mm) high max.
- Shipping weight 0.5 lb. (0.2 kg)

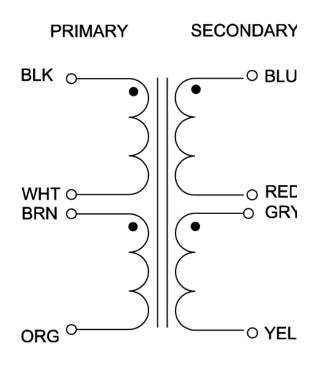
## 801A - 813A





# 832A - 844A





	And Addition of the Country (OUCA SCI 163) Training in the Training in the Country in the Countr			
Part No.	Application	Nominal Impedance (Ohms)		Max. Primary D.C. Unbalanced Current
		01A	Isolating, Matching	*50/200
02A	Isolating, Matching	*50/200 (60/240)	125/500 (150/600)	0.8
04A	Isolating, Matching, Hybrid	*125/500 (150/600)	125/500 (150/600)	0.5
06A	Dynamic MIC or Voice Coil to Grid	*7.5/30	10K/40K	1.6
07A	Dynamic MIC or Voice Coil to Base	*7.5/30	600/2400	1.6
A80	MIC or Mixer to Single or P.P. Grid	*50/200	10000/40000	0.6
09A	MIC to Mixer to Base	*50/200	600/2400	0.6
12A	Line or 150 ohm MIC to 1 or 2 Grids	*125/500 (150/600)	10K/40K (12K/48K)	0.4
13A	Line or 150 ohm MIC to Base	*125/500 (150/600)	600/2400 (720/2880)	0.4
32A	Interstage (ratio 1:2)	5K/20K	20K/80K	0
34A	Interstage (ratio 1:4)	5K/20K	10K/40K	0
35A	Interstage (ratio 1:1)	10K/40K	10K/40K	0
41A	** P.P. Plates to Line	5K/20K	50/200	0
42A	** P.P. Plates to Line	5K/20K (6K/24K)	125/500 (150/600)	0
44A	** P.P. Plates to Line	10K/40K (12K/48K)	125/500 (150/600)	0

<sup>\*</sup> Electrostatic shield between primary & secondary \*\* Single plate requires parallel feed. When operating at impedances below nominal, power capability is lower and the frequency spectrum is shifted downward, conversely, at higher impedances power capability and frequency spectrum will be shifted upward.

Data subject to change without notice

© 2023. Hammond Manufacturing Ltd. All rights reserved.